

Executive Summary

ES-05 Executive Summary - 24 CFR 91.200(c), 91.220(b)

1. Introduction

This Consolidated Plan provides a basis and strategy for the use of federal funds granted to the City of Moore, Oklahoma by the U.S. Department of Housing and Urban Development (HUD) under the Community Development Block Grant (CDBG) The Consolidated Plan serves as a planning document meeting the federal government statutory requirements in 24 CFR 91.200-91.230, with revisions for preparing a Consolidated Plan and guiding the use of funding. This Consolidated Plan covers the period beginning October 1, 2020 through September 30, 2025, including five program years. The U.S. Department of Housing and Urban Development (HUD) defines the City of Moore, Oklahoma as an entitlement community due to its population and demographics. As an entitlement community, the City of Moore, Oklahoma receives an annual allocation of Community Development Block Grant (CDBG) program funding. Programs and activities described in this plan are intended to primarily benefit low and moderate-income residents of the City of Moore, Oklahoma neighborhoods with high concentrations of low-income and moderate-income residents, and the city as a whole.

The major sections of the Consolidated Plan include a Housing Market Analysis, Housing and Homeless Needs Assessment, 5-year Strategic Plan, a 1-year Action Plan for the 2020-2021 program year, and Consultation and Citizen Participation, with accompanying documentation relating to public comment. The Strategic Plan addresses specific needs that were identified in the data analysis, with specific goals and program targets for each category designated for funding. The Action Plan is a subset of the Strategic Plan, addressing funding options for the next fiscal year. The Consolidated Plan can be used by organizations in the community as a guide for identifying activities through which they can help the jurisdiction reach their housing and community development goals. The Consolidated Plan also serves as the baseline for measuring program effectiveness, as reported in the Consolidated Annual Performance and Evaluation Report (CAPER) required by HUD for each fiscal year's funding allocation.

Incorporated into the Consolidated Plan are an analyses of the local housing market and a review of housing and homeless needs in Moore, Oklahoma as a means of defining the current environment in which federal funding is being used. The Consolidated Plan provides a strategic plan for meeting priority needs that were identified through the community participation process. The analytical parts of the document draw from the 2011-2015 American Community Surveys and 2012-2016 CHAS data provided by HUD. Other data sources include the 2010 U.S. Census and other information gathered locally, including the Cleveland County Continuum of Care.

2. Summary of the objectives and outcomes identified in the Plan Needs Assessment Overview

The City of Moore undertook a significant public input and planning process during the year leading up to the submission of the plan. Public input was obtained through focus groups, formal and informal meetings, surveys, consultations, and public hearings. This Consolidated Plan contains a range of goals, objectives, and outcomes formulated to address needs identified for, affordable housing, barriers to affordable housing, non-housing community development, institutional structure, and coordination. The overall goals include:

- Continue to collaborate with public service providers to supply a continuum of services.
- Improve the condition of housing for low-income homeowners.
- Increase the viability of potential homeownership opportunities.
- Support improvement of infrastructure and public facilities in CDBG targeted areas in Moore.
- Address community needs through community-based public service programs.

These goals are supported by a collection of associated objectives and performance goals. The objectives seek to work toward meeting the goals stated, addressing the need for more affordable housing, housing rehabilitation, public facilities and infrastructure improvements, and social services. Specifics can be found in the Strategic Plan and Annual Action Plan. All objectives and outcomes identified in the plan will meet a national objective identified by HUD through providing decent affordable housing, creating suitable living environments and improving economic opportunity.

Relative to activities and allocated funds, the following is a summary of stated objectives and outcomes.

- 1. Providing decent housing. Activities that fall within this goal include assisting those at risk of homelessness; retaining affordable housing stock; increasing availability of permanent housing that is affordable to low-income Americans without discrimination on the basis of race, color, religion, sex, national origin, familial status or handicap; and increasing the supply of supportive housing, which includes structural features and services to enable persons with special needs to live with dignity.
- 2. Establishing and maintaining a suitable living environment. The concept of a suitable living environment includes improving safety and livability of neighborhoods; increasing access to quality facilities and services; reducing isolation of income groups within an area through availability of housing opportunities and revitalization of deteriorating neighborhoods; restoring and preserving properties of special value for historic, architectural or aesthetic reason(s), and conserving energy resources.
- 3. Providing expanded economic opportunities. Activities funded under this goal can include creating jobs accessible to low-income persons; making mortgage financing available at reasonable rates for low-income persons; providing access to credit for development activities that promote long-term economic and social viability of the community; and empowering low-income persons to achieve self-sufficiency to reduce generational poverty in federally assisted and public housing.

4. Planning and Administration. The City of Moore will continue to plan comprehensively for community change with accommodation given to the importance of maintaining and enhancing the quality and stability of existing neighborhoods. Moore, Oklahoma will provide administrative capacity for effective and efficient implementation of plans and programs including, as appropriate, supportive service and capacity.

3. Evaluation of past performance

The City of Moore became an Entitlement City in 2010. Between the years 2015 and 2020, the City received \$1,575,435.00 in CDBG funds. With the funds, the City was able to complete water line replacement in the Crestmoore, Regency, and Armstrong Neighborhoods, sewer line replacement in the Crestmoore Neighborhood, and street replacement in the Armstrong Neighborhood. The City also funded public service agencies such as Aging Services, Moore Youth and Family, Bethesda, Central Oklahoma Community Action Agency, and Metropolitan Fair Housing Council. The City of Moore is looking forward to completing many more infrastructure projects that benefit families of low to moderate income as well as the public service agencies that provided services throughout the City of Moore.

In 2014, The City received CDBG-Disaster Recovery (CDBG-DR) funds in the amount of \$52,200,000 in response to the May 20, 2013 tornado. With these funds, the City has completed numerous infrastructure projects such as street and water line replacement, public facility improvements, provided a housing rehabilitation program and a down payment assistance program, and updated the City's comprehensive plan. The City lost a substantial amount of affordable housing in the tornado. In response, the City is partially funding an affordable housing development in the CDBG-DR funds. The development is currently under construction and is scheduled to be opened by the end of 2020.

4. Summary of citizen participation process and consultation process

The City of Moore, Oklahoma abides by the Citizen Participation Plan most recently amended in May of 2020. This plan is approved by the CDBG Advisory Committee and Moore City Council. Citizen participation is the heart of the consolidated planning process, involving citizens in decisions that directly affect their lives. The purpose of the Citizen Participation Plan is to encourage and ensure full and proper citizen participation at all stages of the Consolidated Plan process. The Citizen Participation Plan formally designates structures, procedures, roles and policies to be followed by program participants. A secondary purpose of this Plan is to implement federal regulations regarding citizen participation for the consolidated planning process described by Title 24 CFR 91.105 of the Housing and Community Development Act of 1974, as amended. Nothing in this Plan shall restrict the responsibility and authority of the City of Moore from developing and executing its Consolidated Plan.

In addition to public hearings as a means of receiving comment from the public in front of the Mayor and City Council, City staff held meetings to provide citizens with information concerning the availability of Community Development Block Grant funds and to incorporate their comments into the planning

process. These included both formal and informal meetings with neighborhoods and focus groups held both during the day and evening hours. Additional interviews were conducted with representatives of non-profit organizations. A community needs survey was published on the City's website for the entire community to further explore community needs and concerns.

5. Summary of public comments

The City utilized public meetings, as well as a survey, to involve citizens in the process. Community-based and other interested groups and organizations were also invited to participate in the meetings and survey. In all, input was received from 343 individuals and 17 public service organizations, as well as the seven member CDBG Citizen's Advisory Committee, prior to the development of the Plan.

6. Summary of comments or views not accepted and the reasons for not accepting them

None.

7. Summary

The City of Moore received positive responses from surrounding public agencies. Multiple agencies provided information regarding the needs they see from Moore residents and what level of demand their services were for residents of Moore. Also, citizens responded well to our Community Needs survey. With 343 responses, the City has received great feedback for what residents would like to see in their community. The City of Moore will be working on meeting each of these priorities in the following years.

In the last year, the City has taken further steps in reaching non-English speaking communities. Publications are now published in El Latino, along with The Oklahoman. El Latino is a free publication distributed in the local Hispanic supermarket. The City of Moore continues to search for ways to communicate and gather information from all its residents.

The Process

PR-05 Lead & Responsible Agencies 24 CFR 91.200(b)

1. Describe agency/entity responsible for preparing the Consolidated Plan and those responsible for administration of each grant program and funding source

The following are the agencies/entities responsible for preparing the Consolidated Plan and those responsible for administration of each grant program and funding source.

Agency Role	Name	Department/Agency
Lead Agency	MOORE	
CDBG Administrator	MOORE	Kahley Gilbert
HOPWA Administrator		
HOME Administrator		
HOPWA-C Administrator		

Table 1 – Responsible Agencies

Narrative

The lead agency for the City of Moore's Consolidated Plan is the Capital Planning and Resiliency Department. The City of Moore contracted with RKG and Associates who lead the City through the writing of the Analysis of Impediments to Fair Housing Choice. The citizen advisory board performed other key roles in the planning process.

Consolidated Plan Public Contact Information

Kahley Gilbert, Project-Grants Manger

405-793-4571

kgilbert@cityofmoore.com

PR-10 Consultation – 91.100, 91.110, 91.200(b), 91.300(b), 91.215(I) and 91.315(I)

1. Introduction

The City of Moore's Capital Planning and Resiliency Department is the lead agency responsible for development and administration of the CDBG program. A CDBG Advisory Committee, composed of city council members and residents of Moore, provides consultation and reviews each consolidated plan as well as each year's action plan. This committee makes a final recommendation to City Council for approval. The City Council serves as the determining body in matters related to the consolidated plan.

The CDBG Program is administered through the Department of Capital Planning and Resiliency under the direction of the Grants Manager with oversight from the City Manager and City Council. An accountant, compliance specialist, and administrative assistant all assist in administering, implementing, and monitoring CDBG funds, preparing the consolidated and action plans, recordkeeping, and compliance with all federal and state regulations.

Provide a concise summary of the jurisdiction's activities to enhance coordination between public and assisted housing providers and private and governmental health, mental health and service agencies (91.215(I)).

The City of Moore scheduled a Community Needs meeting and invited 36 public service agencies. The City asked for a representative to speak on behalf of their organization and share its mission and programs available to Moore residents. However, because of meeting restrictions due to the coronavirus, this meeting was cancelled. In order to gather information from the surrounding public service agencies, the City reached out to each agency by email and phone to collect information on priority needs for Moore residents.

Describe coordination with the Continuum of Care and efforts to address the needs of homeless persons (particularly chronically homeless individuals and families, families with children, veterans, and unaccompanied youth) and persons at risk of homelessness

The City of Moore, the City of Norman, and the surrounding Cleveland County areas comprise the Cleveland County Continuum of Care (CoC) designated as OK-504. The CoC Steering Committee encompasses 130 members with an elected Executive Committee having 24 members. The City of Moore has a representative on the Executive Committee. The Executive Committee meets on a monthly basis with the entire Steering Committee meeting quarterly. The City of Moore's Police Department has two dedicated community officers assist the CoC with homeless persons in Moore. The officers report information to the CoC and help provide any resources/information to homeless individuals. The community officers are currently partnering with a local church to provide transportation to services for the homeless.

Describe consultation with the Continuum(s) of Care that serves the jurisdiction's area in determining how to allocate ESG funds, develop performance standards and evaluate outcomes, and develop funding, policies and procedures for the administration of HMIS

The City of Moore is part of the Cleveland County Continuum of Care. It determines how to allocate the state's ESG funds, develops performance standards and evaluate outcomes, and develops funding, policies and procedures for the administration of HMIS. An employee of the Capital Planning & Resiliency Department attends the monthly meetings as a member of the CoC's Executive Committee. The City encourages organizations that benefit homeless people to join forces with the Continuum to provide services to their clients.

 Describe Agencies, groups, organizations and others who participated in the process and describe the jurisdictions consultations with housing, social service agencies and other entities

Table 2 – Agencies, groups, organizations who participated

1	Agency/Group/Organization	AGING SERVICES INC
	Agency/Group/Organization Type	Services-Elderly Persons Services-Persons with Disabilities
	What section of the Plan was addressed by Consultation?	Non-Homeless Special Needs
	How was the Agency/Group/Organization consulted and what are the anticipated outcomes of the consultation or areas for improved coordination?	Because of the coronavirus pandemic, many public service agencies have seen a substantial increase of need for their services. Because the congregate meal sites have been closed, Aging Services has seen a huge increase in the need of home delivered meals. Most of the seniors receiving home delivered meals are in quarantine alone so having a volunteer deliver a meal once a day serves a great purpose in more ways than just meal delivery. The volunteer provides a wellness check and gives that quarantined senior a moment of human interaction. Services for seniors has always been a priority and will continue to be for the City of Moore.
2	Agency/Group/Organization	CENTRAL OKLAHOMA COMMUNITY ACTION AGENCY
	Agency/Group/Organization Type	Services - Housing Services-Children Services-Elderly Persons

	What section of the Plan was addressed by Consultation?	Anti-poverty Strategy
	How was the Agency/Group/Organization consulted and what are the anticipated outcomes of the consultation or areas for improved coordination?	Central Oklahoma Community Action Agency is a non-profit agency that covers six counties including Cleveland County. The Community Action Agency provides numerous programs for low income individuals and families such as prescription assistance, emergency assistance, eyeglass referrals, dental services, case management, transportation, and housing. The agency's purpose is to help low income families and assist with finding resources in the community to help them in a crisis situation and to assist them in becoming self-sufficient. This agency provides numerous services that would benefit the Moore community. Currently they have an office located in Norman, however, the City is currently working with this agency to find a location in Moore.
3	Agency/Group/Organization	Cleveland County Health Department
	Agency/Group/Organization Type	Services-Children Services-Persons with Disabilities Services-Health Services-Education Health Agency
	What section of the Plan was addressed by Consultation?	Non-Homeless Special Needs

	How was the Agency/Group/Organization consulted and what are the anticipated outcomes of the consultation or areas for improved coordination?	The Cleveland County Health Department has a location in Moore and provides several services to residents such as a supplemental nutrition program, family planning, child guidance, early intervention program for children, in-home support services for first time moms, doula program, immunizations, sexually transmitted disease testing and treatment, health education, emergency preparedness, pregnancy tests and counseling, and Medicaid enrollment. The Health Department is vital to the health and wellness of Moore residents. Transportation has been identified as a barrier to residents receiving services. The City anticipates helping to find solutions to the barriers identified for residents.
4	Agency/Group/Organization	AT&T
	Agency/Group/Organization Type	Services - Broadband Internet Service Providers
	What section of the Plan was addressed by Consultation?	Market Analysis
	How was the Agency/Group/Organization consulted and what are the anticipated outcomes of the consultation or areas for improved coordination?	AT&T was consulted for private organization that provides broadband services. They provide services for most of Moore.
5	Agency/Group/Organization	Cox Communications
	Agency/Group/Organization Type	Services - Broadband Internet Service Providers
	What section of the Plan was addressed by Consultation?	Market Analysis
	How was the Agency/Group/Organization consulted and what are the anticipated outcomes of the consultation or areas for improved coordination?	Cox Communications was consulted as a private organizations that provides broadband services for Moore. They serve the entire City of Moore. Cox is providing discounted services for low income families in response to COVID-19. Distance learning requires access to internet. For low income families, Cox offers first two months for free, then \$9.95 a month thereafter through there "Connect2Compete" program.

6	Agency/Group/Organization	City of Moore			
	Agency/Group/Organization Type	Agency - Managing Flood Prone Areas Agency - Management of Public Land or Water Resources Agency - Emergency Management			
	What section of the Plan was addressed by Consultation?	Market Analysis			
	How was the Agency/Group/Organization consulted and what are the anticipated outcomes of the consultation or areas for improved coordination?	The Capital Planning and Resiliency staff consulted with the following City of Moore staff:Community Development Director for flood prone areas and public landUtility Director for water resourcesEmergency Management Director for Emergency Management			

Identify any Agency Types not consulted and provide rationale for not consulting

All service providers and agencies that provide services directly pertaining to the Consolidated Planning process have been involved in some type of consultation. Some have been consulted during other meetings and other forums. There have been no agencies left off of communication efforts or meeting invitations. The City of Moore works very hard to ensure strong and positive community collaboration.

Other local/regional/state/federal planning efforts considered when preparing the Plan

Name of Plan	Lead Organization	How do the goals of your Strategic Plan overlap with the goals of each plan?
Continuum of	City of Norman	The City of Moore has taken a bigger role within the Cleveland
Care		County Continuum of Care (CoC). Although the City of Norman is
		the primary agency for the CoC, the City of Moore has a
		representative on its Executive Committee. Over the past year,
		stronger relationships have developed between the CoC and
		Moore's community police officers. The police officers are now
		communicating information on Moore's homeless to the CoC and
		the officers are now educated on what services the CoC can
		provide to the homeless. A local church has also established a
		relationship with the CoC and the officers to provide
		transportation to services located in Norman.

Table 3 – Other local / regional / federal planning efforts

Describe cooperation and coordination with other public entities, including the State and any adjacent units of general local government, in the implementation of the Consolidated Plan (91.215(I))

The City of Moore sent an invitation to 36 public service agencies to attend a Community Needs meeting. The City asked for a representative of each agency to briefly describe the services they provide as well as the need they see for Moore residents. However, because of meeting restrictions due to the coronavirus, this meeting was cancelled. In order to gather information from the surrounding public service agencies, the City reached out to each agency by email and phone to collect information on priority needs for Moore residents. Fourteen of the agencies responded and provided information regarding the services they provide as well as the greatest needs they see in Moore.

Narrative (optional):

There was a total of 14 public service agencies collaborated with the City as well as 343 citizen participants in the survey. The City received a tremendous amount of public input to help with the overall needs assessment for the development of the consolidated plan.

PR-15 Citizen Participation – 91.105, 91.115, 91.200(c) and 91.300(c)

1. Summary of citizen participation process/Efforts made to broaden citizen participation. Summarize citizen participation process and how it impacted goal-setting

The City utilized public meetings, as well as a survey, to involve citizens in the process. Community-based and other interested groups and organizations were also invited to participate in the meetings and survey. In all, input was received from 343 individuals and 14 public service organizations, as well as the 7 member CDBG Citizen's Advisory Committee, prior to the development of the Plan.

The City of Moore followed its Citizen Participation Plan (CPP) for involving its citizens in the preparation of the plan as well as determining the goals, objectives and outcomes. Letters were sent out to 36 public agencies inviting them to attend a community needs meeting. The first public meeting, the Community Needs Meeting, was scheduled to be held March 16, 2020, however, the meeting was cancelled due the coronavirus restrictions. The City contacted the agencies through email and phone calls to gather information regarding the services they offered and what greatest needs for Moore had been identified. The next public hearing was at a CDBG Advisory Committee Meeting on May 21, 2020. Public Services were invited once again to share their services and help the City identify the greatest needs they have seen in the community. A final public meeting with the CDBG Advisory Committee was held on June 25, 2020 and the final hearing at the City Council meeting on July 20, 2020. All notices followed the CPP.

	Citizen Participation Outreach								
Sort Order	Mode of Outreach	Target of Outreach	Summary of response/attendance	Summary of comments received	Summary of comments not accepted and reasons	URL (if applicable)			
1	Internet Outreach	Non-targeted/broad community	A community needs survey was published on the City of Moore website and Facebook. The City received 343 responses.	The two priority areas identified are (1) Improve city facilities providing public services and (2) Improve Non-Profit Facilities providing community services. The top three community development needs were (1) facilities for abused, abandoned, and neglected children, (2) mental health care facilities, and (3) youth centers. The top infrastructure priorities identified were (1) street improvements, (2) sidewalk improvements, (3) lighting improvements, and (4) stormwater and drainage improvements. The top needs for public services identified were (1) youth services, (2) mental health services, and (3) crime awareness/prevention services.					

2	Newspaper	Minorities	A notice was	None	
	Ad		published in El Latino		
		Non-English	in Spanish and The		
		Speaking - Specify	Oklahoma inviting		
		other language:	agencies and		
		Spanish	individuals to share		
			their biggest		
		Non-	community needs.		
		targeted/broad	The publication also		
		community	contained information		
			for people who did		
			not want to attend		
			the meeting but		
			wanted to submit		
			comments.		
3	Public	Non-	A CDBG Advisory	Each agency expressed their	
	Meeting	targeted/broad	Committee meeting	need for the City of Moore.	
		community	to hear community		
			needs. Moore Youth		
			and Family, Aging		
			Services, Bethesda,		
			Mary Abbott		
			Children's House,		
			Metropolitan Fair		
			Housing Council		
			attended.		
4	Public	Non-	CDBG Advisory	No comments received.	
	Meeting	targeted/broad	Committee Meeting		
		community	was held on June 25,		
			2020. No citizens		

			attended or		
			submitted comments.		
5	Public	Non-	Moore City Council	No comments received.	
	Hearing	targeted/broad	meeting held on July		
		community	20, 2020 for final		
			approval to the		
			consolidated plan.		
6	Consultatio	Non-	AT&T Representative,	Broadband services are	
	ns	targeted/broad	COX Communications	provided city wide and	
		community	Representative,	information was gathered	
			Moore Community	regarding water resources,	
			Development	public land, flood prone areas,	
			Director, Moore	and emergency management.	
			Utility Director,		
			Moore Emergency		
			Management Director		

Table 4 – Citizen Participation Outreach

Needs Assessment

NA-05 Overview

Needs Assessment Overview

The Needs Assessment of the Consolidated Plan helps to provide a summary of the needs of the City of Moore in the following areas, housing, Disproportionate Greater Needs, Public Housing, Homeless Needs, Non-Homeless Special Needs, and Non-Housing Community Development Needs. The data is derived from a combination of HUD Comprehensive Housing Affordability Strategy (CHAS) statistics, City of Moore estimates and assessments, Consolidated Plan discussions, and community goals. The primary obstacle to meeting all of the identified needs, including those identified as high priorities is the general lack of funding resources available to the public and private agencies who serve low and moderate income residents. Moore, due to being an entitlement community, is not eligible for state CDBG funds. No state dollars are available for community development activities and the city's general fund is based upon sales tax revenues. This leaves little room for expansion of community development funding at the local level.

NA-10 Housing Needs Assessment - 24 CFR 91.205 (a,b,c)

Summary of Housing Needs

The following numbers demonstrate the change in households from the 2010 Census and the most recent American Community Survey (2011-2015), as well as the complete Housing Needs Assessment. In addition, staff consults the yearly ACS data for CAPER and Action Plan submissions. Not only are data sets used, but provide input that is crucial to the Consolidated Planning process.

The City of Moore's most significant housing needs are the needs of lower income renters and lower income homeowner populations. A significant portion of lower income rental households are experiencing a housing cost burden greater than 30% of income. Many lower income renters are also experiencing overcrowding and some are experiencing substandard housing. A portion of lower income homebuyers are experiencing housing cost burden greater than 30% of income and some homebuyers between 0-50% AMI are also living in substandard housing. These needs are based upon the 2011-2015 CHAS data provided through the HUD consolidated plan templates as seen in the following tables.

Demographics	Base Year: 2009	Most Recent Year: 2015	% Change
Population	55,081	58,615	6%
Households	19,091	21,760	14%
Median Income	\$54,189.00	\$58,169.00	7%

Table 5 - Housing Needs Assessment Demographics

Data Source: 2005-2009 ACS (Base Year), 2011-2015 ACS (Most Recent Year)

Number of Households Table

	0-30%	>30-50%	>50-80%	>80-100%	>100%
	HAMFI	HAMFI	HAMFI	HAMFI	HAMFI
Total Households	1,775	2,185	3,600	2,895	11,305
Small Family Households	660	810	1,730	1,445	6,755
Large Family Households	60	145	285	305	950
Household contains at least one					
person 62-74 years of age	450	575	685	475	1,875
Household contains at least one					
person age 75 or older	155	340	305	150	545
Households with one or more					
children 6 years old or younger	350	620	975	825	1,820

Table 6 - Total Households Table

Data 2011-2015 CHAS

Source:

Housing Needs Summary Tables

1. Housing Problems (Households with one of the listed needs)

	Renter				Owner					
	0-30% AMI	>30- 50% AMI	>50- 80% AMI	>80- 100% AMI	Total	0-30% AMI	>30- 50% AMI	>50- 80% AMI	>80- 100% AMI	Total
NUMBER OF HO	JSEHOLD		Aivii	7.1011			Aivii	Aivii	7.1711	
Substandard										
Housing -										
Lacking										
complete										
plumbing or										
kitchen										
facilities	15	10	35	4	64	10	10	0	0	20
Severely										
Overcrowded -										
With >1.51										
people per										
room (and										
complete										
kitchen and										
plumbing)	0	20	0	10	30	10	10	0	0	20
Overcrowded -										
With 1.01-1.5										
people per										
room (and										
none of the										
above										
problems)	40	10	75	0	125	0	20	45	30	95
Housing cost										
burden greater										
than 50% of										
income (and										
none of the										
above										
problems)	810	280	10	0	1,100	275	350	110	55	790

	Renter			Owner						
	0-30%	>30-	>50-	>80-	Total	0-30%	>30-	>50-	>80-	Total
	AMI	50%	80%	100%		AMI	50%	80%	100%	
		AMI	AMI	AMI			AMI	AMI	AMI	
Housing cost										
burden greater										
than 30% of										
income (and										
none of the										
above										
problems)	60	395	550	90	1,095	190	390	700	285	1,565
Zero/negative										
Income (and										
none of the										
above										
problems)	85	0	0	0	85	40	0	0	0	40

Table 7 – Housing Problems Table

Data

2011-2015 CHAS

Source:

2. Housing Problems 2 (Households with one or more Severe Housing Problems: Lacks kitchen or complete plumbing, severe overcrowding, severe cost burden)

		Renter					Owner			
	0-	>30-	>50-	>80-	Total	0-	>30-	>50-	>80-	Total
	30%	50%	80%	100%		30%	50%	80%	100%	
	AMI	AMI	AMI	AMI		AMI	AMI	AMI	AMI	
NUMBER OF HOUSEHO	OLDS									
Having 1 or more of										
four housing										
problems	865	320	115	15	1,315	295	390	155	80	920
Having none of four										
housing problems	240	565	1,435	815	3,055	255	910	1,890	1,980	5,035
Household has										
negative income, but										
none of the other										
housing problems	85	0	0	0	85	40	0	0	0	40

Table 8 – Housing Problems 2

Data

2011-2015 CHAS

Source:

3. Cost Burden > 30%

		Re	enter		Owner			
	0-30%	>30-	>50-	Total	0-30%	>30-	>50-	Total
	AMI	50%	80%		AMI	50%	80%	
		AMI	AMI			AMI	AMI	
NUMBER OF HOL	JSEHOLDS							
Small Related	430	350	329	1,109	155	280	415	850
Large Related	20	60	20	100	45	25	110	180
Elderly	155	105	65	325	235	355	170	760
Other	310	200	150	660	60	95	155	310
Total need by	915	715	564	2,194	495	755	850	2,100
income								

Table 9 - Cost Burden > 30%

Data

2011-2015 CHAS

Source:

4. Cost Burden > 50%

		Re	enter			O	Owner	
	0-30%	>30-	>50-	Total	0-30%	>30-	>50-	Total
	AMI	50%	80%		AMI	50%	80%	
		AMI	AMI			AMI	AMI	
NUMBER OF HOL	JSEHOLDS							
Small Related	390	115	4	509	100	130	55	285
Large Related	20	0	0	20	10	0	0	10
Elderly	130	45	10	185	130	175	40	345
Other	310	125	0	435	45	45	15	105
Total need by	850	285	14	1,149	285	350	110	745
income								

Table 10 – Cost Burden > 50%

Data Source: 2011-2015 CHAS

5. Crowding (More than one person per room)

		Renter				Owner				
	0-	>30-	>50-	>80-	Total	0-	>30-	>50-	>80-	Total
	30%	50%	80%	100%		30%	50%	80%	100%	
	AMI	AMI	AMI	AMI		AMI	AMI	AMI	AMI	
NUMBER OF HOUSE	HOLDS									
Single family										
households	40	30	75	10	155	10	25	35	4	74
Multiple,										
unrelated family										
households	0	0	0	0	0	0	4	10	0	14
Other, non-family										
households	0	0	0	0	0	0	0	0	25	25
Total need by	40	30	75	10	155	10	29	45	29	113
income										

Table 11 – Crowding Information – 1/2

Data Source:

ta 2011-2015 CHAS

	Renter				Owner			
	0-	>30-	>50-	Total	0-	>30-	>50-	Total
	30%	50%	80%		30%	50%	80%	
	AMI	AMI	AMI		AMI	AMI	AMI	
Households with								
Children Present	0	0	0	0	0	0	0	0

Table 12 - Crowding Information - 2/2

Data Source Comments:

Describe the number and type of single person households in need of housing assistance.

HUD CHAS data breaks households into 4 categories including small related (2-4 persons), large related (5 or more), elderly, and other. There are a total of 21,760 households in Moore with 7,560 households having an income of 80% or below MFI. Previous version of the CHAS provided data breaks for the total households under the Other category, which included single person households, not the 2011-2015 CHAS. The 2011-2015 CHAS does provide data pertaining to the Cost Burden of this category. The 2016 ACS 5-Year Estimate indicates that 22.8% of the households in Moore live alone or 5,056 households. While it does not provide an actual total number of Other households, the 2011-2015 CHAS Data does provide analysis of the numbers of the Other category that are rent burdened. There are 660 Other Households that fall into the 30% Rent Burdened category and 435 Other Households that fall into the 50% Severely Rent Burdened Category. A total of 2,194 households at or below 100% MFI are 30% Rent Burdened with 660 being Other Households. This equates to 30% of the rent burdened households being from the Other category.

Estimate the number and type of families in need of housing assistance who are disabled or victims of domestic violence, dating violence, sexual assault and stalking.

The City of Moore consulted with the Women's Resource Center located in Norman and Firstep Women's Recovery Program located right outside of Moore city limits.

The Women's Resource Center provided emergency shelter for 13 Moore residents in 2019, provided advocacy or a forensic exam for 4 residents, and 35 residents received counseling, advocacy, participated in a domestic violence education group, or help with a protective order. These numbers represent the number of families knowledgeable of Women's Resource Center's programs and chose to receive services. It is likely that many additional families experience domestic violence and are in need of housing.

Firstep Women's Recovery Program provides assistance with court ordered protective orders, they received one call from a Moore resident in 2019.

What are the most common housing problems?

The most common housing problem is cost burden.

Are any populations/household types more affected than others by these problems?

The renter households that are at or below 30% MFI are understandably the most affected. Cost burden and extreme cost burden affect all household types in the lower income categories. It appears that small related households bear much of the brunt of severe cost burden, with over 51% of the total number of below 30% AMI rental households experiencing severe cost burden and 41% of owner households in the same income category are experiencing extreme cost burden. In general, it appears that elderly and other household types in both the renter and owner categories are hard hit by housing costs in the below 30% AMI income groups.

The cost burden of both housing and much needed repairs makes it difficult for owners to make the repairs and for renters to get out of rental situation and into home ownership. There is not a particular sector of the population more affected than another, as the affordability issue covers the complete spectrum of housing, from rental to owner-occupied.

Describe the characteristics and needs of Low-income individuals and families with children (especially extremely low-income) who are currently housed but are at imminent risk of either residing in shelters or becoming unsheltered 91.205(c)/91.305(c)). Also discuss the needs of formerly homeless families and individuals who are receiving rapid re-housing assistance and are nearing the termination of that assistance

Many families move to Moore because of the public school system. Although one of the largest school districts, it is revered as one of the best in the state. With the appeal of a safe and great school system, families are moving to Moore. Moore has a low stock of affordable housing. The average rate of rent is significantly higher than the state average making housing costs a heavy burden for low income individuals and families. According to the 2016 ACS, the cost of rent is 35% or more of the household income for 31% of renters in Moore. This shows the lack of affordable housing in Moore.

Because Moore does not receive ESG fund, the City relies on data prepared by the Cleveland County Continuum of Care related to rapid rehousing and the characteristics and needs of low income individuals and families with children who are housed at imminent risk of becoming homeless.

If a jurisdiction provides estimates of the at-risk population(s), it should also include a description of the operational definition of the at-risk group and the methodology used to generate the estimates:

All low to moderate income families are at risk due to the high demand for affordable housing. Similarly, the high cost of developing new rental properties results in the cost of rent being unaffordable to low and very low income households. Higher development costs result in larger long term mortgage amounts with higher monthly payments. In turn, higher contract rent structures are needed in order to produce adequate revenues to service debt. To off-set the high development costs associated with affordable rental property development, nonprofit and for-profit development partners access state and national affordable housing grant and loan funds. This "soft" public financing can then be used by development entities to reduce and/or eliminate hard development costs and long-term debt resulting in cost savings that are passed on to low-income residents in the form of lower more affordable rents.

Specify particular housing characteristics that have been linked with instability and an increased risk of homelessness

Severe cost burden is linked with housing instability and an increased risk of homelessness. When a household is paying too large a portion of their income on housing expenses, sudden and unexpected financial demands can tip the scales, forcing them from their homes. These demands might include illnesses requiring hospital stays or time away from their job, automotive problems requiring repairs or loss of work due to lack of transportation or as of this year a pandemic, and legal problems that might require payments to lawyers or time away from their job. Lower income households are particularly susceptible to these financial impacts because they are less likely to have savings that can cover these

expenses and buffer the effects of monetary demands in covering unexpected events. Many of these families do not have savings or back-up plans, and Moore, while not being hit as hard with the recent economic issues, still has experienced repercussions from this. Moore has seen an increase in the homeless population which has resulted in a stronger relationship with the Continuum of Care. Moore has made strides with this very difficult population. Barriers to providing and maintaining stable housing for this population is primarily the location of services. Most services for the homeless are located in Norman. Moore is developing partnerships with local non-profits and churches to provide transportation for the homeless to the services such as case management and temporary housing.

Discussion

Due to the high cost of homes, many low income individuals and families have no choice but to rent. The competition with higher income families creates a problem. Landlords prefer to rent to someone with higher income to ensure rent is paid in full and on time. This leaves low income families at risk of homelessness.

NA-15 Disproportionately Greater Need: Housing Problems – 91.205 (b)(2)

Assess the need of any racial or ethnic group that has disproportionately greater need in comparison to the needs of that category of need as a whole.

Introduction

The 2011-2015 CHAS data, constructed from data collected by the US Census Bureau for HUD, show housing problems by income and race/ethnicity. The housing problems include incomplete kitchen or plumbing facilities, cost burden greater than 30 percent, and overcrowding (more than 1 person per room). The tables below show the distribution of one or more problems by race/ethnicity for each of four lower income groups, 0 to 30 percent of the area median income, 30 to 50 percent of the area median income, 50 to 80 percent of the area median income, and 80 to 100 percent of the area median income. The discussion following the tables will identify disproportionally greater need within each income group for particular racial or ethnic group. The next section will look at severe housing problems (severe overcrowding and extreme cost burden).

0%-30% of Area Median Income

Housing Problems	Has one or more of four housing problems	Has none of the four housing problems	Household has no/negative income, but none of the other housing problems
Jurisdiction as a whole	1,415	240	125
White	895	155	120
Black / African American	35	0	0
Asian	55	10	0
American Indian, Alaska Native	95	4	0
Pacific Islander	0	0	0
Hispanic	175	20	0

Table 13 - Disproportionally Greater Need 0 - 30% AMI

Data 2011-2015 CHAS

Source:

1. Lacks complete kitchen facilities, 2. Lacks complete plumbing facilities, 3. More than one person per room, 4.Cost Burden greater than 30%

^{*}The four housing problems are:

30%-50% of Area Median Income

Housing Problems	Has one or more of four housing problems	Has none of the four housing problems	Household has no/negative income, but none of the other housing problems
Jurisdiction as a whole	1,495	690	0
White	975	550	0
Black / African American	44	55	0
Asian	15	4	0
American Indian, Alaska Native	55	30	0
Pacific Islander	0	0	0
Hispanic	195	35	0

Table 14 - Disproportionally Greater Need 30 - 50% AMI

Data Source: 2011-2015 CHAS

1. Lacks complete kitchen facilities, 2. Lacks complete plumbing facilities, 3. More than one person per room, 4.Cost Burden greater than 30%

50%-80% of Area Median Income

Housing Problems	Has one or more of four housing problems	Has none of the four housing problems	Household has no/negative income, but none of the other housing problems
Jurisdiction as a whole	1,520	2,075	0
White	1,195	1,615	0
Black / African American	100	115	0
Asian	15	20	0
American Indian, Alaska Native	45	45	0
Pacific Islander	0	0	0
Hispanic	85	130	0

Table 15 - Disproportionally Greater Need 50 - 80% AMI

Data Source: 2011-2015 CHAS

*The four housing problems are:

1. Lacks complete kitchen facilities, 2. Lacks complete plumbing facilities, 3. More than one person per room, 4.Cost Burden greater than 30%

^{*}The four housing problems are:

80%-100% of Area Median Income

Housing Problems	Has one or more of four housing problems	Has none of the four housing problems	Household has no/negative income, but none of the other housing problems
Jurisdiction as a whole	475	2,420	0
White	280	1,865	0
Black / African American	60	90	0
Asian	0	30	0
American Indian, Alaska Native	15	80	0
Pacific Islander	0	0	0
Hispanic	45	215	0

Table 16 - Disproportionally Greater Need 80 - 100% AMI

Data

2011-2015 CHAS

Source:

1. Lacks complete kitchen facilities, 2. Lacks complete plumbing facilities, 3. More than one person per room, 4.Cost Burden greater than 30%

Discussion

According to the tables, white households account for 64% of the total amount of households experiencing one or more of the housing problems for the 30% AMI grouping, with the next highest being Hispanic at 13%. Moore does not show a disproportionate need within this income level.

Within the 30% -50% AMI category, white households account for 66% of the total amount of households experiencing one or more of the housing problems, with the next highest being Hispanic households at 13%. Moore does not show a disproportionate need within this income level for minority households.

Within the 50% -80% AMI category, white households account for 79% of the total amount of households experiencing one or more of the housing problems, with the next highest being Black/African American households at 7%. Moore does not show a disproportionate need within this income level for minority households.

Within the 80% -100% AMI category, white households account for 59% of the total amount of households experiencing one or more of the housing problems, with the next highest being Black/African American households at 13%. Moore does not show a disproportionate need within this income level for minority households.

^{*}The four housing problems are:

There are no instances of a racial or ethnic group having a disproportionate greater need in terms of housing cost burdens.

NA-20 Disproportionately Greater Need: Severe Housing Problems – 91.205 (b)(2)

Assess the need of any racial or ethnic group that has disproportionately greater need in comparison to the needs of that category of need as a whole.

Introduction

The 2011-2015 CHAS data, constructed from data collected by the US Census Bureau for HUD, show housing problems by income and race/ethnicity. The severe housing problems include incomplete kitchen or plumbing facilities, cost burden greater than 50 percent, and severe overcrowding (more than 1.5 persons per room). The tables show the distribution of one or more problems by race/ethnicity for each of four lower income groups, 0 to 30 percent of the area median income, 30 to 50 percent of the area median income, 50 to 80 percent of the area median income, and 80 to 100 percent of the area median income. The discussion following the tables will identify disproportionally greater need within each income group for particular racial or ethnic group. The next section will look at severe housing problems (severe overcrowding and extreme cost burden).

0%-30% of Area Median Income

Severe Housing Problems*	Has one or more of four housing problems	Has none of the four housing problems	Household has no/negative income, but none of the other housing problems
Jurisdiction as a whole	1,160	495	125
White	745	310	120
Black / African American	35	0	0
Asian	55	10	0
American Indian, Alaska Native	85	15	0
Pacific Islander	0	0	0
Hispanic	100	95	0

Table 17 - Severe Housing Problems 0 - 30% AMI

Data 2011-2015 CHAS

Source:

1. Lacks complete kitchen facilities, 2. Lacks complete plumbing facilities, 3. More than 1.5 persons per room, 4.Cost Burden over 50%

^{*}The four severe housing problems are:

30%-50% of Area Median Income

Severe Housing Problems*	Has one or more of four housing problems	Has none of the four housing problems	Household has no/negative income, but none of the other housing problems
Jurisdiction as a whole	710	1,475	0
White	350	1,175	0
Black / African American	40	60	0
Asian	15	4	0
American Indian, Alaska Native	35	55	0
Pacific Islander	0	0	0
Hispanic	115	120	0

Table 18 – Severe Housing Problems 30 - 50% AMI

Data

2011-2015 CHAS

Source:

1. Lacks complete kitchen facilities, 2. Lacks complete plumbing facilities, 3. More than 1.5 persons per room, 4.Cost Burden over 50%

50%-80% of Area Median Income

Severe Housing Problems*	Has one or more of four housing problems	Has none of the four housing problems	Household has no/negative income, but none of the other housing problems
Jurisdiction as a whole	270	3,325	0
White	210	2,600	0
Black / African American	0	210	0
Asian	4	30	0
American Indian, Alaska Native	0	90	0
Pacific Islander	0	0	0
Hispanic	59	155	0

Table 19 - Severe Housing Problems 50 - 80% AMI

Data

2011-2015 CHAS

Source:

1. Lacks complete kitchen facilities, 2. Lacks complete plumbing facilities, 3. More than 1.5 persons per room, 4.Cost Burden over 50%

^{*}The four severe housing problems are:

^{*}The four severe housing problems are:

80%-100% of Area Median Income

Severe Housing Problems*	Has one or more of four housing problems	Has none of the four housing problems	Household has no/negative income, but none of the other housing problems
Jurisdiction as a whole	95	2,795	0
White	85	2,055	0
Black / African American	0	155	0
Asian	0	30	0
American Indian, Alaska Native	10	90	0
Pacific Islander	0	0	0
Hispanic	4	255	0

Table 20 - Severe Housing Problems 80 - 100% AMI

Data

2011-2015 CHAS

Source:

1. Lacks complete kitchen facilities, 2. Lacks complete plumbing facilities, 3. More than 1.5 persons per room, 4.Cost Burden over 50%

Discussion

According to the tables, white households account for 65% of the total amount of households experiencing one or more of the housing problems for the 30% AMI grouping, with the next highest being Hispanic at 9%. Moore does not show a disproportionate need within this income level.

Within the 30% -50% AMI category, white households account for 50% of the total amount of households experiencing one or more of the housing problems, with the next highest being Hispanic households at 16%. Moore does not show a disproportionate need within this income level for minority households.

Within the 50% -80% AMI category, white households account for 78% of the total amount of households experiencing one or more of the housing problems, with the next highest being Hispanic households at 22%. Moore does not show a disproportionate need within this income level for minority households.

Within the 80% -100% AMI category, white households account for 90% of the total amount of households experiencing one or more of the housing problems, with the next highest being American Indian, Alaska Native households at 11%. Moore does not show a disproportionate need within this income level for minority households.

^{*}The four severe housing problems are:

There are no instances of a racial or ethnic group having a disproportionate greater need in terms of housing cost burdens.

NA-25 Disproportionately Greater Need: Housing Cost Burdens – 91.205 (b)(2)

Assess the need of any racial or ethnic group that has disproportionately greater need in comparison to the needs of that category of need as a whole.

Introduction:

The 2011-2015 CHAS data were used to compare housing cost burden across racial/ethnic groups. Cost burden (30 to 50% of household income going to housing expenses), extreme cost burden (more than 50% of household income going to housing expenses), and no cost burden (less than 30% of household income going to housing expenses) were compared by racial/ethnic group to the city as a whole.

Housing Cost Burden

Housing Cost Burden	<=30%	30-50%	>50%	No / negative income (not computed)
Jurisdiction as a whole	16,685	3,005	1,955	120
White	13,270	2,260	1,200	120
Black / African				
American	600	165	75	0
Asian	275	20	65	0
American Indian,				
Alaska Native	640	100	115	0
Pacific Islander	0	0	0	0
Hispanic	965	240	195	0

Table 21 - Greater Need: Housing Cost Burdens AMI

Data Source: 2011-2015 CHAS

Discussion:

The 2011-2015 CHAS data were used to compare housing cost burden across racial/ethnic groups. Cost burden (30 to 50% of household income going to housing expenses), extreme cost burden (more than 50% of household income going to housing expenses), and no cost burden (less than 30% of household income going to housing expenses) were compared by racial/ethnic group to the city as a whole.

According to the charts, white households account for 80% of the total amount of households experiencing a no cost burden (less than 30% of household income going to housing expenses, with the next highest being Hispanic at 6%. Moore does not show a disproportionate need.

For the cost burden of 30%-50% of household income going to housing expenses, white households account for 76% of the total amount of households, with the second highest being Hispanic households at 8%. Moore does not show a disproportionate need.

For the severe cost burden of more than 50% of household income going to housing expenses, white households account for 62% of the total amount of households, with the second highest being Hispanic households at 10%. Moore does not show a disproportionate need.

There are no instances of a racial or ethnic group having a disproportionate greater need in terms of housing cost burdens.

NA-30 Disproportionately Greater Need: Discussion – 91.205(b)(2)

Are there any Income categories in which a racial or ethnic group has disproportionately greater need than the needs of that income category as a whole?

In looking at housing problems, severe housing problems, and housing cost burdens, there are no instances of a racial or ethnic group having a disproportionate greater need. Moore, OK has found consistently in their Analysis of Impediments that this is the case, and further CHAS data backs up this finding.

If they have needs not identified above, what are those needs?

In the City of Moore, there does not appear to be a disproportionately greater need in any of housing problem categories nor in housing cost burdens. The majority (77%) of renters or owners fall into the category of no housing cost burden, and the rest of the characteristics of the grouping fall into essentially the same breakdown of the overall population. Moore does not have any areas that are highly concentrated with minority or ethnic populations. The low-moderate income categories, while for the most part are in the core area do not include defined pockets of low income persons.

Are any of those racial or ethnic groups located in specific areas or neighborhoods in your community?

The 2020 Analysis of Impediments found there to be a concentration of Hispanic population in census tract 2020.05. The census tract is located in the north part of the city, in between NE 12th St and NW 27th Street and in between I-35 and Santa Fe Avenue. It defined concentrations of minority populations as census tracts with non-white populations greater than 150% of the city-wide percentage of the combined minority population.

NA-35 Public Housing – 91.205(b)

Introduction

City of Moore worked with RKG and Associates to complete the Analysis of Impediments to Fair Housing. RKG spoke to the Oklahoma Housing & Finance Authority who administers all Section 8 vouchers within the City of Moore. Moore does not have a public housing authority.

Totals in Use

				Program Type	1				
	Certificate	Mod-	Public	Vouchers					
		Rehab	Housing	Total	Project -	Tenant -	Speci	al Purpose Vo	ucher
					based	based	Veterans Affairs Supportive Housing	Family Unification Program	Disabled *
# of units vouchers in use	0	46	0	10,307	0	10,134	13	1	0

Table 22 - Public Housing by Program Type

Data Source: PIC (PIH Information Center)

^{*}includes Non-Elderly Disabled, Mainstream One-Year, Mainstream Five-year, and Nursing Home Transition

Characteristics of Residents

			Progra	т Туре				
	Certificate	Mod-	Public	Vouchers				
		Rehab	Housing	Total	Project -	Tenant -	Special Purp	ose Voucher
					based	based	Veterans Affairs Supportive Housing	Family Unification Program
Average Annual Income	0	7,863	0	10,721	0	10,635	8,811	13,488
Average length of stay	0	2	0	4	0	4	0	2
Average Household size	0	1	0	2	0	2	1	3
# Homeless at admission	0	0	0	108	0	103	5	0
# of Elderly Program Participants								
(>62)	0	9	0	1,806	0	1,776	2	0
# of Disabled Families	0	15	0	4,281	0	4,204	3	0
# of Families requesting								
accessibility features	0	46	0	10,307	0	10,134	13	1
# of HIV/AIDS program								
participants	0	0	0	0	0	0	0	0
# of DV victims	0	0	0	0	0	0	0	0

Table 23 – Characteristics of Public Housing Residents by Program Type

Data Source: PIC (PIH Information Center)

Race of Residents

				Program Type					
Race	Certificate	Mod-	Public	Vouchers					
		Rehab	Housing	Total	Project -	Tenant -	Speci	al Purpose Vo	ucher
					based	based	Veterans Affairs Supportive Housing	Family Unification Program	Disabled *
White	0	44	0	4,475	0	4,390	9	1	0
Black/African American	0	1	0	5,285	0	5,208	4	0	0
Asian	0	0	0	51	0	47	0	0	0
American Indian/Alaska									
Native	0	1	0	488	0	481	0	0	0
Pacific Islander	0	0	0	8	0	8	0	0	0
Other	0	0	0	0	0	0	0	0	0
*includes Non-Elderly Disable	d, Mainstream (One-Year, M	ainstream Fi	ve-year, and N	ursing Home T	ransition		•	

Table 24 – Race of Public Housing Residents by Program Type

Data Source: PIC (PIH Information Center)

Ethnicity of Residents

Program Type									
Ethnicity	Certificate	Mod-	Public	Vouchers					
		Rehab	Housing	Total	Project -	Tenant -	Speci	al Purpose Vo	ucher
					based	based	Veterans Affairs Supportive Housing	Family Unification Program	Disabled *
Hispanic	0	1	0	305	0	302	0	0	0
Not Hispanic	0	45	0	10,002	0	9,832	13	1	0

*includes Non-Elderly Disabled, Mainstream One-Year, Mainstream Five-year, and Nursing Home Transition

Data Source: PIC (PIH Information Center)

Consolidated Plan MOORE 39

Table 25 – Ethnicity of Public Housing Residents by Program Type

Section 504 Needs Assessment: Describe the needs of public housing tenants and applicants on the waiting list for accessible units:

The City of Moore does not have a public housing authority. All Section 8 Vouchers in Moore are distributed by the Oklahoma Housing and Finance Agency. Moore currently has 202 active vouchers. Of those 202 vouchers, 113 of them are households with family members with a disability. Over half, 55.94%, of the vouchers are for households with family members with a disability. There are currently 248 households on the waiting list for a Section 8 Voucher, 59 of those on the waiting list are households with a family member with a disability. This data shows that there is a great need for accessible units in the City of Moore.

Most immediate needs of residents of Public Housing and Housing Choice voucher holders

There are a total of 248 households on the waiting list for a voucher. Of that total, 135 are households with children, 85 are single person households, and 59 are households with family members with a disability. The type of unit that has the most Section 8 Vouchers are 3 bedroom units. Households with children account for 54.44% of those on the waiting list for a voucher. According to this data, the most immediate needs for voucher holders would be bigger units that have at least 3 units for households with children.

How do these needs compare to the housing needs of the population at large

The need for units that are at least 3 bedrooms coincides with what is in demand for the population at large. Of all of the housing units in Moore, 49% are at least three bedroom. It can be assumed by this data that most households in Moore have children. The biggest housing need is the need for bigger housing units to accommodate households with children.

Discussion

With such a large amount of households on the waiting list for a voucher, there is a large need for more affordable housing, especially for households with children. With the opening of an affordable housing complex later in 2020, the city anticipates the number of households on the waiting list to decrease.

NA-40 Homeless Needs Assessment – 91.205(c)

Introduction:

A yearly count is conducted for both sheltered and unsheltered population, typically during the last 10 days of January. The data supplied for this report is from 2020. The Cleveland County Continuum of Care (OK-504) (CoC) has been a partner with Community Solutions, since its inception in 2014. Based on its participation in the 100,000 Homes Campaign, the CoC housed 34 chronically homeless persons. Because of the success in housing, the CoC was considered a "Fully Committed Community" and selected to continue its engagement under the ZERO: 2016 Campaign led by Community Solutions. The furtherance of the 100,000 Homes Campaign where high performing communities embraced the challenge from HUD to end Veteran Homelessness by December 31, 2015 and Chronic Homelessness by December 3, 2016. The CoC achieved functional Zero for the Veteran population on February 27, 2018 formally recognized, and confirmed by U.S. Interagency Council on Homelessness (USICH), the U.S. Department of Housing and Urban Development (HUD), and the U.S. Department of Veterans Affairs (VA). Cleveland County Continuum of Care (CoC) becomes the 62nd community nationwide (59 cities and three states), and the first in Oklahoma to achieve this certification from USICH indicating that Cleveland County has sufficient resources to provide housing to every homeless veteran in Cleveland County.

Since the first ICount in 2014, the CoC has continued to assess the homeless population by conducting a sheltered and unsheltered count each year and dedicating resources affectively to maintain functional zero for the Veteran population, while, addressing and using appropriate resources targeted to the Chronic population. A VI-SPDAT is a tool the CoC has formally adapted and agreed to use to assess the acuity and vulnerability of persons who are unsheltered, or experiencing homelessness in a sheltered environment.

A By-Name list is the formal list the CoC has decided to adapt. It is a list that allows the CoC to know everyone in the county experiencing homelessness in real time. It allows them to understand the scope of homelessness, understand how people move in and out of the system on an ongoing basis, and maintain accurate information to understand if we are making progress in ending homelessness. Since 2014 over 110 Veterans and 230 Chronic Homeless persons have been housed.

The following information was provided by the Cleveland County Continuum of Care. The information reflects the entire county.

Homeless Needs Assessment

Population	Estimate the # of persons experiencing homelessness on a given night		Estimate the # experiencing homelessness each year	Estimate the # becoming homeless each year	Estimate the # exiting homelessness each year	Estimate the # of days persons experience homelessness
	Sheltered	Unsheltered				
Persons in						
Households						
with Adult(s)						
and Child(ren)	0	31	30	30	20	90
Persons in						
Households						
with Only						
Children	0	0	10	20	10	90
Persons in						
Households						
with Only						
Adults	146	89	400	150	75	180
Chronically						
Homeless						
Individuals	146	69	300	100	50	370
Chronically						
Homeless						
Families	0	0	20	30	15	100
Veterans	19	1	40	25	30	120
Unaccompanied						
Child	0	0	0	0	0	0
Persons with						
HIV	0	0	5	5	4	100

Table 26 - Homeless Needs Assessment

Data Source

Comments: Data from Cleveland County Continuum of Care PIT Count 2020

Indicate if the homeless population is:

If data is not available for the categories "number of persons becoming and exiting homelessness each year," and "number of days that persons experience homelessness," describe these categories for each homeless population type (including chronically homeless individuals and families, families with children, veterans and their families, and unaccompanied youth):

Nature and Extent of Homelessness: (Optional)

Race:	Sheltered:		Unsheltered (optional)
White		76	122
Black or African American		16	13
Asian		0	2
American Indian or Alaska			
Native		22	3
Pacific Islander		0	0
Ethnicity:	Sheltered:		Unsheltered (optional)
Hispanic		8	4
Not Hispanic		112	142

Data Source Comments:

*Multiple Races: 6 Sheltered, 4 UnshelteredData from Cleveland County Continuum of Care PIT Count 2020

Estimate the number and type of families in need of housing assistance for families with children and the families of veterans.

In reviewing the data provided by the Cleveland County Department of Human Services, a total of 1,124 individuals identified in Norman and 561 in Moore (also Cleveland County) with an application for DHS assistance that they were living in a place unfit for human habitation and an additional 861 individuals identified that they were temporarily living with friends or family (doubled-up). While this data is not broken down by household composition, DHS reports that the majority of their applicants are households with children. Homeless Service Providers prioritize the placement into shelter programs for households with children and yet, there are this many that are unserved. A total of 96 beds making up Veteran families were without a nighttime residence and or living in a place unfit for human habitation as reported by the SSVF (Supported Services for Veteran Families) in January 2020.

Describe the Nature and Extent of Homelessness by Racial and Ethnic Group.

The composition of persons that have been identified as homeless follows the general distribution of the racial and ethnic groups in Cleveland County and Moore.

Describe the Nature and Extent of Unsheltered and Sheltered Homelessness.

The historical data regarding homelessness within Cleveland County (the geographic designation for the Continuum of Care OK-504) has relied on the sheltered count during the point-in-time count each year. Each year, the sheltered count remained steady, however the unsheltered count has decreased compared to previous years by 32%. This is largely due to increased efforts in identification, targeted housing-focused strategies, and continued collaboration across all sectors.

A total of 266 unduplicated individuals coded as sheltered homeless, 69 in emergency shelter and another 51 in transitional housing. A total of 146 unsheltered individuals counted. There were no households counted in emergency shelters. Nine households were counted in transitional housing, with a total of 31 family members. There were zero unsheltered families counted during this timeframe. The point-in-time information is a snapshot of a 24-hour time frame each year. It is not a true indicator of the extent of homelessness, rather, a coordinated, planned count of people experiencing homelessness on a given night living in a sheltered and or unsheltered situation. The recent implementation of the philosophy that identification and assessment are a year-around effort including knowing each person by name, which directly flows onto the By-Name-List that is continually monitored on a daily basis and updated in live time allowing the providers to concentrate efforts swiftly and collectively while addressing all levels of homelessness.

Discussion:

Homeless data shows that homeless populations with the greatest need are persons identified as chronically homeless followed by households with adults and children. Chronically homeless populations include a significant amount of persons with mental illness and/or dealing with substance abuse. Households with adults and children potentially include families experiencing domestic violence or being doubled up with friends or family due to economic hardship.

There were 19 unsheltered veterans identified, and 1 sheltered with the point-in-time. As of the end of June 2020, all but 4 veterans have been housed. This is a relatively small percentage of the homeless population in Cleveland County. Since achieving Functional Zero for the Veteran population in February of 2018, we have maintained the status by enrolling each identified Veteran into a housing/intervention plan. This is made possible by the continuing commitment of the community to endorse of the "Housing First" philosophy by providing service-intensive housing to each individual and ensuring this number is less than the number of Veterans entering homelessness.

Efforts to implement a "Housing First" philosophy with the chronic homeless population have been very successful over the last year. It is with this approach that the elimination of chronic homelessness and veteran homelessness will be successful. The Cleveland County Continuum of Care has embraced the housing first model in not only chronic and veteran homelessness but the provision of Rapid Rehousing assistance in all. However, the extreme cases where due to financial and life skill constraints warrant placement in Transitional Housing.

Measuring the extent of homelessness is essential to combatting it, and efforts to count the homeless population have evolved significantly since 2014. A combination of Homeless Service Providers and improved accuracy and detail of homeless have influenced all aspects of HUD's policies and the protocol set by the Providers. Ultimately the Homeless Service Providers are adamant that it is the provision of appropriate case management regardless of the housing provided (Emergency, Transitional, Permanent, or Permanent Supportive) that is the ultimate indicator of success.

NA-45 Non-Homeless Special Needs Assessment - 91.205 (b,d) Introduction:

The non-homeless special needs assessment includes persons who are elderly, severely mentally ill, developmentally disabled, physically or mentally disabled, have been diagnosed and/or living with HIV/AIDS, and persons with drug or alcohol addiction. These families and individuals are living either with families, in group facilities, or individually. They have a wide variety of needs, many of which are being met without public assistance. This population group has specific housing needs beyond the affordability problems discussed elsewhere in this document.

Describe the characteristics of special needs populations in your community:

These populations have a broad spectrum of characteristics, similar to the population at large, but a distinguishing factor for them is an increased risk of homelessness due to the fragile nature of their existence. Some rely heavily on others for their care, while others live on fixed incomes and are vulnerable to hardships caused by sudden demands on their resources.

Elderly are those individuals aged 62 or older. The elderly population continues to show a strong growth pattern as a population group. The elderly live a distinctive lifestyle requiring numerous supportive services. The Aging Services of Cleveland County (ASI) operates the Older Americans Grant for Cleveland County funded through the Area Agency on Aging (AAA), which provides an inclusive and coordinated variety of services and opportunities for seniors, including information, congregate and home delivered meals, advocacy, family caregiver support, transportation, and resource assistance. The City of Moore is responsible for the operation of the senior citizen center, which also hosts a congregate meal site. The local Meals on Wheels program utilizes over 300 volunteers annually to ensure delivery of hot meals daily to qualified participants. According to the American Community Survey, Moore is home to approximately 6,100 people over the age of 65, which is around 11% of the overall population. This population is approximately 61% female and 39% male.

Persons with severe physical or developmental disabilities often require special facilities and care. These persons sometimes lack the capacity to care for themselves and rely on a caretaker to fulfill to their daily needs. More often than not the caretaker is a parent. If the child outlives the parent who has provided their care all their lives, other arrangements must be made for their continued care. This group can include all ages, races, and ethnicities.

In contrast, persons living with and recovering from severe mental illness experience isolation in part due to the stigma associated with their illness. This isolation is a two-way street that is caused by their illness. The person may feel that others are judging them because of their illness and withdraw while society tends to be unwilling to interact with them. Support systems that promote socialization and community building for persons with a severe mental illness are as integral a part to their recovery as the necessity of housing stabilization. Individuals with psychiatric diagnoses that experience chronic symptomatology often need the support of mental health professionals on either an on-going basis or

periodically. They often do not have transportation and must live close to a bus line and have access to low cost or free bus passes. Supports provided by community agencies must be comprehensive and flexible. A majority of individuals that have had their illness for some years have often developed other challenges such as obesity (due to medication and poor nutrition), diabetes (due to medication) and poor circulation (due to sedentary lifestyle). Consequently, as they age, they often require accessibility accommodations such as grab bars and bottom floor apartments.

The National Institute of Alcohol and Abuse and Alcoholism estimated the number of adult men with a drinking problem at 15 percent of the total population and that of adult women at 6 percent. These percentages, when applied to Moore, would yield a total population of alcohol abuser at 6,130 persons, using 2016 American Community Survey data.

What are the housing and supportive service needs of these populations and how are these needs determined?

There are agencies that provide non-housing services to Special Needs population. For the elderly population, as mentioned previously, Aging Services of Cleveland County provides socialization, education, wellness checks, transportation, housekeeping services, home delivered meals and congregate meals at the senior center. For those who are disabled (either physical or developmental) there are several agencies that provide services. In addition to subsidized housing, ABLE, Inc. provides a job training program for adults with developmental disabilities. Central Oklahoma Community Mental Health Center provides outpatient treatment and case management to those persons with severe mental illness. Additional opportunities for services and housing for persons with a severe mental illness can be found at Thunderbird Clubhouse and Transition House. Progressive Independence, Inc., an independent living center, provides housing assistance, support groups, and accessibility modifications for persons with a physical disability. Among Friends operates a day center for adults with a developmental disability. The Work Activity Center provides employment for adults with developmental disabilities. For those with alcohol or drug dependency issues, Norman Alcohol Information Center offers support groups and outpatient treatment.

Discuss the size and characteristics of the population with HIV/AIDS and their families within the Eligible Metropolitan Statistical Area:

Regional AIDS Network of Oklahoma (RAIN Oklahoma) is the primary non-profit organization in central Oklahoma designated as an AIDS Service Organization. RAIN is widely recognized as a trusted, effective agency that provides caring and urgently-needed services related to the HIV/AIDS epidemic. Cleveland County had 304 reported cases of HIV/AIDS per 1,000 population according to the Oklahoma Department of Health reported in the most recent data available is for the year 2010. The City of Moore is not a HOPWA Entitlement Community. Oklahoma City, located 10 miles north, receives HOPWA funding.

Discussion:

Non-homeless special needs populations encompass a wide variety of persons and households and cannot be easily categorized except in very general terms. Because of the nature of this population, a large portion of this population is dependent on outside assistance, both public and private. Some are on the verge of homelessness themselves and struggle from day to day. Some live independently, while others depend on family or caregivers to help on a daily basis. Needs for these populations are as varied as the populations themselves and depend on individual situations.

The agencies that work with the non-homeless special needs populations are a crucial part to the overall community picture. Each agency works together to bring a continuum of services to the non-homeless special needs population, and these agencies are at the table in community provider discussions. Many of these agencies have been supported through CDBG funding, and there have been both capital improvements as well as public service assistance dollars that have gone to these agencies. The City will continue their partnership with these agencies and continue to utilize their input as part of the Consolidated Planning process.

NA-50 Non-Housing Community Development Needs – 91.215 (f)

Describe the jurisdiction's need for Public Facilities:

The City of Moore does have a small need for public facilities. A quarter cent sales tax was passed by voters in 2016 to fund parks and public safety. Through the sales tax, parks have been improved over the last several years. New fire stations have been constructed as well. The Station Recreation and Aquatic Center was funded with a bond passed by Moore voters. The Moore Community Center was built in the mid-1980s and has had very few renovations. It contains basketball courts, meeting rooms, and a warming kitchen. The facility is primarily used for youth basketball and summer day camps. The library was also built in the mid-1980s. Few renovations have been completed to this building as well. There is a need for a bigger facility to accommodate a larger computer lab and meeting spaces. A large portion of the low to moderate income populations utilizes the library for the small computer lab.

How were these needs determined?

The needs were determined by individual discussions with agencies and city staff. A community needs survey was also published in March of 2020 for the entire community to complete.

Describe the jurisdiction's need for Public Improvements:

Moore has an immense need for public improvements. The city has a large inventory of aging infrastructure. There are numerous streets, water lines and sewer lines that are in need of replacement. There is many areas identified for storm water management. There have been several drainage issues throughout the city identified. Sidewalks are needed in the older areas of town. The sidewalks that are in the area do not meet accessibility requirements. Lighting improvements were also identified. The City will target and invest CDBG funds to specific areas where 51% or more of the total household beneficiaries are low to moderate income. The City qualifies public improvement activities under the low to moderate income benefit national objective.

How were these needs determined?

After the May 2013 tornado, the City worked with an engineer to complete the Infrastructure Recovery and Implementation Plan. This plan assessed community impacts, identified unmet needs, and prioritized recovery activities. This plan identified \$162 million in public improvements in the tornado area alone. Forty seven projects and 158 sub projects were identified. The city has completed 15 of these infrastructure projects, but there are many more that are in critical need of attention. A community needs survey was also published in March of 2020 for the entire community to complete.

Describe the jurisdiction's need for Public Services:

The City of Moore consulted with numerous public service agencies. All agencies stated they had determined there was a significant need by Moore residents for their services. Because of the coronavirus pandemic, public services are needed now more than ever. All agencies consulted have seen a huge increase in the number of people who are in need of services as a direct result of the pandemic. Because senior centers had to close, there were no congregate meal sites for seniors. Congregate meal sites are the only place visited by most seniors and it may be the only place seniors receive any kind of socialization. The close of senior centers also increased the need for home delivered meals for seniors. Moore saw an increase of 50 seniors to the home delivered route. Schools were closed nine weeks early due to the pandemic. Closings lead to more time at home for children. Some children may live with an abuser which leads the child open for abuse all day. Teachers are the number one source for reporting signs of child abuse. Without teachers seeing their students on a regular basis, there is no other adult outside of an abusive situation that can advocate for the child. A local child advocacy center has seen an increase in the need of their services since children have been out of school. With many people out of work, emergency assistance is an immense need for the community. Many people have lost their jobs because of the pandemic and there are very few places hiring. Rental, utility, and grocery assistance is needed now more than ever. Youth services, mental health services, and crime awareness/prevention services have been identified by the community as high priorities.

How were these needs determined?

Needs are determined by consultation with surrounding public service agencies and the CDBG Advisory committee. A community needs survey was also published in March of 2020 for the entire community to complete.

Housing Market Analysis

MA-05 Overview

Housing Market Analysis Overview:

The local housing market affects the availability and affordability of housing. In Moore, the housing was not as affected as other locations in the United States with the foreclosure crisis of the last decade and has since rebounded. With that recovery, housing prices have increased, but are still generally affordable with the historically low interest rates found in the current market. The following analysis looks at a variety of data from the American Community Survey, the census, and the homeless service providers to provide a picture of the local market. Market data and public input indicates a need for the development of affordable owner occupied and rental units, as well as the preservation of existing housing.

MA-10 Number of Housing Units – 91.210(a)&(b)(2)

Introduction

Moore is considered a bedroom community. Most of the population lives in Moore while working outside of Moore. Moore Public Schools has been declared as one of the best school districts in the Oklahoma City Metropolitan Area. Many families have a desire to live in Moore for the school system. Moore has seen significant residential development over the last ten years. On top of the new residential developments, the 2013 tornado generated a large amount of homes that have been rebuilt, making them new and not affordable to low to moderate income individuals and families.

All residential properties by number of units

Property Type	Number	%
1-unit detached structure	19,730	86%
1-unit, attached structure	225	1%
2-4 units	785	3%
5-19 units	1,670	7%
20 or more units	275	1%
Mobile Home, boat, RV, van, etc	305	1%
Total	22,990	100%

Table 27 - Residential Properties by Unit Number

Data Source: 2011-2015 ACS

Unit Size by Tenure

	Owne	ers	Renters		
	Number	%	Number	%	
No bedroom	35	0%	85	1%	
1 bedroom	35	0%	825	13%	
2 bedrooms	1,150	7%	2,025	33%	
3 or more bedrooms	14,370	92%	3,235	52%	
Total	15,590	99%	6,170	99%	

Table 28 - Unit Size by Tenure

Data Source: 2011-2015 ACS

Describe the number and targeting (income level/type of family served) of units assisted with federal, state, and local programs.

In the summer of 2016, the City of Moore opened a down payment and closing costs program funded by CDBG-DR funds. It was anticipated to assist the purchase of 25 homes for low to moderate income households. However, because of the program parameters of properties having to be located in the 2013 disaster area and all properties having to meet the building code established in 2014, the program

was not as successful as anticipated. The City received many applications indicating a need for the program. However, since it was funded with CDBG-DR funds, properties outside the disaster area did not meet the program criteria. Because the City of Moore receives a lower allocation of CDBG funds annually, a down payment and closing costs assistance program is not feasible.

A significant portion of the affordable housing in Moore was destroyed in the 2013 tornado. In response, the City has partially funded, with CDBG-DR funds, an affordable housing development. The development will consist of 220 affordable units, a commercial space, fitness area, swimming pool, and an open green space. The units will consist of one, two, and three bedroom units. The development will target families who are at or below 80% of area median income. Construction started in January 2019 and it is anticipated to be completed by November 2020.

Provide an assessment of units expected to be lost from the affordable housing inventory for any reason, such as expiration of Section 8 contracts.

There will not be a loss in the affordable housing inventory. There are no Section 8 contracts expiring and there will be an increase with a new affordable housing development currently under construction.

Does the availability of housing units meet the needs of the population?

According to the 2016 ACS, there are 23,325 housing units in Moore. There currently is not sufficient housing, owner or renter, for households at 0 to 30% AMI. There is also a shortage for remaining low income levels when considering quality, energy efficiency, universal design, location to amenities and cost burden. Census data indicates there are 8,718 households in Moore at 80% or below AMI, and there are 4,999 households below MFI that are cost burdened. CHAS data reviewed earlier in this section also indicates the need for additional affordable housing units due to age and quality of housing stock.

Describe the need for specific types of housing:

According to the City of Moore's Analysis of Impediments to Fair Housing, there are 1,663 affordable rental units and a total of 202 Section 8 vouchers in Moore, which is roughly 25% of all rental units. According to the 2016 ACS, 39.3% of households are at 80% or below FMI. This shows there is still a need in affordable housing units within Moore, especially for households that are at 30% or below MFI.

Discussion

Overall, the City of Moore has an oversupply of housing units. However, there is still a great need for affordable housing units.

MA-15 Housing Market Analysis: Cost of Housing - 91.210(a)

Introduction

The City of Moore lacks sufficient quality affordable housing for its low and moderate income citizens. The information presented below demonstrates the rapid increase in housing costs both owner and renter since 2009.

Cost of Housing

	Base Year: 2009	Most Recent Year: 2015	% Change
Median Home Value	105,500	124,100	18%
Median Contract Rent	621	704	13%

Table 29 - Cost of Housing

Data Source: 2005-2009 ACS (Base Year), 2011-2015 ACS (Most Recent Year)

Rent Paid	Number	%
Less than \$500	1,335	21.6%
\$500-999	4,020	65.2%
\$1,000-1,499	690	11.2%
\$1,500-1,999	135	2.2%
\$2,000 or more	0	0.0%
Total	6,180	100.2%

Table 30 - Rent Paid

Data Source: 2011-2015 ACS

Housing Affordability

% Units affordable to Households earning	Renter	Owner
30% HAMFI	255	No Data
50% HAMFI	1,245	1,345
80% HAMFI	3,700	3,780
100% HAMFI	No Data	5,919
Total	5,200	11,044

Table 31 - Housing Affordability

Data Source: 2011-2015 CHAS

Monthly Rent

Monthly Rent (\$)	Efficiency (no bedroom)	1 Bedroom	2 Bedroom	3 Bedroom	4 Bedroom
Fair Market Rent	0	0	0	0	0
High HOME Rent	0	0	0	0	0
Low HOME Rent	0	0	0	0	0

Table 32 - Monthly Rent

Data Source Comments:

Is there sufficient housing for households at all income levels?

There is currently no sufficient housing for households 0 to 30% AMI. There is also a shortage for remaining low income levels when considering quality, energy efficiency, universal design, location to amenities, and cost burden. The question is not necessarily the availability of housing, it is the affordability of the available housing.

How is affordability of housing likely to change considering changes to home values and/or rents?

According to the data presented, median home values have substantially increased since 2009. These increases are expected to continue in the near future given the availability of historically low mortgage interest rates.

How do HOME rents / Fair Market Rent compare to Area Median Rent? How might this impact your strategy to produce or preserve affordable housing?

N/A, Moore does not receive HOME funds.

Discussion

Moore has a significant housing stock. However, a large portion of this housing stock is fairly new. Since the year 2000, Moore has seen a huge increase in new residential homes built. Not only were new homes being built on newly developed land, but homes were having to be rebuilt. Since the year 2000, Moore has been a victim to six tornadoes causing numerous houses to be rebuilt. Tornadoes, eliminating older houses that could be affordable, produce new houses. New houses bring higher values, which bring higher purchase prices.

MA-20 Housing Market Analysis: Condition of Housing – 91.210(a) Introduction

The condition of housing units is highly correlated to the income of the household residing within those housing units. In Moore, 81% of owner-occupied housing units and 60% of renter occupied housing units have no housing problems reported. Four conditions are represented as housing problems, including lack of complete kitchen facilities, lack of complete plumbing facilities, more than one person per room, and cost burden (paying more than 30% of household income on housing expenses). The data show that 18% of owner households and 38% of renter households have one housing problem or condition. Presumably, this one housing problem is most likely either cost burden or substandard housing, with the latter more likely for renter housing than for owner housing.

Forty one percent of owner-occupied housing and 49% of renter-occupied housing was built prior to 1980, making those units' potential sources of lead-based paint contamination. While not all will have lead-based paint, the age of the units suggests that at one time lead-based paint may have been used on the unit and provides a potential hazard, particularly for households with children present. Over 6,335 units in Moore were built before 1980 and have children present in the household. It is reasonable to assume that a large number of these households are lower income households due to the fact that older housing stock is often filtered down through the income categories to the lowest income households.

Definitions

The City of Moore utilizes HUD's definition of "substandard condition" as described in the Housing Quality Standards, which states, "Units are in substandard condition when, while they may be structurally sound, they do not provide safe and adequate shelter, and in their present condition endanger the health, safety, or well-being of the occupants." The City of Moore defines a "substandard condition but suitable for rehabilitation" if the residence does not meet the criteria of the International Property Maintenance Code.

Condition of Units

Condition of Units	Owner-	Occupied	Renter	-Occupied
	Number	%	Number	%
With one selected Condition	2,825	18%	2,350	38%
With two selected Conditions	70	0%	100	2%
With three selected Conditions	10	0%	0	0%
With four selected Conditions	0	0%	0	0%
No selected Conditions	12,685	81%	3,720	60%
Total	15,590	99%	6,170	100%

Table 33 - Condition of Units

Data Source: 2011-2015 ACS

Year Unit Built

Year Unit Built	Owner-0	Occupied	Renter-Occupied		
	Number	%	Number	%	
2000 or later	5,125	33%	1,495	24%	
1980-1999	4,125	26%	1,660	27%	
1950-1979	6,130	39%	2,930	47%	
Before 1950	205	1%	80	1%	
Total	15,585	99%	6,165	99%	

Table 34 - Year Unit Built

Data Source: 2011-2015 CHAS

Risk of Lead-Based Paint Hazard

Risk of Lead-Based Paint Hazard	Owner-Occupied		Renter-Occupied	
	Number %		Number	%
Total Number of Units Built Before 1980	6,335	41%	3,010	49%
Housing Units build before 1980 with children present	2,985	19%	2,225	36%

Table 35 - Risk of Lead-Based Paint

Data Source: 2011-2015 ACS (Total Units) 2011-2015 CHAS (Units with Children present)

Vacant Units

	Suitable for Rehabilitation	Not Suitable for Rehabilitation	Total
Vacant Units	0	0	0
Abandoned Vacant Units	0	0	0
REO Properties	0	0	0
Abandoned REO Properties	0	0	0

Table 36 - Vacant Units

Data Source: 2005-2009 CHAS

Need for Owner and Rental Rehabilitation

Moore's housing inventory is relatively young with 50% of houses built after 1979. Because of the continuous housing development in Moore, older neighborhoods are becoming predominantly rental properties. The City of Moore launched a homeowner housing rehabilitation program, funded with CDBG-DR funds, in 2015 for those who received damage from the 2013 tornado. Moore used this program as a way to assess the need of city-wide rehabilitation program. Although the city did not receive many applications, there were many inquiries about the program. The city believes a housing rehabilitation program may be successful city-wide in the future.

Estimated Number of Housing Units Occupied by Low or Moderate Income Families with LBP Hazards

Forty one percent of owner occupied units and 49% of renter occupied units were built before 1980 placing these units at higher risk of lead based paint. It is reasonable to assume that a large number of these households are lower income households due to the fact that older housing stock is often filtered down through the income categories to the lowest income households.

Discussion

The City of Moore will continue researching the need of a housing rehabilitation program as well as ways to fund a program. A rehabilitation program could be useful for the older neighborhoods throughout the city.

MA-25 Public and Assisted Housing – 91.210(b)

Introduction

The City of Moore currently has no public housing. According to Moore's Analysis of Impediments to Fair Housing (2020), there are currently 202 Section 8 vouchers and 248 households on the waiting list for Section 8 vouchers.

Totals Number of Units

Program Type									
	Certificate	Mod-	Public	Vouchers					
		Rehab	Housing	Total	Project -	Tenant -	Specia	l Purpose Vou	her
					based	based	Veterans Affairs Supportive Housing	Family Unification Program	Disabled *
# of units vouchers									
available	0	44		10,502	0	10,502	53	0	0
# of									
accessible									
units									
*includes Nen	*includes Non-Elderly Disabled Mainstream One-Vear Mainstream Eive-year and Nursing Home Transition								

includes Non-Elderly Disabled, Mainstream One-Year, Mainstream Five-year, and Nursing Home Transition:

Table 37 – Total Number of Units by Program Type

PIC (PIH Information Center)

Source:

Describe the supply of public housing developments:

Describe the number and physical condition of public housing units in the jurisdiction, including those that are participating in an approved Public Housing Agency Plan:

City of Moore does not have a public housing authority or any public housing units.

Public Housing Condition

Public Housing Development	Average Inspection Score

Table 38 - Public Housing Condition

Describe the restoration and revitalization needs of public housing units in the jurisdiction:

N/A

Describe the public housing agency's strategy for improving the living environment of lowand moderate-income families residing in public housing:

N/A

Discussion:

City of Moore does not have a public housing authority or any public housing units.

MA-30 Homeless Facilities and Services - 91.210(c)

Introduction

Multiple agencies in Cleveland County have a hand in providing housing and services to those persons experiencing homelessness. Cleveland County has one year round general occupancy emergency shelter. Several other providers have individual units available for emergency shelter purposes and access to limited motel youchers.

Facilities and Housing Targeted to Homeless Households

	Emergency S	Shelter Beds	Transitional Housing Beds		nt Supportive ing Beds
	Year Round Beds (Current & New)	Voucher / Seasonal / Overflow Beds	Current & New	Current & New	Under Development
Households with					
Adult(s) and Child(ren)	64	60	34	38	0
Households with Only					
Adults	36	60	23	53	0
Chronically Homeless					
Households	75	60	23	53	0
Veterans	0	0	2	0	0
Unaccompanied Youth	19	0	0	19	0

Table 39 - Facilities and Housing Targeted to Homeless Households

Data Source Comments:

Cleveland County Continuum of Care

Describe mainstream services, such as health, mental health, and employment services to the extent those services are use to complement services targeted to homeless persons

Norman, which is the county seat of Cleveland County, is a community rich in social services, and many work with homeless providers to coordinate service delivery in the community. The main way these agencies complement those working with homeless persons is by participation in the Cleveland County Continuum of Care and particularly the One Vision One Voice Initiative. There are multiple services offered through local agencies to assist those experiencing homelessness and coordination of these services is essential. Many of these agencies are represented on the CoC and the vast majority report on a regular basis to the body. The Norman Workforce Center operates as a single point of entry to a network of employment, training, and educational programs in Cleveland County. The Norman Workforce Center helps employers to find skilled workers and helps career seekers access the tools needed to manage their careers through high quality information services.

Emmaus Baptist Church located just outside of Moore city limits in Oklahoma City has coordinated with Moore's Community Police Officers to provide transportation services to shelter or other services in Norman. They also provide motel rooms to families that have children. The Moore Police Department sends the church information on any homeless individual that has been reported. They are working with the CoC to establish a successful program on providing what Moore's homeless population truly needs.

List and describe services and facilities that meet the needs of homeless persons, particularly chronically homeless individuals and families, families with children, veterans and their families, and unaccompanied youth. If the services and facilities are listed on screen SP-40 Institutional Delivery Structure or screen MA-35 Special Needs Facilities and Services, describe how these facilities and services specifically address the needs of these populations.

The Central Oklahoma Community Mental Health Center provides case management and referral services to those unsheltered homeless and actively participates in the Coordinated Case Management efforts as well as the social work staff at Griffin Memorial Hospital. It is this collaboration that has recently been expanded with the implementation of the Coordinated Case Management process in the efforts towards the elimination of chronic and veteran homelessness. In February 2018, the Cleveland County Continuum of Care reached Functional Zero for Veterans and have maintained this status since.

The Salvation Army is the only year-around general occupancy emergency shelter located in Cleveland County. A recent rehabilitation allowed for an increase of capacity but as a whole the community is underserved with emergency shelter beds. As stated previously, the Women's Resource Center operates a domestic violence shelter and a seasonal emergency shelter is operated by Food and Shelter. The scarce resource of dedicated beds for family emergency shelter is supplemented with motel vouchers from multiple funding sources and primarily administered by Food and Shelter. Catholic Charities operates a day shelter for women at their facility as well as provide support for permanent housing. The Coordinated Case Management Committee works directly with the client to provide a wrap-around approach to both housing and the barriers that may keep them from maintaining a permanent residence. In addition, 86 beds of Permanent Supportive Housing are funded by the Continuum of Care Program.

MA-35 Special Needs Facilities and Services – 91.210(d)

Introduction

Several agencies in the Cleveland County community have a hand in providing special needs services and facilities. The questions below take a look at what is available in the community, how the Consolidated Plan and the Consolidated Planning process fit into that sector, and what the community sees as challenges in providing effective and efficient services to the special needs population in times of reduced funding.

Including the elderly, frail elderly, persons with disabilities (mental, physical, developmental), persons with alcohol or other drug addictions, persons with HIV/AIDS and their families, public housing residents and any other categories the jurisdiction may specify, and describe their supportive housing needs

Other population groups, who are not homeless, have specific housing needs beyond the affordability problems discussed in the previous sections. This section discusses the housing and support services needs of the elderly, frail elderly, persons with severe mental illness, persons with physical disabilities, substance abusers, and persons with HIV and AIDS.

Central Oklahoma Community Mental Health Center is a licensed, comprehensive mental health facility that provides community support services for those who are diagnosed with Severe and Persistent Mental Illness (SPMI). The staff includes the homeless outreach team, who helps to provide housing services to the homeless population, as well as offering staff, which include social workers, nurses, case managers, psychiatrists, and therapists.

Transition House, Inc. provides a Transitional Housing Program and drop-in center for persons diagnosed and recovering from mental illness and/or substance abuse.

ABLE, Inc. offers group homes for adults with severe developmental disabilities. The group home offers a structured peer support environment that allows for the individual to remain in mainstream housing.

Progressive Independence, Inc. is an Independent Living Center working with those with physical disabilities through case management, housing assistance, accessibility improvements, and other items.

Aging Services provides one hot meal a day to homebound seniors.

The Work Activity Center provides a place of employment for developmently disabled adults.

Describe programs for ensuring that persons returning from mental and physical health institutions receive appropriate supportive housing

Cleveland County is lacking in Permanent Supportive Housing (PSH) beds, and this is something the community recognizes and has taken steps to add more beds to the inventory. Each year the Continuum of Care Grant Inventory is evaluated and Supportive Service and Transitional Housing (TH) Projects have

been reprogrammed into PSH as warranted. Two programs in Norman voluntarily reprogrammed into PSH from TH once they evaluated the program effectiveness of PSH.

Specify the activities that the jurisdiction plans to undertake during the next year to address the housing and supportive services needs identified in accordance with 91.215(e) with respect to persons who are not homeless but have other special needs. Link to one-year goals. 91.315(e)

The City of Moore has always placed assistance for the elderly has a high priority and need. The City provides transportation services for the elderly for errand running and doctor appointments. Moore will fund home delivered meals for home bound seniors. Home delivered meals are an extreme necessity during the coronavirus pandemic. Most elderly and all frail elderly are currently quarantined as they are extremely susceptible to catching the virus. The demand for home delivered meals has increased substantially due to the pandemic.

For entitlement/consortia grantees: Specify the activities that the jurisdiction plans to undertake during the next year to address the housing and supportive services needs identified in accordance with 91.215(e) with respect to persons who are not homeless but have other special needs. Link to one-year goals. (91.220(2))

The City of Moore has always placed assistance for the elderly has a high priority and need. The City provides transportation services for the elderly for errand running and doctor appointments. Moore will fund home delivered meals for home bound seniors. Home delivered meals are an extreme necessity during the coronavirus pandemic. Most elderly and all frail elderly are currently quarantined as they are extremely susceptible to catching the virus. The demand for home delivered meals has increased substantially due to the pandemic.

MA-40 Barriers to Affordable Housing – 91.210(e)

Negative Effects of Public Policies on Affordable Housing and Residential Investment

A review of the City of Moore housing policy indicates there are no institutional barriers to obtain affordable housing. In 2014, The City of Moore implemented a new building code that requires roof sheathing, hurricane clips or framing anchors, continuous plywood bracing and wind-resistant garage doors. With these requirements, homes will be able to withstand 135 mph winds. The new requirements did not significantly increase the construction of a house.

MA-45 Non-Housing Community Development Assets – 91.215 (f)

Introduction

Moore has a well-developed economic base that provides a significant level of employment opportunities. The public school system, retail trade, and arts, entertainment, accommodations sectors provide a significant number of jobs to the area. Moore Public Schools is one of the largest school systems in the state which contributes to it being one of the biggest employers in Moore. The City of Moore has grown substantially in the last ten years in terms of retail services. Because of the economic boom that Moore has seen, the retail trade is another huge contributor to employment. Moore is a fairly educated community with over 37% of the population over the age of 25 obtaining a college degree. Only 8.7% of the population aged 25 and over have educational experience that did not result in at least a high school diploma.

Economic Development Market Analysis

Business Activity

Business by Sector	Number of Workers	Number of Jobs	Share of Workers %	Share of Jobs %	Jobs less workers %
Agriculture, Mining, Oil & Gas Extraction	771	28	4	0	-4
Arts, Entertainment, Accommodations	2,934	2,648	15	22	7
Construction	1,325	1,637	7	14	7
Education and Health Care Services	3,253	1,279	17	11	-6
Finance, Insurance, and Real Estate	1,363	602	7	5	-2
Information	463	332	2	3	1
Manufacturing	1,795	833	9	7	-2
Other Services	651	378	3	3	0
Professional, Scientific, Management					
Services	1,762	705	9	6	-3
Public Administration	0	0	0	0	0
Retail Trade	3,157	2,524	16	21	5
Transportation and Warehousing	897	256	5	2	-3
Wholesale Trade	1,235	882	6	7	1
Total	19,606	12,104			

Table 40 - Business Activity

Data 2011-2015 ACS (Workers), 2015 Longitudinal Employer-Household Dynamics (Jobs)

Source:

Labor Force

Total Population in the Civilian Labor Force	31,510
Civilian Employed Population 16 years and	
over	29,980
Unemployment Rate	4.82
Unemployment Rate for Ages 16-24	27.54
Unemployment Rate for Ages 25-65	2.54

Table 41 - Labor Force

Data Source: 2011-2015 ACS

Occupations by Sector	Number of People
Name and the second financial	C 775
Management, business and financial	6,775
Farming, fisheries and forestry occupations	1,410
Service	3,015
Sales and office	8,605
Construction, extraction, maintenance and	
repair	3,000
Production, transportation and material	
moving	1,730

Table 42 – Occupations by Sector

Data Source: 2011-2015 ACS

Travel Time

Travel Time	Number	Percentage
< 30 Minutes	21,100	72%
30-59 Minutes	7,460	25%
60 or More Minutes	900	3%
Total	29,460	100%

Table 43 - Travel Time

Data Source: 2011-2015 ACS

Education:

Educational Attainment by Employment Status (Population 16 and Older)

Educational Attainment	In Labo		
	Civilian Employed Unemployed		Not in Labor
			Force
Less than high school graduate	1,195	175	1,065
High school graduate (includes			
equivalency)	7,445	160	2,110
Some college or Associate's degree	9,325	295	2,190
Bachelor's degree or higher	6,555	180	740

Table 44 - Educational Attainment by Employment Status

Data Source: 2011-2015 ACS

Educational Attainment by Age

	Age				
	18-24 yrs	25-34 yrs	35-44 yrs	45-65 yrs	65+ yrs
Less than 9th grade	25	135	205	345	340
9th to 12th grade, no diploma	680	380	500	870	620
High school graduate, GED, or					
alternative	2,030	2,580	2,055	5,075	1,980
Some college, no degree	2,255	3,275	1,995	3,765	1,610
Associate's degree	290	1,215	840	1,000	350
Bachelor's degree	370	2,520	1,115	1,825	605
Graduate or professional degree	12	690	640	860	300

Table 45 - Educational Attainment by Age

Data Source: 2011-2015 ACS

Educational Attainment – Median Earnings in the Past 12 Months

Educational Attainment	Median Earnings in the Past 12 Months
Less than high school graduate	23,454
High school graduate (includes equivalency)	31,395
Some college or Associate's degree	35,115
Bachelor's degree	42,753
Graduate or professional degree	60,280

Table 46 - Median Earnings in the Past 12 Months

Data Source: 2011-2015 ACS

Based on the Business Activity table above, what are the major employment sectors within your jurisdiction?

Based on the Business Activity table above, the top three major employment sectors are:

- 1. Education and health care services.
- 2. Retail trade
- 3. Arts, Entertainment, Accommodations

Describe the workforce and infrastructure needs of the business community:

One of the identified needs for the workforce and infrastructure for the business community is affordable housing. Although retail trade is one of the biggest employment sectors in Moore, there is not near enough workforce housing to support this workforce. As previously stated, Moore does not have a good stock of affordable housing.

Another identified need for the workforce and infrastructure for the business community is transportation. The City of Moore does not currently have public transportation. This makes it extremely difficult for those employed in the retail trade, or any other sector, who do not have their own vehicles to get to work. Residents have to resort to walking to work and depending on rides from family members or friends. Affordable housing may not be close enough to the employers making it difficult to walk to work.

Describe any major changes that may have an economic impact, such as planned local or regional public or private sector investments or initiatives that have affected or may affect job and business growth opportunities during the planning period. Describe any needs for workforce development, business support or infrastructure these changes may create.

Moore has become somewhat of an epicenter for retail, with constant new land development along SW 19th Street and Telephone Road. There is a big box retailer in development stages that will bring around 300 retail jobs to Moore. As development continues along SW 19th Street, more retail jobs will come available. The development along Telephone Road is bringing health care service jobs to Moore. There are several new doctor offices and an urgent care that has recently opened up. It is anticipated that as land is developed in this area, more heath care jobs will be created.

However, there has been a loss of jobs due to the coronavirus pandemic. As of the time of this report, two big employers have closed its doors due to the pandemic. This is a loss of roughly 165 jobs. Because of the city wide emergency proclamation and the State's emergency executive order, many businesses had to shut down for an entire month or longer. It is still unclear at this time if all businesses will recover. The City anticipates Moore maintaining the number of jobs it currently has. It is anticipated that some businesses will close while new ones open up.

Consolidated Plan MOORE 68

The City of Moore has invested some if its CDBG-DR funds in an affordable housing development. This development will help reach two goals for the city. The first is replacing affordable housing that was lost in the May 2013 tornado. The tornado destroyed a significant amount of affordable housing units, and the owners of those units did not rebuild. The second is providing workforce housing. Because most of the jobs available in Moore are retail trade, these jobs are lower paying. It is necessary to have available housing that matches the job market. The housing development is located in the heart of the largest portion of the retail businesses. This location will make it easy for residents of the affordable housing development to commute to work whether it be by driving or by walking.

How do the skills and education of the current workforce correspond to employment opportunities in the jurisdiction?

Most of Moore's workforce has a high school diploma, with a good portion having some college. This does reflect the majority of the employment opportunities in Moore. Two of the biggest employment sectors are the retail trade and arts, entertainment, and accommodations. About a quarter of Moore's population has a college degree. Most of the college educated population travels outside of Moore to work to nearby Norman or Oklahoma City. Moore Public Schools is a huge employer that employs both high school graduates and college graduates.

Describe any current workforce training initiatives, including those supported by Workforce Investment Boards, community colleges and other organizations. Describe how these efforts will support the jurisdiction's Consolidated Plan.

The Moore-Norman Technology Center has two locations that are right outside Moore city limits. One just to the south and one just to the west. Moore-Norman Technology Center offers over 2,500 training and development courses per year. Their programs run anywhere from 2-4 years. Some of the course categories are health training, human resources, information technology, small business management, and leadership training.

Platt College is a trade school that has a campus in Moore located across the street from one of the high school. They offer programs in healthcare and wellness, culinary, and skilled trades.

Does your jurisdiction participate in a Comprehensive Economic Development Strategy (CEDS)?

No

If so, what economic development initiatives are you undertaking that may be coordinated with the Consolidated Plan? If not, describe other local/regional plans or initiatives that impact economic growth.

N/A

Discussion

Although a quarter of the population has a college degree, most of this population commutes outside of Moore for work. Most employment opportunities include the retail trade, benefiting the majority of Moore's workforce who have a high school diploma.

MA-50 Needs and Market Analysis Discussion

Are there areas where households with multiple housing problems are concentrated? (include a definition of "concentration")

According to the 2020 Analysis of Impediments, the areas with the highest percentages of households experiencing multiple housing problems cluster around publicly-supported housing programs and Section 8 Voucher units in Moore, with these neighborhoods seeing over 30% of their households having housing problems.

Are there any areas in the jurisdiction where racial or ethnic minorities or low-income families are concentrated? (include a definition of "concentration")

The 2020 Analysis of Impediments found there to be a concentration of Hispanic population in census tract 2020.05. The census tract is located in the north part of the city, in between NE 12th St and NW 27th Street and in between I-35 and Santa Fe Avenue. It defined concentrations of minority populations as census tracts with non-white populations greater than 150% of the city-wide percentage of the combined minority population.

What are the characteristics of the market in these areas/neighborhoods?

These sections of the community contain older housing stock. Older housing property values begin to decrease making it less attractive to own. Older housing tend to turn into rental properties.

Are there any community assets in these areas/neighborhoods?

Moore has neighborhood schools throughout town, and these schools, along with community buildings, parks, and other facilities bring about a strong sense of neighborhood throughout the City. Many neighborhoods in Moore have active neighborhood associations.

Are there other strategic opportunities in any of these areas?

There are around 10 neighborhoods, located in low-moderate income census tracts that are eligible to receive CDBG funds for specific infrastructure improvements. Because Moore receives a smaller amount of funds, the City focuses on infrastructure improvements in these neighborhoods. However, the City would like to partner with a nonprofit agency to provide a housing rehabilitation program in the future.

MA-60 Broadband Needs of Housing occupied by Low- and Moderate-Income Households - 91.210(a)(4), 91.310(a)(2)

Describe the need for broadband wiring and connections for households, including low- and moderate-income households and neighborhoods.

Currently access to multiple broadband services are readily available for the urban area of Moore. While access is available city-wide, the cost can be prohibitive for low and moderate income households. The Station Recreation Center and the Moore Public Library provides free public access. Both are centrally located in the city, making commuting to these places easy for anyone.

Describe the need for increased competition by having more than one broadband Internet service provider serve the jurisdiction.

Broadband is available for the entire city. There are several internet providers in Moore.

MA-65 Hazard Mitigation - 91.210(a)(5), 91.310(a)(3)

Describe the jurisdiction's increased natural hazard risks associated with climate change.

The City of Moore recently updated its Hazard Mitigation Plan. It has identified the following natural hazards: dam failure, drought, earthquake, extreme heat, flooding, hail, high winds, lightning, tornado, wildfires, and winter storms. A risk analysis was completed for each hazard that involved evaluating vulnerable assets, describing potential impacts, and estimating losses. The analysis illustrates clearly the greatest risks facing the city. Each hazard was given a Calculated Priority Risk Index (CPRI) rating which includes the following factors: probability, severity, warning time, and duration. The top five hazards that received the highest CPRI score was hail, lightning, tornadoes, extreme heat, and high winds.

Describe the vulnerability to these risks of housing occupied by low- and moderate-income households based on an analysis of data, findings, and methods.

Any one of the identified hazards would be catastrophic to any low to moderate income household. The damage caused by the hazards to not only homes but to vehicles and places of employment would be devastating. In 2014, the City of Moore revised its building code to require new residential construction to be built to withstand 135 mph winds, higher than the area standard of 115 mph. The code also requires hurricane clips, bolts, connecting the frame to the foundation, narrower spaces between roof joists, and more durable garage doors. Most low income census tracts contain houses built prior to 1970 so the new building code would not apply to the majority of low income houses. Most low income households are renters and more than likely do not have insurance due to the affordability. Most older houses do not have a mortgage, resulting in some households not having homeowner insurance. If any of the hazards were to severely damage or destroy the home, renters would be left without a home. If vehicles get destroyed or severely damaged, commuting to work could become extremely burdensome. Most low income individuals work by the hour and do not receive paid time off. If a place of employment receives severe damage or is destroyed, that employee is now out of a job. Any natural hazards could bring many catastrophic setbacks for low to moderate income families.

Strategic Plan

SP-05 Overview

Strategic Plan Overview

Moore is a diverse and multifaceted city that provides many of the amenities of a large metropolitan area, while still maintaining a strong sense of community. Located in central Oklahoma, Moore is just a few minutes south of Oklahoma City, the state capital. Moore offers a wide range of cultural experiences and many educational centers including Moore/Norman Vo-tech and Randall University. As of the 2016 American Community Survey, Moore has a population of 59,501, close to 25% were members of minority groups. According to the same survey, the median income of households in Moore was \$60,474 and 9.7% of individuals were in poverty. According to 2015 HUD data, there were 21,760 households in Moore, and the percentage of households who earn less than 80% of the area median income and are therefore classified as low-or moderate-income by HUD, was 17%. CDBG funds will be targeted toward these low and moderate income neighborhoods or toward activities that benefit all residents of the city who are low or moderate income.

The Strategic Plan lays out the direction the City intends to take in the distribution of the Community Development Block Grant funding for the 2020-2024 planning period. The priorities listed were determined through consultation with citizens, service providers and other City of Moore departments. Some of the programs will be targeted to individual households who qualify for the programs according to their income status (individual or direct benefit). Other programs are directed towards particular areas within Moore where the median income groups involved meets the HUD standards for area benefit. This standard states that the median household income of 51% of households in the area is at or below 80% of MFI.

SP-10 Geographic Priorities – 91.215 (a)(1)

Geographic Area

Table 47 - Geographic Priority Areas

1	Area Name:	Armstrong
	Area Type:	Local Target area
	Other Target Area Description:	
	HUD Approval Date:	
	% of Low/ Mod:	
	Revital Type:	Comprehensive
	Other Revital Description:	
	Identify the neighborhood boundaries for this target area.	Armstrong Addition: Located south of Main Street including McKittrick Dr, Barbour St, Woods Ave, Armstrong Street
	Include specific housing and commercial characteristics of this target area.	Houses built in the 1950s, across the street from the senior center and Kiwanis Park.
	How did your consultation and citizen participation process help you to identify this neighborhood as a target area?	
	Identify the needs in this target area.	Water/Sewer/Street/Sidewalks/Drainage
	What are the opportunities for improvement in this target area?	
	Are there barriers to improvement in this target area?	No
2	Area Name:	CRESTMOORE
	Area Type:	Local Target area
	Other Target Area Description:	
	HUD Approval Date:	
	% of Low/ Mod:	
	Revital Type:	Comprehensive
	Other Revital Description:	

	Identify the neighborhood boundaries for this target area.	Crestmoore Addition: Located south of SE 12th street and west of Eastern Avenue. Western boundary: Parkside Dr/Messenger Lane, Eastern Boundary: Eastern Avenue, Northern Boundary: SE 12th St, Southern Boundary: Highlander Drive
	Include specific housing and commercial characteristics of this target area.	Residential houses built in the 1960s.
	How did your consultation and citizen participation process help you to identify this neighborhood as a target area?	
	Identify the needs in this target area.	Water/Sewer/Street/Sidewalks/Drainage
	What are the opportunities for improvement in this target area?	
	Are there barriers to improvement in this target area?	No
3	Area Name:	City Wide
	Area Type:	
	Other Target Area Description:	
	HUD Approval Date:	
	% of Low/ Mod:	
	Revital Type:	Other
	Other Revital Description:	Public services
	Identify the neighborhood boundaries for this target area.	
	Include specific housing and commercial characteristics of this target area.	
	How did your consultation and citizen participation process help you to identify this neighborhood as a target area?	
	Identify the needs in this target area.	

	What are the opportunities for improvement in this target area?	
	Are there barriers to improvement in this target area?	
4	Area Name:	Kings Manor
	Area Type:	Local Target area
	Other Target Area Description:	
	HUD Approval Date:	
	% of Low/ Mod:	
	Revital Type:	Comprehensive
	Other Revital Description:	
	Identify the neighborhood boundaries for this target area.	Kings Manor Addition/The Curve: Located west of Telephone Road and north of SW 19th St. Northern Boundary: SW 6th St, Western Boundary: Dreessen Dr., Southern Boundary: SW 19th St, Eastern Boundary: I-35
	Include specific housing and commercial characteristics of this target area.	Single Family Homes, affordable housing development
	How did your consultation and citizen participation process help you to identify this neighborhood as a target area?	
	Identify the needs in this target area.	Water/Sewer/Street/Sidewalks/Drainage
	What are the opportunities for improvement in this target area?	
	Are there barriers to improvement in this target area?	No
5	Area Name:	Lockhoma Estates
	Area Type:	Local Target area
	Other Target Area Description:	
	HUD Approval Date:	
	% of Low/ Mod:	
	Revital Type:	Comprehensive
	Other Revital Description:	

	Identify the neighborhood	Lockhoma Estates: located North of NW 27th St and East
	boundaries for this target area.	of I-35. Northern Boundary: NW 35th St, Western Boundary: Santa Fe Ave, Southern Boundary NW 27th
		St, Eastern Boundary: I-35
	Include specific housing and	Single Family homes built in the 1950s
	commercial characteristics of this	Single Furnity Hornes Built in the 19903
	target area.	
	How did your consultation and	
	citizen participation process help you	
	to identify this neighborhood as a	
	target area?	
	Identify the needs in this target area.	Water/Sewer/Street/Sidewalks/Drainage
What are the opportunities for		
	improvement in this target area?	
	Are there barriers to improvement in	No
6	this target area?	
6	Area Name:	Old Town/High School Addition
	Area Type:	Local Target area
	Other Target Area Description:	
	HUD Approval Date:	
	% of Low/ Mod:	
	Revital Type:	Comprehensive
	Other Revital Description:	
	Identify the neighborhood	Old Town: Northern Boundary: NE 12th St, Western
	boundaries for this target area.	Boundary: I-35, Southern Boundary: SW 4th St, Eastern
		Boundary: Railroad Tracks
	Include specific housing and	Houses built in the 1950s and locally owned businesses.
	commercial characteristics of this	
	target area.	
	How did your consultation and	
	citizen participation process help you	
	to identify this neighborhood as a target area?	
	Identify the needs in this target area.	Water/Sewer/Street/Sidewalks/Drainage
	rachary the necas in this target area.	water, sewer, street, side walks, brailiage

	What are the opportunities for improvement in this target area?	
	Are there barriers to improvement in this target area?	No
7	Area Name:	Regency Park
	Area Type:	Local Target area
	Other Target Area Description:	
	HUD Approval Date:	
	% of Low/ Mod:	
	Revital Type:	Comprehensive
	Other Revital Description:	
	Identify the neighborhood boundaries for this target area.	Regency Park Neighborhood: Northern Boundary: NW 12th St, Western Boundary: Santa Fe Ave, Southern Boundary: NW 23td St, Eastern Boundary: N Janeway Ave
	Include specific housing and commercial characteristics of this target area.	Housing built in the 1960s.
	How did your consultation and citizen participation process help you to identify this neighborhood as a target area?	
	Identify the needs in this target area.	Water/Sewer/Street/Sidewalks/Drainage
	What are the opportunities for improvement in this target area?	
	Are there barriers to improvement in this target area?	No
8	Area Name:	Skyview Terrace/Newmoore
	Агеа Туре:	Local Target area
	Other Target Area Description:	
	HUD Approval Date:	
	% of Low/ Mod:	
	Revital Type:	Comprehensive
	Other Revital Description:	

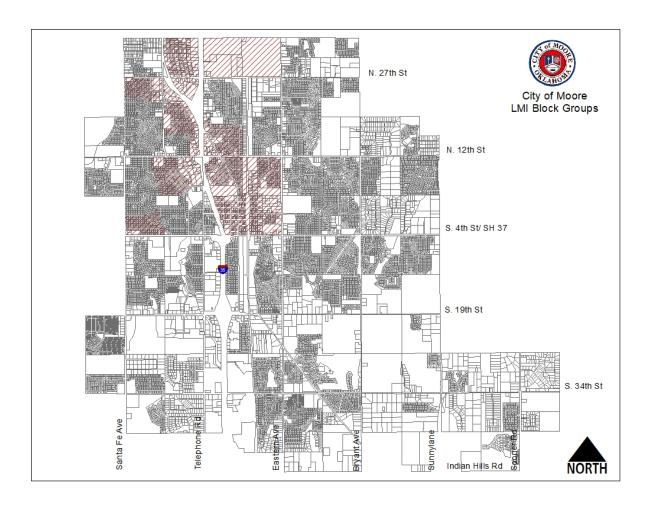
	Identify the neighborhood boundaries for this target area.	Northmoore and Skyview Terrace Neighborhoods: Northern Boundary: NW 27th St, Western Boundary N Janeway Ave, Southern Boundary: NW 12th St, Eastern Boundary: I-35
	Include specific housing and commercial characteristics of this target area.	Housing built in the 1960s, commercial property/industrial property.
	How did your consultation and citizen participation process help you to identify this neighborhood as a target area?	
	Identify the needs in this target area.	Water/Sewer/Street/Sidewalks/Drainage
	What are the opportunities for improvement in this target area?	
	Are there barriers to improvement in this target area?	No
9	Area Name:	Southgate
	Area Type:	Local Target area
	Other Target Area Description:	
	HUD Approval Date:	
	% of Low/ Mod:	
	Revital Type:	Comprehensive
	Other Revital Description:	
	Identify the neighborhood boundaries for this target area.	Southgate Neighborhood: Northern Boundary NW 12th St, Western Boundary: N. Norman Ave, Southern Boundary, NW 5th St, Eastern Boundary: I-35
		Southgate South: Norther Boundary: SW 1st St, Western Boundary: Santa Fe Ave, Southern Boundary: SW 4th St, Eastern Boundary: S Norman Ave
	Include specific housing and commercial characteristics of this target area.	Single family homes, and multi- housing units built in the 1960s.

	How did your consultation and citizen participation process help you to identify this neighborhood as a target area?	
	Identify the needs in this target area.	Water/Sewer/Street/Sidewalks/Drainage
	What are the opportunities for improvement in this target area?	
	Are there barriers to improvement in this target area?	No
10	Area Name:	Sunnylane Acres
	Area Type:	Local Target area
	Other Target Area Description:	
	HUD Approval Date:	
	% of Low/ Mod:	
	Revital Type:	Comprehensive
	Other Revital Description:	
	Identify the neighborhood boundaries for this target area.	Sunnylane Acres: Northern Boundary: Regina St, Western Boundary: Atalon Dr, Southern Boundary: NE 12th St, Eastern Boundary: Sunnylane
	Include specific housing and commercial characteristics of this target area.	Residential properties
	How did your consultation and citizen participation process help you to identify this neighborhood as a target area?	
	Identify the needs in this target area.	Water/Sewer/Street/Sidewalks/Drainage
	What are the opportunities for improvement in this target area?	
	Are there barriers to improvement in this target area?	No

General Allocation Priorities

Describe the basis for allocating investments geographically within the jurisdiction (or within the EMSA for HOPWA)

The City of Moore will invest a majority of CDBG funds city-wide according to low to moderate income population needs. Investing in affordable housing projects city-wide will also assist the city in affirmatively furthering fair housing and avoiding concentration of low income populations. The City of Moore will target a specific geographic area for infrastructure improvement.



SP-25 Priority Needs - 91.215(a)(2)

Priority Needs

Table 48 – Priority Needs Summary

1	Priority Need Name	Public Improvements and Facilities
	Priority Level	High
	Population	Extremely Low Low Moderate Large Families Families with Children Elderly
	Geographic Areas Affected	CRESTMOORE Southgate Kings Manor Regency Park Armstrong Sunnylane Acres Lockhoma Estates Skyview Terrace/Newmoore Old Town/High School Addition
Associated Community Development Goals Administration/Planning		
	Description	Neighborhood parks and facilities, recreational facilities, drainage improvements, water line improvements, sewer line improvements, street improvements, sidewalks, and landscape.
	Basis for Relative Priority	Consultation with city departments and after analyzing the results of the community needs survery, it was determined public improvements were a high priority.
2	Priority Need Name	Public Services
	Priority Level	High

	Population	Extremely Low
	-	Low
		Moderate
		Large Families
		Families with Children
		Elderly
		Chronic Homelessness
		Individuals
		Families with Children
		Mentally III
		Chronic Substance Abuse
		veterans
		Victims of Domestic Violence
		Unaccompanied Youth
		Elderly
		Frail Elderly
		Persons with Mental Disabilities
		Persons with Physical Disabilities
		Persons with Developmental Disabilities
		Persons with Alcohol or Other Addictions
		Victims of Domestic Violence
	Geographic	
	Areas	
	Affected	
	Associated	Public Services
	Goals	Administration/Planning
	Description	Senior services, youth services, transportation services, crime
	2000	awareness/prevention services, abused/abondoned/neglected children services,
		mental health services, neighborhood cleanups, disability services, battered and
		abused spouse services, employment training services, homeless services, health
		services, and fair housing activities
	Basis for	Moore consulted with surrounding public service agencies who provide services
	Relative	to Moore residents. A community needs survey resulted in a list of services that
	Priority	were high priority. All services that are determined a priority are listed in the
	_	description above.
3	Priority Need	Removal of Architectural Barriers
	Name	
		High
	Priority Level	High

	Donulette:-	Fytromoly Lovy
	Population	Extremely Low Low
		Moderate
		Large Families
		Families with Children
		Elderly
		Elderly
		Frail Elderly
		Persons with Mental Disabilities
		Persons with Physical Disabilities
		Persons with Developmental Disabilities
	Geographic	
	Areas	
	Affected	
	Associated	Community Development
	Goals	Administration/Planning
	Description	The removal of barriers that limit or prevent people with disabilities from
		obtaining goods or services. Barriers include, but are not limited to, parking
		spaces, step(s), round doorknobs, high countertops or tables, and sidewalks.
	Basis for	The results of the community needs survey determined the removal of barriers as
	Relative	a priority.
	Priority	
4	Priority Need	Availability of Affordably Housing Units
	Name	
	Priority Level	High
	Population	Extremely Low
		Low
		Moderate
		Large Families
		Families with Children
		Elderly
	Geographic	Kings Manor
	Areas	
	Affected	
	Associated	Affordable Housing
	Goals	Administration/Planning

	Description	Consistent with nationwide trends, housing costs in Moore have been increasing. Although Moore does not face the affordability crises of many communities, there are many low and moderate income renters in the city who cannot afford to rent an appropriate sized unit for their household. The rental units available in the market that are affordable to renters in this income category are very limited.
	Basis for Relative Priority	After the May 2013 tornado, the City lost a large portion of its affordable housing.
5	Priority Need Name	Housing Rehabilitation
	Priority Level	High
	Population	Extremely Low Low Moderate Large Families Families with Children Elderly
	Geographic Areas Affected	
	Associated Goals	Housing Rehabilitation Administration/Planning
	Description	According to the 2011-2015 CHAS, Moore had 635 low-moderate income homeowner households who paid more than 30% of their incomes in housing expenses and, as such, were cost-burdened. Homeowners who have difficulty making their mortgage payments may be unable to afford to keep up the maintenance on their homes. These households need assistance with repair needs.
	Basis for Relative Priority	The City ran a housing rehabilitation program after the 2013 tornado, however, it was limited to only the disaster area. The City saw a need for a potential program city wide.
6	Priority Need Name	Code Enforcement
	Priority Level	High

	Population	Extremely Low Low Moderate
	Geographic Areas Affected	CRESTMOORE Southgate Kings Manor Regency Park Armstrong Sunnylane Acres Lockhoma Estates Skyview Terrace/Newmoore Old Town/High School Addition
	Associated Goals	Community Development Administration/Planning Neighborhood clospups, and other code enforcement activities
	Description Basis for Relative Priority	Neighborhood cleanups, and other code enforcement activities. The results of the community need survey indicated that code enforcement is a priority.

Narrative (Optional)

Public Facilities and Improvements, Public Services, Removal of Architectural Barriers, Direct Homeownership Assistance, Code Enforcement, and Planning have all been assigned as a high priority level. The participants of the community needs survey expressed their priority needs were within these categories. The CDBG Advisory Committee also listed these needs as a high priority for the community.

SP-30 Influence of Market Conditions – 91.215 (b)

Influence of Market Conditions

Affordable	Market Characteristics that will influence
Housing Type	the use of funds available for housing type
Tenant Based	The City of Moore does not a TBRA program. Market conditions that could
Rental Assistance	influence the use of a TBRA consists of rents being asked for rental property. If
(TBRA)	the rents are too high, the rental assistance might not be enough to allow
	clients to lease the units, even if the landlord is willing. Because the median
	income is higher in Moore compared to Cleveland County's median income,
	rents tend to be higher.
TBRA for Non-	Not applicable. The City of Moore does not have a TBRA program. There are
Homeless Special	several other programs in the community that provide vouchers to veterans,
Needs	however these are state and CoC funded programs.
New Unit	CDBG-DR funds are subsidizing an affordable housing development. This
Production	development will produce 244 new units, 90% of the units will be affordable.
Rehabilitation	Rehabilitation efforts will be targeted to owner occupied units.
Acquisition,	The City of Moore receives a limited amount of funds per year. Funds will not
including	be available for acquisition.
preservation	

Table 49 – Influence of Market Conditions

SP-35 Anticipated Resources - 91.215(a)(4), 91.220(c)(1,2)

Introduction

The priorities and accomplishment goals outlined in this document are based on assumptions about future funding levels for the Consolidated Plan programs. In all cases, the Because these programs are subject to annual Congressional appropriations as well as potential changes in funding distribution formulas or the number of communities eligible to receive entitlement grants, the accomplishment projections and planned activities are subject to change with availability of funding. Supplemental funding that was received as a result of the COVID-19 (CARES Act) was appropriated with the 2019 Program Year and not reflected here.

Anticipated Resources

Program	Source	Uses of Funds	Expected Amount Available Year 1				Expected	Narrative
	of		Annual	Program	Prior Year	Total:	Amount	Description
	Funds		Allocation:	Income:	Resources:	\$	Available	
			\$	\$	\$		Remainder	
							of ConPlan \$	
CDBG	public						·	The City of
	-							Moore will
	federal							continue to
								derive
								strategies
								and priorities
		Acquisition						for
		Admin and						community
		Planning						development
		Economic						cooperatively
		Development						with public
		Housing						and private
		Public						entities as
		Improvements						well as
		Public						community
		Services	340,784	0	2,900	343,684	1,280,000	groups.

Table 50 - Anticipated Resources

Explain how federal funds will leverage those additional resources (private, state and local funds), including a description of how matching requirements will be satisfied

Leveraging funds are used with every project funding through CDBG. During the evaluation and ranking process of each application for funding, the staff and the advisory committee give preference points to projects that have leveraging funds from private, state and local funders. Leveraging funds are considered an important resource by allowing our CDBG funds to accomplish more.

If appropriate, describe publically owned land or property located within the jurisdiction that may be used to address the needs identified in the plan

Public improvements will be made in the CDBG target areas such as water and sewer line replacement, street repair, and sidewalk rehabilitation. Parks and recreational facilities may receive improvements. s.

Discussion

The City of Moore will be completing many public improvement projects throughout the CDBG target areas as well as funding programs for public services.

SP-40 Institutional Delivery Structure – 91.215(k)

Explain the institutional structure through which the jurisdiction will carry out its consolidated plan including private industry, non-profit organizations, and public institutions.

Responsible Entity	Responsible Entity Type	Role	Geographic Area Served
City of Moore	Government		Jurisdiction

Table 51 - Institutional Delivery Structure

Assess of Strengths and Gaps in the Institutional Delivery System

The institutional delivery system in Moore is well coordinated and spans a range of community needs. The City has many years of experience managing and implementing the programs addressed in the Consolidated Plan, as well as working with outside agencies that fill some of the needs as outlined in the Consolidated Plan. The delivery of listed services meets the needs of the homeless persons and additional populations mentioned in this document through the network of agencies in Moore and Norman. There are several organizations that serve homeless persons and there is close coordination between agencies.

Availability of services targeted to homeless persons and persons with HIV and mainstream services

Homelessness Prevention	Available in the	Targeted to	Targeted to People					
Services	Community	Homeless	with HIV					
Homelessness Prevention Services								
Counseling/Advocacy	Χ							
Legal Assistance	X							
Mortgage Assistance	Χ							
Rental Assistance	Х							
Utilities Assistance	Х							
	Street Outreach S	Services						
Law Enforcement	Χ	X						
Mobile Clinics								
Other Street Outreach Services								
	Supportive Ser	vices	•					
Alcohol & Drug Abuse	Χ							
Child Care	Х							
Education	Х							
Employment and Employment								
Training	X							
Healthcare	Х							
HIV/AIDS	Х							

Life Skills	X				
Mental Health Counseling	X				
Transportation	X				
Other					

Table 52 - Homeless Prevention Services Summary

Describe how the service delivery system including, but not limited to, the services listed above meet the needs of homeless persons (particularly chronically homeless individuals and families, families with children, veterans and their families, and unaccompanied youth)

Public Service organizations partner with each other, the City, and mainstream service providers to provide a wide ranging response to the service needs of homeless persons and persons with HIV/AIDS, particularly chronically homeless individuals and families, families with children, veterans and their families, and unaccompanied youth.

Describe the strengths and gaps of the service delivery system for special needs population and persons experiencing homelessness, including, but not limited to, the services listed above

Moore prides itself on a decades-long track record of successful partnerships among public and private sector entities. The Consolidated Plan delivery system is an example of this. Communication and cooperation between the City of Moore and the partner agencies and organizations that administer activities is strong. City of Moore staff has worked closely with the organizations involved in its CDBG program to improve regulatory compliance, monitoring, cooperation and partnerships among agencies, and technical capacity of organizations involved in project delivery. The greatest weakness in the delivery system remains the lack of available funding to support community development, affordable housing and public service activities. It is becoming increasingly difficult to maintain existing levels of activity and nearly impossible to expand services or undertake new activities.

Provide a summary of the strategy for overcoming gaps in the institutional structure and service delivery system for carrying out a strategy to address priority needs

The City of Moore will continue to look at goals and priorities for the CDBG resources that are available. Three general strategies have been identified.

- 1. Work with non-profit organizations to address community needs and provide support to federal and non-federal funding initiatives.
- 2. Work with the private industry to address important issues that inhibit housing and community development efforts.
- 3. Identify opportunities to create private/public partnerships for financing projects so that federal funds can be leveraged.

SP-45 Goals Summary – 91.215(a)(4)

Goals Summary Information

Sort Order	Goal Name	Start Year	End Year	Category	Geographic Area	Needs Addressed	Funding	Goal Outcome Indicator
1	Affordable Housing	2020	2024	Affordable	Kings Manor	Availability of		Rental units
				Housing		Affordably		constructed:
						Housing Units		244 Household Housing
								Unit
2	Housing Rehabilitation	2022	2024	Affordable	City Wide	Housing	CDBG:	Homeowner Housing
				Housing		Rehabilitation	\$75,000	Rehabilitated:
								15 Household Housing
								Unit
3	Community	2020	2024	Non-Housing	CRESTMOORE	Public	CDBG:	Public Facility or
	Development			Community	Southgate	Improvements	\$980,396	Infrastructure Activities
				Development	Kings Manor	and Facilities		other than
					Regency Park	Removal of		Low/Moderate Income
					Armstrong	Architectural		Housing Benefit:
					Sunnylane Acres	Barriers		2000 Persons Assisted
					Lockhoma Estates	Code		
					Skyview	Enforcement		Homeowner Housing
					Terrace/Newmoore			Rehabilitated:
					Old Town/High			25 Household Housing
					School Addition			Unit

Sort	Goal Name	Start	End	Category	Geographic Area	Needs Addressed	Funding	Goal Outcome Indicator
Order		Year	Year					
4	Public Services	2020	2024	Non-Housing	City Wide	Public Services	CDBG:	Public service activities
				Community			\$243,552	other than
				Development				Low/Moderate Income
								Housing Benefit:
								1500 Persons Assisted
								Homelessness
								Prevention:
								25 Persons Assisted
5	Administration/Planning	2020	2024	Affordable	City Wide	Public	CDBG:	
				Housing		Improvements	\$324,736	
				Non-Housing		and Facilities		
				Community		Public Services		
				Development		Removal of		
						Architectural		
						Barriers		
						Availability of		
						Affordably		
						Housing Units		
						Housing		
						Rehabilitation		
						Code		
						Enforcement		

Table 53 – Goals Summary

Goal Descriptions

1	Goal Name	Affordable Housing
	Goal Description	Provide affordable housing for low to moderate income families.
2	Goal Name	Housing Rehabilitation
	Goal Description	Housing rehabilitation assistance to homeowners.
3	Goal Name	Community Development
	Goal Description	Public Facility or Infrastructure Improvements, removal of architectural barriers, code enforcement
4	Goal Name	Public Services
	Goal Description	Senior services, youth services, transportation services, crime awareness/prevention services, abused/abondoned/neglected children services, mental health services, neighborhood cleanups, disability services, battered and abused spouse services, employment training services, homeless services, health services, and fair housing activities
5	Goal Name	Administration/Planning
	Goal Description	Administration for the CDBG program

Estimate the number of extremely low-income, low-income, and moderate-income families to whom the jurisdiction will provide affordable housing as defined by HOME 91.315(b)(2)

The City of Moore does not receive HOME funds.

SP-50 Public Housing Accessibility and Involvement – 91.215(c)

Need to Increase the Number of Accessible Units (if Required by a Section 504 Voluntary Compliance Agreement)

The City of Moore does not operate any public housing. All section 8 vouchers are administered through the Oklahoma Housing Finance Agency.

The City of Moore is subsidizing an affordable housing development. Within the development, 5% of the units will be mobility accessible, and 2% of the units will be sensory accessible.

Units that are sensory accessible will not be the same units as those that are mobility accessible.

Activities to Increase Resident Involvements

N/A

Is the public housing agency designated as troubled under 24 CFR part 902?

N/A

Plan to remove the 'troubled' designation

N/A

SP-55 Barriers to affordable housing – 91.215(h)

Barriers to Affordable Housing

A review of the City of Moore housing policy indicates there are no institutional barriers to obtain affordable housing. In 2014, The City of Moore implemented a new building code that requires roof sheathing, hurricane clips or framing anchors, continuous plywood bracing and wind-resistant garage doors. With these requirements, homes will be able to withstand 135 mph winds. The new requirements did not significantly increase the construction of a house.

Strategy to Remove or Ameliorate the Barriers to Affordable Housing

The City of Moore will continue to provide the Analysis of Impediments (AI). The AI does indicate that Moore has done well in avoiding systematic impediments to fair housing choice, although affordability remains an important challenge. City ordinances, regulations, administrative policies, procedures and practices do not impede housing choice. The rental and homebuyer market, however, continue to remain at higher cost levels than most of the state of Oklahoma for those families of three or more. Most affordable housing in Moore is not accessible housing. While it can be concluded that while housing units are available in the community, they are not necessarily affordable.

Moore's current zoning ordinance provides an option for mixed-use zoning to allow residential and commercial uses in the same development or structure. The mixed-use zoning creates higher densities and allows for more housing choices.

SP-60 Homelessness Strategy – 91.215(d)

Reaching out to homeless persons (especially unsheltered persons) and assessing their individual needs

The Cleveland County Continuum of Care has adopted the use of the VI-SPDAT assessment tool. This tool is instrumental in assessing an unsheltered individual needs and assigning a vulnerability index to them. The Coordinated Case Management Team reviews each assessment and other criteria such as length of time homeless, and the number of episodes of homelessness in determining the placement into permanent housing.

Outreach is conducted by Homeless Service Providers on a weekly basis to help identify individuals living in an unsheltered environment. The most recent count of unsheltered individuals was from the 2020 point-in-time which was 146 individuals. All individuals identified were given a survey or a full VI-SPDAT.

This tool is uniformly adapted and used by all the homeless service providers' year around; it is only once a year that a substantial effort is made to update the assessments, unless a significant life changing event occurs and then the assessment is updated accordingly. This is a continual effort by all Homeless Service Providers outside of the January point-in-time count.

The City has also implemented using its Community Police Officers. If a call is made about a homeless person, the community officers will reach out to that person and try to get them to the services that they need.

Addressing the emergency and transitional housing needs of homeless persons

The City of Moore plans to continue supporting the efforts of all Homeless Service Providers efforts directed toward providing immediate assistance to those who are experiencing homelessness. Identification is the first step, assessing the needs of the individual and level of assistance needed by means of permanent supportive housing, and emergency and or transitional housing for households. This plan is aligned with the Written Standards of the Continuum of Care.

A local church provides hotel rooms as emergency shelters when the weather is severe.

Helping homeless persons (especially chronically homeless individuals and families, families with children, veterans and their families, and unaccompanied youth) make the transition to permanent housing and independent living, including shortening the period of time that individuals and families experience homelessness, facilitating access for homeless individuals and families to affordable housing units, and preventing individuals and families who were recently homeless from becoming homeless again.

The Continuum of Care partners is a strong network of housing and mental health providers to ensure that homelessness is rare, brief, and one-time. The community is also working to address the causes of homelessness and to shift the conversations to help fill the gaps of funding and to adhere to the community's best practices. The CoC strongly believes the case management is the most effective strategy of assisting all homelessness, (chronic, individuals, families with children, veterans, and unaccompanied youth) to obtain long-term stable housing and to maintain housing.

Help low-income individuals and families avoid becoming homeless, especially extremely low-income individuals and families who are likely to become homeless after being discharged from a publicly funded institution or system of care, or who are receiving assistance from public and private agencies that address housing, health, social services, employment, education or youth needs

The CoC's efforts have focused on building collaborative partnerships. A hospital representative sits on the CoC Board to assist in ongoing collaboration and communication. Hospital staff has given presentations about hospital discharge processes to the CoC's Governance Committee. CoC staff and subcommittee members offer trainings for hospital staff on helping clients to obtain SSI benefits and are working to increase coordination between hospitals and outside case managers who assist homeless persons with disabilities to obtain disability benefits. The CoC will continue to work this year to increase resources and connections, as homeless persons are still sometimes discharged back into homelessness. The CoC monitors the discharge planning policies of the systems of care and attempts to intervene when these policies result in the potential for homelessness.

SP-65 Lead based paint Hazards – 91.215(i)

Actions to address LBP hazards and increase access to housing without LBP hazards

The City of Moore will ensure that all federally funded improvement programs for existing housing use lead hazard reduction activities including evaluating lead hazard risk and using only lead free paint. In homes tested for lead-based paint, if it is determined that lead is present, lead and structural remediation is conducted and Lead Safe Work Practices are utilized and clearance testing performance is attained.

How are the actions listed above related to the extent of lead poisoning and hazards?

Roughly 43% of the total households in Moore were built prior to 1978. It is unknown how many of the housing units contain lead based paint. In 2018, the most recent numbers from the state health department, there were 1,095 children tested that lived in Moore. Of those tested, 9 had an elevated blood lead level. However, it is unknown if the elevated blood lead levels are due to the current home.

How are the actions listed above integrated into housing policies and procedures?

The Housing Policy and Procedure for possible future housing programs specifically states that compliance with HUD regulations regarding lead-based paint will be adhered to. To insure this, the financial limits for each project exclude all costs that are required to bring a structure into compliance with these stringent regulations. Lead-based paint inspections determine whether lead-based paint is present in a house, dwelling unit, residential building, or child-occupied facility, including common areas and exterior surfaces, and if present, which building components contain lead-based paint. A surface-by-surface inspection investigation to determine the presence of lead-based paint is conducted. All inspections are done by a licensed lead-based paint risk assessor or paint inspector. HUD lead-based paint standards are used for a determination of the presence of lead-based paint as defined by Title X of the Housing and Community Development Act of 1992.

SP-70 Anti-Poverty Strategy – 91.215(j)

Jurisdiction Goals, Programs and Policies for reducing the number of Poverty-Level Families

One purpose of the CDBG Program and other initiatives in Moore is to reduce the number of persons in poverty. The emphasis in Moore is to help people rise out of poverty, rather than temporarily easing their situation. Although within the community there is the availability of essential short-term direct aid such as emergency food and shelter, the strongest community support is for programs to address the root causes of poverty and assisting people in becoming self-sufficient in the long-term. Two key components of helping people attain self-sufficiency are employment and housing. Examples of programs that directly influence people's ability to escape poverty include job education and placement services as well as housing advocacy, homeless prevention and rental assistance. Projects that indirectly affect poverty include those that improve the community at-large and provide transportation and services that help people access employment and services.

The City has established a relationship with the Central Oklahoma Community Action Agency. Their mission is to assist low income families with finding resources in the community to help them in a crisis/situation and to assist them in becoming self-sufficient. They meet the emergency needs first, then help families gain self-sufficiency through supportive case management and partnerships with other social service providers.

How are the Jurisdiction poverty reducing goals, programs, and policies coordinated with this affordable housing plan

This Consolidated Plan for the City of Moore will utilize the following strategies to reduce poverty and increase the availability of affordable housing.

- 1. Consider supportive service needs for low income elderly, persons with disabilities, and other atrisk populations when investing available funds.
- 2. Encourage landlords to accept tenants who receive rental assistance.
- 3. Encourage landlords to accept tenants with poor or criminal history.
- 4. Support agencies that provide housing stabilization services.
- 5. Promote collaboration with community based providers.

SP-80 Monitoring – 91.230

Describe the standards and procedures that the jurisdiction will use to monitor activities carried out in furtherance of the plan and will use to ensure long-term compliance with requirements of the programs involved, including minority business outreach and the comprehensive planning requirements

The Department of Capital Planning and Resiliency performs on-site visits on a regular basis, at least once a year to ensure compliance of subrecipients with HUD's requirements to maintain required documents relating to eligibility of clients and to ensure national objectives are met. Projects using Community Development Block Grant (CDBG), funds will conform to HUD regulations and, when applicable, state and local codes. City of Moore and/or its subrecipients will maintain policies and procedures, operating guides/manuals, standards, and records as required by HUD. CDBG staff strives to meet all CDBG program requirements while also following city and state mandated requirements. To ensure sub-grantees understand their responsibilities, staff provides training, technical assistance, and monitors projects regularly based on the type of activity and complexity.

Expected Resources

AP-15 Expected Resources – 91.220(c)(1,2)

Introduction

The priorities and accomplishment goals outlined in this document are based on assumptions about future funding levels for the Consolidated Plan programs. In all cases, the Because these programs are subject to annual Congressional appropriations as well as potential changes in funding distribution formulas or the number of communities eligible to receive entitlement grants, the accomplishment projections and planned activities are subject to change with availability of funding. Supplemental funding that was received as a result of the COVID-19 (CARES Act) was appropriated with the 2019 Program Year and not reflected here.

Anticipated Resources

Program	Source	Uses of Funds	Expec	ted Amoun	ar 1	Expected	Narrative	
	of		Annual	Program	Prior Year	Total:	Amount	Description
	Funds		Allocation:	Income:	Resources:	\$	Available	
			\$	\$	\$		Remainder	
							of ConPlan \$	
CDBG	public	Acquisition					Ψ	The City of
	-	Admin and						Moore will
	federal	Planning						continue to
		Economic						derive
		Development						strategies
		Housing						and priorities
		Public						for
		Improvements						community
		Public						development
		Services						cooperatively
								with public
								and private
								entities as
								well as
								community
			340,784	0	2,900	343,684	1,280,000	groups.

Table 54 - Expected Resources - Priority Table

Explain how federal funds will leverage those additional resources (private, state and local funds), including a description of how matching requirements will be satisfied

Leveraging funds are used with every project funding through CDBG. During the evaluation and ranking process of each application for funding, the staff and the advisory committee give preference points to projects that have leveraging funds from private, state and local funders. Leveraging funds are considered an important resource by allowing our CDBG funds to accomplish more.

If appropriate, describe publically owned land or property located within the jurisdiction that may be used to address the needs identified in the plan

Public improvements will be made in the CDBG target areas such as water and sewer line replacement, street repair, and sidewalk rehabilitation. Parks and recreational facilities may receive improvements.

Discussion

The City of Moore will be completing many public improvement projects throughout the CDBG target areas as well as funding programs for public services.

Annual Goals and Objectives

AP-20 Annual Goals and Objectives

Goals Summary Information

Sort	Goal Name	Start	End	Category	Geographic	Needs Addressed	Funding	Goal Outcome Indicator
Order	Camananita	Year	Year	Non Harring	Area	Duklis	CDDC	Dublic Facility on Information at the
1	Community	2020	2024	Non-Housing	Southgate	Public	CDBG:	Public Facility or Infrastructure
	Development			Community		Improvements	\$221,510	Activities other than
				Development		and Facilities		Low/Moderate Income Housing
								Benefit: 106 Persons Assisted
2	Public Services	2020	2024	Non-Housing	City Wide	Public Services	CDBG:	Public service activities other
				Community			\$51,117	than Low/Moderate Income
				Development				Housing Benefit: 366 Persons
								Assisted
3	Administration/Planning	2020	2024	Affordable	City Wide	Public	CDBG:	Public Facility or Infrastructure
				Housing		Improvements	\$68,157	Activities other than
				Non-Housing		and Facilities		Low/Moderate Income Housing
				Community		Public Services		Benefit: 106 Persons Assisted
				Development				Public service activities other
								than Low/Moderate Income
								Housing Benefit: 366 Persons
								Assisted

Table 55 – Goals Summary

Goal Descriptions

1	Goal Name	Community Development
	Goal Description	Sewer line replacement along Kelley Creek in the Southgate neighborhood.
2	Goal Name	Public Services
	Goal Description	Senior services, youth services, abused and neglected children services
3	Goal Name	Administration/Planning
	Goal Description	Administration for the 2020-2021 year

Projects

AP-35 Projects - 91.220(d)

Introduction

The CDBG Advisory Committee is responsible for the consideration and evaluation and eventual funding of the projects. The process begins with a public meeting to consider overall needs of the low and moderate income populations.

Projects

#	Project Name
1	Administration
2	Public Facilities/Infrastructure
3	Public Services

Table 56 – Project Information

Describe the reasons for allocation priorities and any obstacles to addressing underserved needs

The CDBG Advisory Committee, as well as the community at large, places high priority on public services and public improvements. Senior services and youth services are of highest priority for the community. Water and Sewer line are one of the top priorities for public improvements.

AP-38 Project Summary

Project Summary Information

1	Project Name	Administration
	Target Area	Southgate City Wide
	Goals Supported	Community Development Public Services Administration/Planning
	Needs Addressed	Public Improvements and Facilities Public Services
	Funding	CDBG: \$68,156
	Description	Administration for the 2020 Program Year
	Target Date	9/30/2021
	Estimate the number and type of families that will benefit from the proposed activities	Approximately 472 families will benefit from this year's program. Approximately 442 of those families will be low to moderate income.
	Location Description	City Wide
	Planned Activities	General planning and administrative duties.
2	Project Name	Public Facilities/Infrastructure
	Target Area	Southgate
	Goals Supported	Community Development
	Needs Addressed	Public Improvements and Facilities
	Funding	CDBG: \$224,411
	Description	The City will complete the replacement of 1,280 feet of 15 inch sewer line with 16 inch from NW 12th St and Janeway to NW 8th. The city will also install 1,100 feet of new 8 inch sewer line from NW 12th St and Gale Avenue to NW 8th St. This project is funded with both 2019 and 2020 program year funds.
	Target Date	9/30/2021

	Estimate the number and type of families that will benefit from the proposed activities	There is an estimate of 106 total households that will benefit from these activities, with 76 of those households being low to moderate income.
	Location Description	Census Tract 2016.03 Block Group 2
		South of NW 12th Street along the east side of Janeway, Southgate Neighborhood.
	Planned Activities	The City will complete the replacement of 1,280 feet of 15 inch sewer line with 16 inch from NW 12th St and Janeway to NW 8th. The city will also install 1,100 feet of new 8 inch sewer line from NW 12th St and Gale Avenue to NW 8th St. Both of these projects will be completed over the next two program years.
3	Project Name	Public Services
	Target Area	City Wide
	Goals Supported	Public Services
	Needs Addressed	Public Services
	Funding	CDBG: \$51,117
	Description	youth services, senior services, and abused children services
	Target Date	9/30/2021
	Estimate the number and type of families that will benefit from the proposed activities	Elderly residents, abused children, victims of domestic violence, and low income families will benefit from the proposed activities. The estimated number of people to benefit from public services for the 2020 program year is 366. These 366 people will be served through Aging Services, Bethesda, Moore Youth and Family, Mary Abbott Children's House, and Metropolitan Fair Housing. They will benefit from home delivered meals, youth counseling, and fair housing issues counseling.
	Location Description	City-Wide

Planned Activities The following Public Services will be funded as follows: Aging Services: \$15,000.00 Bethesda: \$10,117.00 Moore Youth and Family Community based: \$8,000.00 Moore Youth and Family School Based: \$8,000.00 Mary Abbott Children's House: \$10,000.00 Metropoliation Fair Housing: \$5,500.00 (to be funded out of Administration)

Consolidated Plan MOORE 110

AP-50 Geographic Distribution – 91.220(f)

Description of the geographic areas of the entitlement (including areas of low-income and minority concentration) where assistance will be directed

CDBG infrastructure and neighborhood improvement projects will be targeted to the designated CDBG Target Area. Public Services will be available to youth and homebound seniors city wide.

Geographic Distribution

Target Area	Percentage of Funds
CRESTMOORE	
Southgate	65
Kings Manor	
Regency Park	
Armstrong	
Sunnylane Acres	
City Wide	35
Lockhoma Estates	
Skyview Terrace/Newmoore	
Old Town/High School Addition	

Table 57 - Geographic Distribution

Rationale for the priorities for allocating investments geographically

The designated CDBG Target Area consists of contiguous areas in Moore with 51% or more of the population at 80% or below AMI, in order to ensure the achievement of a CDBG National Objective. While there are other areas in the City of Moore that meet this low-mod income criterion the infrastructure needs is minimal compared to the Target Area.

Discussion

The City of Moore has designated 65% of the 2020 program year funds for infrastructure improvements. Fifteen percent is designated to public services, and the last 20% is allocated to administration.

Affordable Housing

AP-55 Affordable Housing – 91.220(g)

Introduction

The City of Moore's housing values continue to increase which may make it difficult for lower-income persons to become homeowners. In 2010, the median value of a home in the City of Moore was \$104,300. The housing market has continued to increase, as residential developers continue to make substantial investments into the community by constructing quality subdivisions throughout the community. Despite the housing crisis experienced nationwide, median home values in Moore rose to \$126,200 in 2016, an 83% increase. Median gross rents have increased from \$633 in 2010 to \$934 in 2016, a 68% increase. Median household incomes rose from \$42,979 in 2010 to an estimated \$60,474 in 2016, a 71% increase. Clearly, household incomes have kept pace with housing values and rents.

Moore has a considerable stock of housing in the low income ranges, and has a low housing vacancy rate of 6% (2016) compared to the state at 8%, indicating a strong demand for housing.

One Year Goals for the Number of Households to	be Supported
Homeless	0
Non-Homeless	0
Special-Needs	0
Total	0

Table 58 - One Year Goals for Affordable Housing by Support Requirement

One Year Goals for the Number of Households Supported Through		
Rental Assistance	0	
The Production of New Units	219	
Rehab of Existing Units	0	
Acquisition of Existing Units	0	
Total	219	

Table 59 - One Year Goals for Affordable Housing by Support Type Discussion

The City of Moore has contracted with a developer to construct a mixed use/mixed income development. The City of Moore used CDBG-Disaster Recovery funds to acquire the land and construct the utilities for the development. The City is funding a portion of the construction with the CDBG-Disaster Recovery funds. Construction began in January of 2019 with construction completion planned for November 2020. Out of the 244 units constructed, 219 (90%) will be affordable to households at or below 80% of area median income. Due to the May 2013 tornado, Moore lost 547 rental units City-wide, the majority was housing for low-moderate income households.

The vision for the site is a market that boasts an active, pedestrian scene and festive atmosphere that attracts both tourists and locals, provides a destination and gathering place for the community, offers a diversity of workforce housing opportunities, and preserves existing viable businesses as an integral part of the location.

The Affordable Rent Standard will be determined by utilizing the Low-Income Tax Credit maximum rent calculation methodology. Low-Income Tax Credit Rent Limits are based on the Industry accepted principal that no more that 30% of a gross income should go toward housing costs. These Rents Limits are based on applying the calculation of 1.5 persons per bedroom in order to determine the applicable income bands for various unit types. The Low-Income Tax Credit Rent Limits themselves are derived directly from the annually published HUD Income Limits.

To ensure the proper income qualification and verification procedures are in place, methods from the Low-Income Tax Credit program will be utilized. The Oklahoma Housing Financing Agency publishes an annual Low Income Tax Credit Compliance Manual with detailed guidelines and parameters for determining income eligibility. This specific guidance will be the standard methodology for determining income eligibility. It will also be used to ensure appropriate income verification procedures are maintained.

AP-60 Public Housing – 91.220(h)

Introduction

The City of Moore does not operate any public housing. Section 8 vouchers are distributed through the Oklahoma Housing and Finance Agency.

Actions planned during the next year to address the needs to public housing

The City of Moore does not operate any public housing. Section 8 vouchers are distributed through the Oklahoma Housing and Finance Agency.

Actions to encourage public housing residents to become more involved in management and participate in homeownership

The City of Moore does not operate any public housing. Section 8 vouchers are distributed through the Oklahoma Housing and Finance Agency.

If the PHA is designated as troubled, describe the manner in which financial assistance will be provided or other assistance

The City of Moore does not operate any public housing. Section 8 vouchers are distributed through the Oklahoma Housing and Finance Agency.

Discussion

The City of Moore does not operate any public housing. Section 8 vouchers are distributed through the Oklahoma Housing and Finance Agency.

AP-65 Homeless and Other Special Needs Activities – 91.220(i) Introduction

The City of Moore partners with the Cleveland County Continuum of Care to address and support homeless needs in the community.

Describe the jurisdictions one-year goals and actions for reducing and ending homelessness including reaching out to homeless persons (especially unsheltered persons) and assessing their individual needs

The Cleveland County Continuum of Care has adopted the use of the VI-SPDAT assessment tool. This tool is instrumental in assessing unsheltered individuals needs and assigning a vulnerability index to them. It is this information that the Coordinated Case Management Team reviews in determining the placement into permanent housing. This tool is utilized by all the homeless service provider's year around; and this effort is also concentrated during the operation of a winter warming shelter and the January point-in-time count.

Moore's Community Police Officers also make contact with all reported homeless individuals. Once the officers make contact with the individuals, they make contact with the CoC to find them shelter, and other services that may be needed.

Addressing the emergency shelter and transitional housing needs of homeless persons

The City of Moore plans to support the efforts of the Cleveland County Continuum of Care as well as those of the homeless service provider's efforts to provide emergency and transitional housing needs for households who are experiencing homelessness.

Helping homeless persons (especially chronically homeless individuals and families, families with children, veterans and their families, and unaccompanied youth) make the transition to permanent housing and independent living, including shortening the period of time that individuals and families experience homelessness, facilitating access for homeless individuals and families to affordable housing units, and preventing individuals and families who were recently homeless from becoming homeless again

The City of Moore assists in the coordination of many of these efforts with the Continuum of Care. The CoC monitors the discharge planning policies of the systems of care and attempts to intervene when these policies result in the potential for homelessness. The CoC also coordinates the Emergency Solutions Grant Program by evaluating the funding priorities related to prevention activities and sets the levels of assistance. A Moore staff member sits on the Executive Committee who completes the

evaluation for the funding priorities.

Helping low-income individuals and families avoid becoming homeless, especially extremely low-income individuals and families and those who are: being discharged from publicly funded institutions and systems of care (such as health care facilities, mental health facilities, foster care and other youth facilities, and corrections programs and institutions); or, receiving assistance from public or private agencies that address housing, health, social services, employment, education, or youth needs

The City of Moore assists in the coordination of many of these efforts with the Continuum of Care. The CoC monitors the discharge planning policies of the systems of care and attempts to intervene when these policies result in the potential for homelessness. The CoC also coordinates the Emergency Solutions Grant Program by evaluating the funding priorities related to prevention activities and sets the levels of assistance. A Moore staff member sits on the Executive Committee who completes the evaluation for the funding priorities.

Discussion

Moore prides itself in a decades-long track record of successful partnerships among public and private sector entities in regard to homelessness and other special needs activities. Communication and cooperation between the City of Moore and the partner agencies and organizations that administer activities is strong. Staff has worked closely with the organizations involved with the Action Plan programs to improve regulatory compliance, monitoring, cooperation and partnership among agencies, and technical capacity of organizations involved with project delivery.

AP-75 Barriers to affordable housing – 91.220(j)

Introduction:

The City of Moore will continue to provide the Analysis of Impediments to Fair Housing (AI). Past and present AI's have indicated that Moore has done well in avoiding systematic impediments to fair housing choice, although affordability remains an important challenge. City ordinances, regulations, administrative policies, procedures and practices do not impede housing choice.

Actions it planned to remove or ameliorate the negative effects of public policies that serve as barriers to affordable housing such as land use controls, tax policies affecting land, zoning ordinances, building codes, fees and charges, growth limitations, and policies affecting the return on residential investment

A review of the City of Moore housing policy indicates there are no institutional barriers to obtain affordable housing. The city has adopted the 2015 International Codes (Building, Residential, Fire, Energy, Mechanical, Plumbing and Fuel Gas) and the 2014 National Electrical Code. The 2015 International Property Maintenance Code that has been adopted as the minimum housing code is similar to the requirements of HUD's Housing Quality Standards. The minimum housing code is enforced through pro-active code compliance for the exterior of the properties while the interior is enforced on a complaint basis. The city does not impose rent controls. Regulations that are designed to protect the health, safety, and welfare of citizens may affect the cost of housing. The City recently adopted a new building code that will enforce structures to withstand an F3 tornado at 135mph. This does increase the housing cost minimally, however, these regulations are not designed to discourage the availability of affordable housing. Therefore, the City of Moore does not propose actions or reform steps to remove or restructure such policies in the coming five-year period.

Discussion:

The City of Moore has no institutional barriers to obtain affordable housing.

AP-85 Other Actions – 91.220(k)

Introduction:

This Annual Action Plan provides a basis and strategy for the use of federal funds granted to the City of Moore by the U.S. Department of Housing and Urban Development (HUD) under the Community Development Block Grant (CDBG). This Action Plan covers the period beginning October 1, 2020 through September 30, 2021. Programs and activities described in this plan are intended to primarily benefit low and moderate-income residents of the City of Moore, neighborhoods with a high concentration of low income and moderate-income residents, and the city as a whole.

Actions planned to address obstacles to meeting underserved needs

The primary obstacle to meeting all of the identified needs, including those identified as high priorities is the general lack of funding resources available to the public and private agencies who serve low and moderate income residents. Moore, due to being an entitlement community, is not eligible for state CDBG funding. Since no state dollars are available for community development activities, the city's general fund is based upon sales tax revenues and has been stretched. This leaves little room for expansion of community development funding at the local level.

Actions planned to foster and maintain affordable housing

Absent of a local Housing Authority, the City of Moore will contract all fair housing services with the Metropolitan Fair Housing Council, and will work closely with the organization to resolve complaints and become educated on fair housing trends and issues.

Actions planned to reduce lead-based paint hazards

The City of Moore will ensure that all federally funded improvement programs for the existing housing use lead hazard reduction activities including evaluating lead hazard risk and using only lead free paint. In homes tested for lead-based paint, if it is determined that lead is present, lead and structural remediation is conducted and Lead Safe Work Practices are utilized and clearance testing performance is attained.

Actions planned to reduce the number of poverty-level families

One purpose of the Action Plan Programs and other initiatives in Moore is to reduce the number of persons in poverty. The emphasis in Moore is to help people rise out of poverty, rather than temporarily easing their situation. Although essential short-term direct aid such as emergency food and shelter is provided, the strongest community support is for programs to address the root causes of poverty and assisting people in becoming self-sufficient in the long-term. Two key components of helping people attain self-sufficiency are employment and housing. Examples of programs that directly influence people's ability to escape poverty include job education and placement services as well as housing

advocacy, homeless prevention and rental assistance. Projects that indirectly affect poverty include those that improve the community at-large and provide transportation and child care services that help people access employment and services. Recognizing that limited CDBG dollars should be focused where the need is greatest; Moore gives preference to projects that directly benefit low and moderate income residents or serve low and moderate income neighborhoods over those that will benefit the city as a whole. This strategy will ensure that scarce resources are directed to best serve those who have the greatest need, including those areas with the greatest concentration of poverty. In addition to CDBG programs, a number of other public, private, and partnership initiatives have been designed to assist in the reduction of poverty rates including the Central Oklahoma Workforce Development Program.

Actions planned to develop institutional structure

The Capital Planning and Resiliency department is the lead agency of the City in the development of the Annual Action Plan. The Staff provides fiscal and regulatory oversight of all CDBG funding. The Moore City Council acts as the final authority for the appropriation of funds for Annual Action Plan activities under the CDBG program, following recommendations of the CDBG Advisory Committee. In addition, the City provides opportunities to the maximum extent possible, to women and minority owned business enterprises and historically underutilized businesses (HUB) for contract bids and services. The City of Moore encourages inclusion in the list of approved bidders for minority and women-owned businesses and historically underutilized businesses, and actively works to recruit new contractors into the programs administered.

Actions planned to enhance coordination between public and private housing and social service agencies

The Capital Planning and Resiliency Department, who administers the grant is a small department, however the impact is large when the partnerships with other agencies help get the word out in the community. Moore is well coordinated and spans a range of community needs. The City has many years of experience managing and implementing the programs addressed in the Action Plan, as well as working with outside agencies that fill some of the needs as outlined in the Consolidated Plan. The delivery of listed services meets the needs of the homeless persons and additional populations mentioned above through the network of agencies in Moore and Norman. There are several organizations that serve homeless persons specified above and there is close coordination between agencies. Services provided by the Emergency Solutions Grant Program are managed by the Executive Committee of the Cleveland County Continuum of Care in response to HUD grant requirements. Through this organization, the group collects facilities and client information and prepares grant proposals in an effort to bring additional resources to Moore.

Discussion:

This action plan has been discussed with city staff, the CDBG advisory committee, residents, and city council to help address obstacles to meeting underserved needs, foster and maintain affordable housing, reduce lead-based paint hazards, reduce the number of poverty-level families, develop institutional structure, and enhance coordination between public and private housing and social service agencies.

Program Specific Requirements

AP-90 Program Specific Requirements – 91.220(I)(1,2,4)

Introduction:

The CDBG Advisory Committee has made allocation recommendations for CDBG funding for the 2020-2021 Program Year based upon evaluation of the identified needs of the low and moderate income populations of Moore. This Action Plan is a piece of an overall Consolidated Plan and the goals are all based upon the Strategy. Program Income is minimal and when received is returned if possible to the particular activity which generated the income, and therefore not considered as part of the allocation process.

Community Development Block Grant Program (CDBG) Reference 24 CFR 91.220(I)(1)

Projects planned with all CDBG funds expected to be available during the year are identified in the Projects Table. The following identifies program income that is available for use that is included in projects to be carried out.

1. The total amount of program income that will have been received before the start of the nex	t
program year and that has not yet been reprogrammed	0
2. The amount of proceeds from section 108 loan guarantees that will be used during the year t	.0
address the priority needs and specific objectives identified in the grantee's strategic plan.	0
3. The amount of surplus funds from urban renewal settlements	0
4. The amount of any grant funds returned to the line of credit for which the planned use has necessarily	ot
been included in a prior statement or plan	0
5. The amount of income from float-funded activities	0
Total Program Income:	0
Other CDBG Requirements	
1. The amount of urgent need activities	0
2. The estimated percentage of CDBG funds that will be used for activities that	
benefit persons of low and moderate income. Overall Benefit - A consecutive period	
of one, two or three years may be used to determine that a minimum overall	
benefit of 70% of CDBG funds is used to benefit persons of low and moderate	
income. Specify the years covered that include this Annual Action Plan.	00.00%

The City of Moore does not have any program income or section 108 loans. The City of Moore will use the CDBG funds to benefit the low to moderately low income individuals.

Consolidated Plan MOORE 121

Attachments

Citizen Participation Comments



COMMUNITY NEEDS SURVEY

Created by the Capital Planning & Resiliency Department

Capital Planning & Resiliency

301 N. Broadway, Moore, OK 73160

405-793-4571

www.cityofmoore.com

1)	1) Do you live or work in the City of Moore? (Please Check One)								
	Yes No								
2)	What	is your age Under 18	range? (Ple	18-24	ne) 25-	34	35-44		
		45-54	Γ	55-64	65	+			
3)	What	is your race American	? Indian or A	laska Nativ	e Na	tive Americ	an or Other	Pacific Isla	nder
		Asian			Oth	ner Multi-Ra	ecial		
		Black or A	African Ame	rican	w	ite or Cauc	asian		
4)	What	is your Ethn Hispanic	icity?	Non-His	panic				
5)	What	is your fami	ly size?						
6)	What	is your hous	cabald inco	ma2 /Blass	· Circle who	re veur ince	oma falle ha	rad on the	number of
		is your nou: is in your fa		mer (Please	circle wne	re your inco	ome rails ba	isea on the	number or
	persor	is in your ra	illilly)						
					Persons in F	amily			
		1	2	3	4	5	6	7	8
		\$15,550	\$17,750	\$21,330	\$25,750	\$30,170	\$34,590	\$39,010	\$43,430
		or below	or below	or below	or below	or below	or below	or below	or below
	au	\$15,550-	\$17,750-	\$21,330-	\$25,750-	\$30,170-	\$34,590-	\$39,010-	\$43,430-
	income	\$25,850	\$29,550	\$33,250	\$36,900	\$39,900	\$42,850	\$45,800	\$48,750
	2	\$25,850-	\$29,500-	\$33,250-	\$36,900-	\$39,900-	\$42,850-	\$45,800-	\$48,750-
		\$41,350	\$47,250	\$53,150	\$59,050	\$63,800	\$68,500	\$73,250	\$77,950
		\$41,350	\$47,250	\$53,150	\$59,050	\$63,800	\$68,500	\$73,250	\$77,950
		or above	or above	or above	or above	or above	or above	or above	or above

2020 Community Needs Survey-City of Moore 1

7)	Thinking about your neighborhood, and the facilities and services currently available, please rate the level of need for improvements in the areas below. 1 being your top priority and 4 being your least priority.
	Improve City Facilities Providing Public Services (such as Parks, Libraries, Fire Stations)
	Improve Non-Profit Facilities Providing Community Services (such as Senior Centers, Youth Centers, Food Banks)
	Create More Affordable Housing Available to Low Income Residents
	Create More Jobs Available to Low Income Residents
8)	Community Development Needs
	Please check the boxes of your TOP 5 priorities below Senior Centers
	Youth Centers
	Centers for the Disabled
	Homeless Facilities (Transitional Housing and Emergency Shelters)
	Facilities for Persons with HIV/AIDS
	Health Care Facilities
	Mental Health Care Facilities
	Fire Stations
	Libraries
	Parks and Recreational Facilities
	Educational Facilities
	Police Stations
	Child Care Centers
	Parking Facilities

2020 Community Needs Survey-City of Moore 2

Facilities for Abused, Abandoned, and Neglected Children				
9) Infrastructure and Neighborhood Improvements				
Please check the boxes of your TOP 5 priorities below.				
Water/Sewer Improvements				
Street Improvements				
Storm water and Drainage Improvements				
ADA Accessibility to Public Facilities				
Public Art				
Tree Planting				
Acquisition and Clearance of Vacant Lots				
Sidewalk Improvements				
Lighting Improvements				
Neighborhood Signage				
New or Renovated Playgrounds				
Cleanup of Contaminated Sites				
10) Public Services Please check the boxes of your TOP 5 priorities below				
Senior Services				
Disability Services				
Legal Services				
Youth Services				
Transportation Services				
Substance Abuse Services				

2020 Community Needs Survey-City of Moore 3

Consolidated Plan MOORE 124

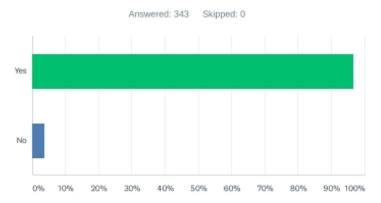
Battered and Abused Spouse Services
Employment Training Services
Homeless Services
Food Banks
Services for Persons with HIV/AIDS
Crime Awareness/Prevention Services
Tenant/Landlord Services
Child Care Services
Health Services
Abused, Abandoned, and Neglected Child Services
Mental Health Services
Lead Based Paint/Lead Hazard Screens
Housing Counseling
Neighborhood Cleanups (trash, graffiti, etc)
 Housing Please check the boxes of your TOP 5 priorities below.
Owner-Occupied Housing Rehabilitation
Homeownership Assistance
Increase Affordable Rental Housing Inventory
Rental Assistance (Tenant Based Rental Assistance)
Code Enforcement Activities in Low Income Neighborhoods
Housing for Other Special Needs (such as elder and person with disabilities)

2020 Community Needs Survey-City of Moore 4

Thank you! We appreciate your participation!

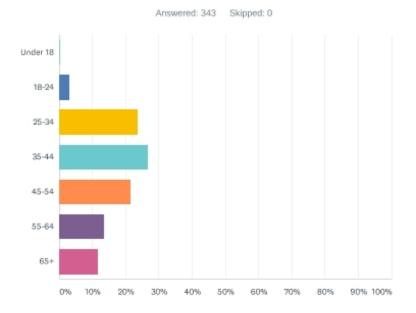
2020 Community Needs Survey-City of Moore 5

Q1 Do you live or work in the City of Moore?



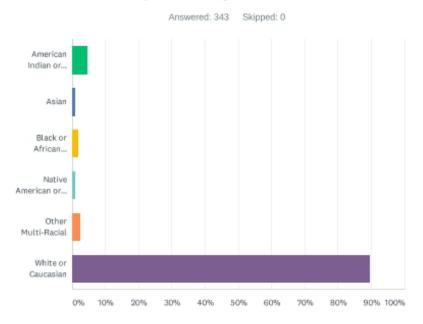
ANSWER CHOICES	RESPONSES	
Yes	96.50%	331
No	3.50%	12
TOTAL		343

Q2 Age Range:



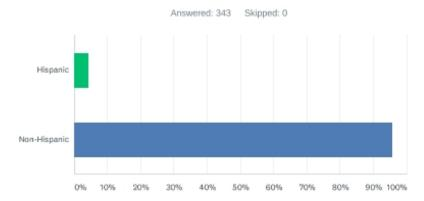
ANSWER CHOICES	RESPONSES	
Under 18	0.29%	1
18-24	3.21%	11
25-34	23.62%	81
35-44	26.53%	91
45-54	21.28%	73
55-64	13.41%	46
65+	11.66%	40
TOTAL		343

Q3 What is your Race?



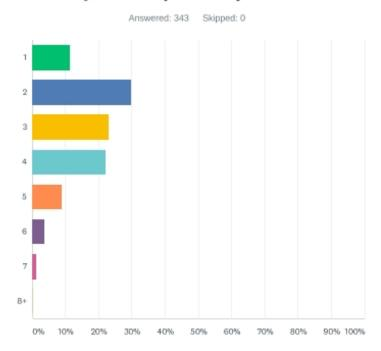
ANSWER CHOICES	RESPONSES	
American Indian or Alaska Native	4.66%	16
Asian	0.87%	3
Black or African American	1.75%	6
Native American or Other Pacific Islander	0.87%	3
Other Multi-Racial	2.33%	8
White or Caucasian	89.50%	307
TOTAL		343

Q4 What is your Ethnicity?



ANSWER CHOICES	RESPONSES	
Hispanic	4.37%	15
Non-Hispanic	95.63%	328
TOTAL		343

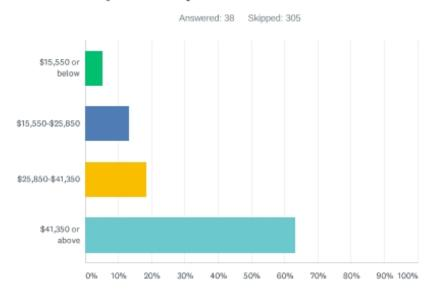
Q5 What is your family size?



ANSWER CHOICES	RESPONSES	
1	11.37%	39
2	29.74%	102
3	23.03%	79
4	21.87%	75
5	8.75%	30
6	3.79%	13
7	1.17%	4
8+	0.29%	1
TOTAL		343

Family of 1

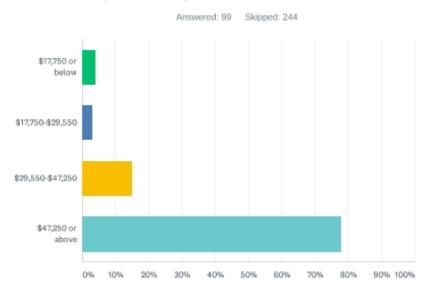
Q6 What is your Household Income?



ANSWER CHOICES	RESPONSES	
\$15,550 or below	5.26%	2
\$15,550-\$25,850	13.16%	5
\$25,850-\$41,350	18.42%	7
\$41,350 or above	63.16%	24
TOTAL		38

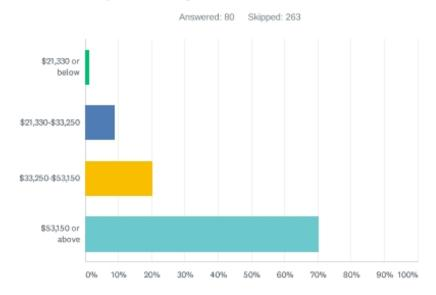
Family of 2

Q7 What is your Household Income?



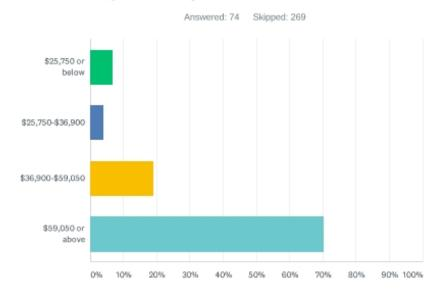
ANSWER CHOICES	RESPONSES	
\$17,750 or below	4.04%	4
\$17,750-\$29,550	3.03%	3
\$29,550-\$47,250	15.15%	15
\$47,250 or above	77.78%	77
TOTAL		99

Family of 3
Q8 What is your Household Income?



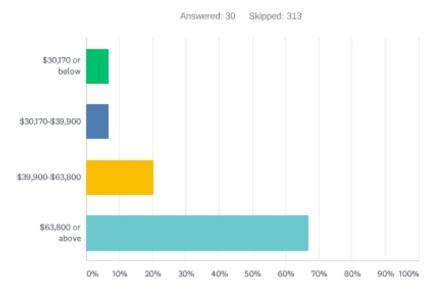
ANSWER CHOICES	RESPONSES	
\$21,330 or below	1.25%	1
\$21,330-\$33,250	8.75%	7
\$33,250-\$53,150	20.00%	16
\$53,150 or above	70.00%	56
TOTAL		80

Family of 4
Q9 What is your Household Income?



ANSWER CHOICES	RESPONSES	
\$25,750 or below	6.76%	5
\$25,750-\$36,900	4.05%	3
\$36,900-\$59,050	18.92%	14
\$59,050 or above	70.27%	52
TOTAL		74

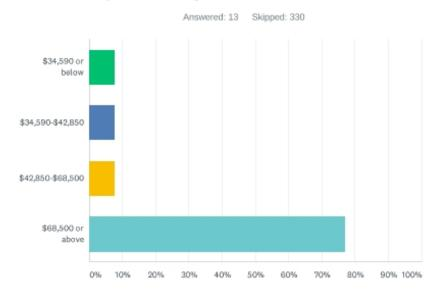
Family of 5 Q10 What is your Household Income?



ANSWER CHOICES	RESPONSES	
\$30,170 or below	6.67%	2
\$30,170-\$39,900	6.67%	2
\$39,900-\$63,800	20.00%	6
\$63,800 or above	66.67%	20
TOTAL		30

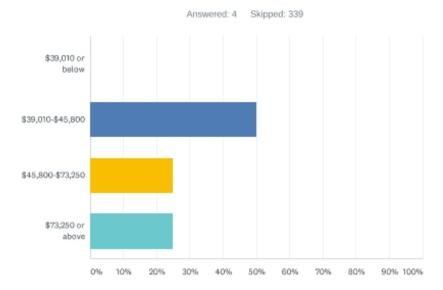
Family of 6

Q11 What is your Household Income?



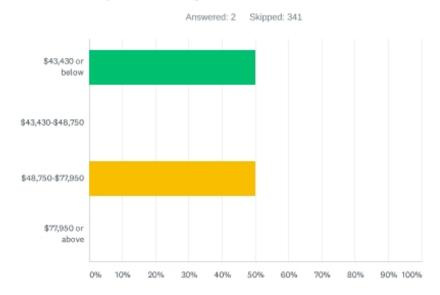
ANSWER CHOICES	RESPONSES	
\$34,590 or below	7.69%	1
\$34,590-\$42,850	7.69%	1
\$42,850-\$68,500	7.69%	1
\$68,500 or above	76.92%	10
TOTAL		13

Family of 7 Q12 What is your Household Income?



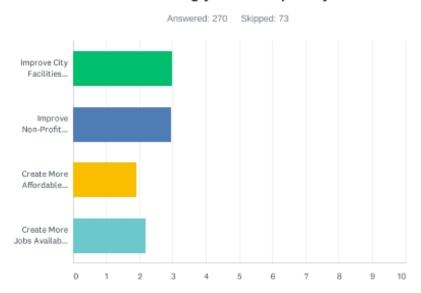
ANSWER CHOICES	RESPONSES	
\$39,010 or below	0.00%	0
\$39,010-\$45,800	50.00%	2
\$45,800-\$73,250	25.00%	1
\$73,250 or above	25.00%	1
TOTAL		4

Family of 8+ Q13 What is your Household Income?



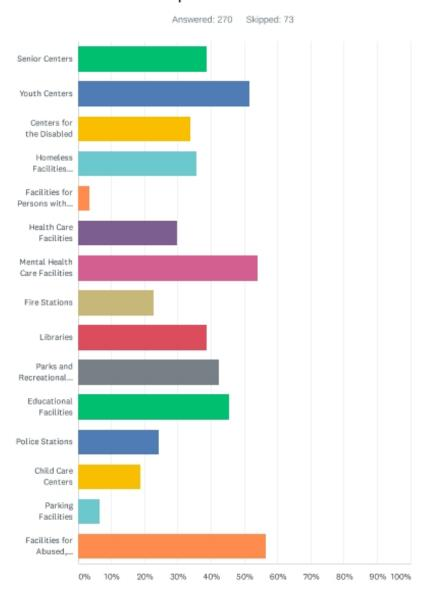
ANSWER CHOICES	RESPONSES	
\$43,430 or below	50.00%	1
\$43,430-\$48,750	0.00%	0
\$48,750-\$77,950	50.00%	1
\$77,950 or above	0.00%	0
TOTAL		2

Q14 Thinking about your neighborhood, and the facilities and services currently avaliable, please rate the level of need for improvements in the areas below. Rank the priority of each area below. 1 being your top priority and 4 being your least priority.



	1	2	3	4	TOTAL	SCORE
Improve City Facilities Providing Public Services (such as Parks, Libraries, Fire Stations)	47.41% 128	21.48% 58	11.48% 31	19.63% 53	270	2.97
Improve Non-Profit Facilities Providing Community Services (such as Senior Centers, Youth Centers, Food Banks)	30.74% 83	42.59% 115	17.78% 48	8.89% 24	270	2.95
Create More Affordable Housing Avaliable to Low Income Residents	10.00% 27	15.19% 41	31.11% 84	43.70% 118	270	1.91
Create More Jobs Available to Low Income Residents	11.85% 32	20.74% 56	39.63% 107	27.78% 75	270	2.17

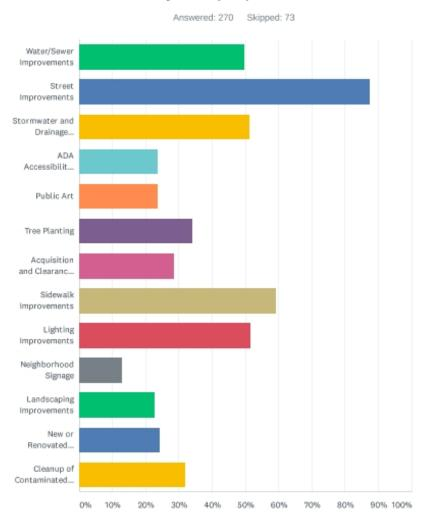
Q15 Community Development NeedsPlease check the boxes of your top 5 priorities below.



1/2

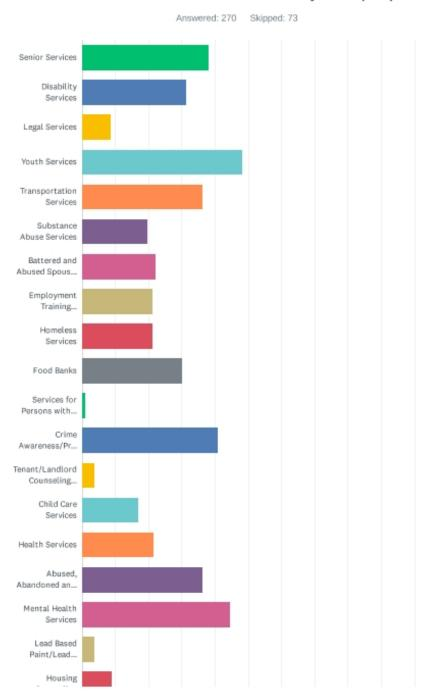
ANSWER CHOICES	RESPONSES	
Senior Centers	38.52%	104
Youth Centers	51.48%	139
Centers for the Disabled	33.70%	91
Homeless Facilities (Transitional Housing and Emergency Shelters)	35.56%	96
Facilities for Persons with HIV/AIDS	3.33%	9
Health Care Facilities	29.63%	80
Mental Health Care Facilities	54.07%	146
Fire Stations	22.59%	61
Libraries	38.52%	104
Parks and Recreational Facilities	42.22%	114
Educational Facilities	45.19%	122
Police Stations	24.07%	65
Child Care Centers	18.52%	50
Parking Facilities	6.30%	17
Facilities for Abused, Abandoned, and Neglected Children	56.30%	152
Total Respondents: 270		

Q16 Infrastructure and Neighborhood ImprovementsPlease check the boxes of your top 5 priorities below.

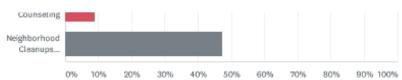


ANSWER CHOICES	RESPONSES	
Water/Sewer Improvements	49.63%	134
Street Improvements	87.41%	236
Stormwater and Drainage Improvements	51.11%	138
ADA Accessibility to Public Facilities	23.33%	63
Public Art	23.70%	64
Tree Planting	34.07%	92
Acquisition and Clearance of Vacant Lots	28.52%	77
Sidewalk Improvements	59.26%	160
Lighting Improvements	51.48%	139
Neighborhood Signage	12.96%	35
Landscaping Improvements	22.59%	61
New or Renovated Playgrounds	24.07%	65
Cleanup of Contaminated Sites	31.85%	86
Total Respondents: 270		

Q17 Public ServicesPlease check the boxes of your top 5 priorities below.



Community Needs Survey



ANSWER CHOICES	RESPONSES	RESPONSES	
Senior Services	38.15%	103	
Disability Services	31.11%	84	
Legal Services	8.52%	23	
Youth Services	48.15%	130	
Transportation Services	36.30%	98	
Substance Abuse Services	19.63%	53	
Battered and Abused Spouse Services	22.22%	60	
Employment Training Services	21.11%	57	
Homeless Services	21.11%	57	
Food Banks	30.00%	81	
Services for Persons with HIV/AIDS	0.74%	2	
Crime Awareness/Prevention Services	40.74%	110	
Tenant/Landlord Counseling Services	3.70%	10	
Child Care Services	16.67%	45	
Health Services	21.48%	58	
Abused, Abandoned and Neglected Children Services	36.30%	98	
Mental Health Services	44.44%	120	
Lead Based Paint/Lead Hazard Screens	3.70%	10	
Housing Counseling	8.89%	24	
Neighborhood Cleanups (trash, graffiti, etc)	47.04%	127	
Total Respondents: 270			



PUBLIC NOTICE

2020 Community Needs Public Hearing

Community Public Hearing: March 16, 2020 at 2:00pm, Moore City Hall, 301 N. Broadway.

The City of Moore through the Department of Housing and Community Development must develop, in consultation with citizens, community groups, non-profit entities, business organizations and government offices, a new five-year Consolidated Plan covering the period October 1, 2020 through September 30, 2025. The Consolidated Plan assesses housing and community development needs in the City of Moore and establishes strategies to address these needs, using Federal and other funds, over a five-year period. A U.S. Department of Housing and Urban Development (HUD) approved Consolidated Plan is required to receive funding under one Federal formula grant program: Community Development Block Grant (CDBG).

To further the Consolidated Plan process, the City of Moore will be conducting a public hearing on March 16, 2020 at 2:00pm, in the City Council Chambers, City Hall, 301 N. Broadway Ave. Moore, OK 73160. The primary purpose for this meeting is to afford citizens and community partners an opportunity to discuss housing and community development needs, strategies to address needs, and review the City's past performance with regard to the above mentioned formula programs.

In addition to the five-year plan, the City must also prepare a One Year Annual Action Plan stating how the strategies and goals found in the five-year plan will be annually implemented. The next Annual Action Plan will cover the period October 1, 2020 through September 30, 2021. For planning purposes, the City estimates \$320,000.00 of CDBG funds will be available during City Fiscal Year 2020.

Note: This figure is only a projection and it is quite possible the City will receive a different amount.

NOTICE OF ASSISTANCE AT THE PUBLIC MEETINGS

The City of Moore encourages participation from all its citizens. If participation at any public meeting is not possible due to a disability (such as a hearing or speech disability) or language barrier, notification to the City Clerk at least forty-eight (48) hours prior to the scheduled public meeting is encouraged to allow the City to make the necessary accommodations.



301 N. Broadway, Moore, OK 73160 | (405) 793-5000 | www.cityofmoore.com

March 2, 2020

Dear Community Development Partners:

The City of Moore through the Department of Housing and Community Development must develop, in consultation with citizens, community groups, non-profit entities, business organizations and government offices, a new five-year Consolidated Plan covering the period October 1, 2020 through September 30, 2024. The Consolidated Plan assess housing and community development needs in the City of Moore and established strategies to address these needs, using Federal and other funds, over a five-year period. A U.S. Department of Housing and Urban Development (HUD) approved Consolidated Plan is required to receive funding under one Federal formula grant program: Community Development Block Grant (CDBG).

To further the Consolidated Plan process, the City of Moore will be conducting a public hearing on March 16, 2020 at 2:00pm, in the City Council Chambers, City Hall, 301 N. Broadway Ave. Moore, OK 73160. The primary purpose for this meeting is to afford citizens and community partners an opportunity to discuss housing and community development needs, strategies to address needs, and review the City's past performance with regard to the above mentioned formula programs.

In addition to the five-year plan, the City must also prepare a One Year Annual Action Plan stating how the strategies and goals found in the five-year plan will be annually implemented. The next Annual Action Plan will cover the period October 1, 2020 through September 30, 2021. For planning purposes, the City **estimates** \$320,000.00 of CDBG funds will be available during City Fiscal Year 2021.

Note: This figure is only a projection and it is quite possible the City will receive a different amount.

The City of Moore is also inviting non-profit organizations to submit proposals for projects to be funded through the Community Development Block Grant Program. The major focus of the City of Moore's Program is on physical and social development activities. A restricted portion of the grant funds can be expended for public services activities. Please note that requests for funding under this category will be carefully reviewed to ensure adherence to required expenditure limitations.

CDBG funding can be used for a variety of public service projects and activities that benefit the low-moderate income and disadvantaged residents in our community, including, but not limited to:

- · Emergency repairs for homeowners
- · Counseling services
- · After-School Programs
- Food Pantry
- Senior Services
- Utility/Rental Assistance

The CDBG application can be viewed and downloaded from https://www.cityofmoore.com/departments/grants-programs/public-service-application. You will find the CDBG application materials and instructions on how to complete the application. Paper copies of the CDBG application will not be accepted, you must submit your application online.

The application will be available on **Monday, March 2, 2020** on the City of Moore's Capital Planning and Resiliency website at https://www.cityofmoore.com/departments/grants-programs/public-service-application. The City will receive applications through **5:00pm on April 6, 2020**. CDBG funding requests received after the deadline will not be accepted.

An application Workshop will be held on **March 16**, **2020 at 9:30am**. This workshop will be for any agencies who are having any problems completing the application or have any questions about the application. This is **not a mandatory** workshop.

For general information regarding the public meeting and submission of CDBG proposals, please contact Katlin Wallace at (405)793-4571 or kwallace@cityofmoore.com.

We look forward to your attendance at the March 16, 2020 public hearing.

Sincerely,

Kahley Gilbert Project-Grants Manager

PUBLIC NOTICE

2020 Community Needs Public Hearing

Community Public Hearing: March 15, 2020 at 2:00pm, Moore City Hall, 301 N. Broadway.

The City of Moore through the Department of Housing and Community Development must develop, in consultation with citizens, community groups, non-profit entitles, business organizations and government offices, a new five-year Consolidated Plan covering the period October 1, 2020 through September 30, 2025. The Consolidated Plan assesses housing and community development needs in the City of Moore and establishes strategies to address these needs, using Federal and other funds, over a five-year period. A U.S. Department of Housing and Urban Development (HUD) approved Consolidated Plan Is required to receive funding under one Federal formula grant program: Community Development Block Grant (CDBG).

To further the Consolidated Plan process, the City of Moore will be conducting a public hearing on March 16, 2020 at 200pm, in the City Council Chambers, City Hall, 301 N. Broadway Ape. Moore, OX 73160. The primary purpose for this meeting is to afford citizens and community partners an opportunity to discuss housing and community development needs, strategies to address needs, and review the City's past performance with regard to the above mentioned formula programs.

In addition to the five-year plan, the City must also prepare a One Year Annual Action Plan stating how the strategies and goals found in the five-year plan will be annually implamented. The next Annual Action Plan will cover the period October 1, 2020 through September 30, 2021. For planning surposes, the City estimates \$320,000.00 of CDBG funds will be available during City Fiscal Year 2020.

Note: This figure is only a projection and it is quite possible the City will receive a different amount.

NOTICE OF ASSISTANCE AT THE PUBLIC MEETINGS

NOTICE OF ASSISTANCE AT THE PUBLIC MEETINGS
The City of Moore encourages participation of mail its citizens, if participation at any public meeting is not possible due to a disability (such as a hearing or speech disability) or language berrier, notification to the City Clerk at least forty-eight (48) hours prior to the scheduled public meeting is encouraged to allow the City to make the necessary accommodations.

STATE OF OKLAHOMA, COUNTY OF OKLAHOMA



Affidavit of Publication

Royce Parkhurst, of lawful age, being first duly sworn, upon oath deposes and says that she/he is the <u>Classified Legal</u> Notice Admin, of GateHouse Media Oklahoma Holdings, Inc, a corporation, which is the publisher of The Oklahoman which is a daily newspaper of general circulation in the State of Oklahoma, and which is a daily newspaper published in Oklahoma County and having paid general circulation therein; that said newspaper has been continuously and uninterruptedly published in said county and state for a period of more than one hundred and four consecutive weeks next prior to the first publication of the notice attached hereto, and that said notice was published in the following issues of said newspaper, namely:

CITY OF MOORE 78413

AdNumber Publication 0000556247-01 OC-The Oklahoman

Page 88

Date 03/02/2020


Agent/ Royce Parkhurst Date: 03/02/2020

Camo

Subscribed and sworn to be me before this date : 03/02/2020

Notary: Gina Calame

Date: 03/02/2020



301 N BROADWAY ST, MOORE, OK 73160, USA

0000556247



Servicios/Services

Varios/Miscellaneous

05)632.1934

f. (405)635.3440 • ellatinonews@hotmail.com

EOS/EMPLOYMENT



AVISO PÚBLICO

2020 Audiencia Publica por las Necesidades de la Comunidad

Audiencia Pública Comunitaria: 16 de marzo de2020 a las 2:00pm, Mooze C ty Hall, 301 N. Broadway.

La ciudad de Moore, a través del Departamento de Vivienda y Desarrollo Comunitario, debe desarrollar, en censulta con ciudadanos, grupos comunitarios, entidades sin fines de lucro, organizaciones empresariales y oficinas gubernamentales, un nuevo Plan Consolidado de cinco años que cubra el periodo 1 re de occubre de 2020 al 30 de septiembre de 2025. El Plan Consolidado evalúa las occesidades de vivienda y desarrollo comunitario en la ciudad de Moore y establece estrategias para abordar estas necesidades, utilizando fondos federales y de otro tipo, durante un periodo de cinco mios. Se requiere un Plan Consolidado aprobado por el Departamento de Vivienda y Desarrollo Urbano (Ht. D., por sus siglas en inglés) de los Estados Unidos para recibir fondos bajo un programa de subvenciones de fórmula federal: Community Development Block Grant (CDBG).

Consolidated Plan MOORE 151

Para promover el proceso del Plan Consolidado, la ciudad de Moore Levará a cabo una audiencia pública el 16 de marzo de 2020 a las 2:00 pm, en las Cámaras del Ayuntamiento, City Half, 301 N. Broudway Ave. Moore, OK 73160.

El propósito principal de esta reunión es ofrecer a los ciudadanos y socios comunitarios la oportanidad de discutir las necesidades de vivienda y desarrollo comunitario, estrategias para abordar las necesidades y revisar el desempeño pasado de la ciudad con respecto a los programas de formula mencionados anteriormente.

Además del plan quinquenal, la Ciudad también debe preparar un Plan de Acción Anuai de un Año que indique cómo se implementarán utualmente las estrategias y metas que se encuentran en el plan quinquenal. El próximo Plan de Acción Anual abarcará el periodo comprendido entre el 1 de octubre de 2020 y el 30 de septiembre de 2021. A efectos de planificación, la Ciudad estima que \$320,000.00 de los fondos CDBG esturán disponibles durante el año fiscal 2020 de la ciudad.

Nota: Esta cifra es sólo una proyección y es muy posible que la ciudad recibirá una cantidad diferente.

AVISO DE ASISTENCIA EN LAS REUNIONES PUBLICAS

La ciadad de Moore formenta la participación de todos sus ciudadanos. Si la participación en cualquier reunión pública no es posible debido a una discapacidad (como una discapacidad auditiva o del habla) o barrera del idioma, se alienta a que notifique al secretario de la ciudad por lo menos cumenta y ucho (48) horas antes de la reunión pública programada para permittir que la Ciudad haga has adaptaciones necesarias.



Consolidated Plan MOORE 152



301 N. Broadway, Moore, OK 73160 | (405) 793-5000 | www.cityofmoore.com

- Christi Moore-The Community Services Building:
 - provides office space at a low rent to 501©3 non-profit agencies. Many of the agencies in our building serve Moore residents. The list of CSBI agencies is on our web site...www.csbi.org;
- · Executive Director Stacy Bruce- Bridges, Inc.:
 - What services do you provide?

Bridges is a nonprofit that houses and serves homeless high school students. We are not just a youth shelter. Our students have to be enrolled or eligible to enroll in high school, attend school, and pass their classes. We provide wrap around services for our teens including assistance with employment, tutors, mentors, job shadowing, college prep, higher education access, etc...

Do you service any Moore Residents?

While we are located in Norman and partner with Norman Public Schools, we have had numerous Moore teens apply for our program. These students are then forced to unenroll in their high school to then enroll in Norman. We have reached out a couple of times to MPS administrators to begin discussion regarding expanding into Moore and partnering with Moore Public Schools.

Do you see a need in your services from Moore residents?

YES! We get calls regularly from all the Moore high schools and the resource officers call too. We are not able to do much if the teen is not willing to enroll in school in Norman though. We have definitely seen an increase in Moore applications.

. Executive Director April Heiple- Food and Shelter:

o What services do you provide?

Food and Shelter provides 2 hot meals per day to anyone who is hungry. Our food pantry is open Tuesday through Sunday 1 p.m. to 3:30 p.m. Our housing services are quite multi-dimensional. We provide emergency shelter (short term 1 day to 90 days), long term supportive shelter which is around 12 to 18 months and we provide permanent supportive housing which is much more long term shelter. We provide housing case management and support to those we house and an outreach center and support services to people while they are homeless. We have a rent and utility assistance program that can help prevent eviction and also rehouse people who have already found themselves homeless. Additionally, we provide a range of additional supports to the community as a whole.

Do you service any Moore Residents?

We provide services to Moore residents who find themselves homeless, who need assistance with rent and utilities and also those who need support from our food pantry. We consider Moore a primary part of our service area.

Do you see a need in your services from Moore residents?

We do see a need for Moore residents to have access to support within their own community. Many people who call needing help do not have access to transportation to get here to Norman for the required face to face visits (pre-covid19).

Susan Coldwater- CART:

In the past 3 years CART has undergone a myriad of changes. Kris Glenn is currently the Director of OU Parking and Transportation. CART transferred the city public routes to the City of Norman who contracted with Embark to provide the public service July 1, 2019. CART currently provides service to the OU-Norman campus exclusively. For future communications for public transportation services please contact Taylor Johnson at the City of Norman. His information is listed below.

. Linn Blohm- Thunderbird Clubhouse:

 Thunderbird Clubhouse provides a free, safe place for adults with persistent mental health issues to come and learn vocational, social, and independent living skills. Members work side-by-side with staff in the running of the Clubhouse, all while they are learning skills that can transfer into paid employment. We assist our members through six main programs: employment, education, health and wellness, housing,



301 N. Broadway, Moore, OK 73160 | (405) 793-5000 | www.cityofmoore.com

socialization, and artist collective. We currently have only two active members from the Moore area. We are able to take on more members from Moore. However, we do not currently provide daily transportation outside of Norman, so the members would need a way to travel to Clubhouse.

Meagan Walker- Cleveland County Health Department-Moore

o What services do you provide?

WIC (supplemental nutrition program for pregnant women and children under 5), Family Planning (birth control and clinical services for men's and women's reproductive health), Child Guidance (behavioral health services for children under 12 and their families, hearing screening, and speech therapy services), Sooner Start (early intervention program for qualifying children under 3 years of age), Children First Program (in-home support services for first time moms through pregnancy and their child's second birthday), Birth Partners doula program (free doula support for pregnant women and childbirth education classes), Environmental Health (restaurant and pool inspections), child and adult immunizations, Tuberculosis screening (for some populations), Sexually Transmitted Infection testing and treatment, Health Education (supporting community health through prevention programs and community education). Emergency Preparedness, Medicaid (SoonerCare) enrollment, pregnancy tests and counseling, head lice checks, Uber program (limited transportation services for clients to attend appointments), food handler certification classes, car seat safety checks/installations.

Do you service any Moore Residents?

Yes. Some services may have income or other eligibility requirements.

Do you see a need in your services from Moore residents?

The services provided by the Health Department are vital to the health and wellness of Moore residents and are heavily used in the community. Even with the wide range of services provided, the Cleveland County Health Department is not able to meet all the needs of the community. Transportation is particularly difficult in Moore. There are also limited mental health options for community members are uninsured or low income.

Clayton Ramick, Moore Public Schools Foundation for Excellence:

- Our mission is to enhance, enrich, and expand the educational experience of Moore Public Schools students. We specialize in connecting private funding to our public education system. Generally speaking, our mission is lived out in the form of grants to teachers and principals. Outside of that, we assist the district when they have identified needs (Safety enhancements, emergency funding situations, connecting, and some event planning). Over the past 4 years, we have given well over half a million dollars to the district in many different ways.
- This school year, we will have had an impact on virtually every single Moore Public Schools student in some way shape or form.
- The main need, like many others, is funding. We would love to be connected to any person or company that would like to donate to the public education system.

Julia, Center for Child & Family Services:

The agency provides the following services for Cleveland County:

Parental classes for DHS cases (divorce, etc), some in Moore, Boy & Girl programs in Norman Only, Baby classes for teen pregnancies and first-time pregnancies, Diaper and wipes pantry (free of charge/no income or other information obtained), and Trauma therapy for minors.

 The agency has seen an increase in the Diaper/Wipes services and the number of families served since the COVID emergency; however, the services needed have already begun to decline.

· Bill Vanbuskirk, First Moore Baptist Church:

 First Moore Baptist Church has operated our Care Center for more than 15 years. We make food and clothing items available for residents living within the Moore Public School service area and our distribution day is each Monday of the month. The service hours are from 10:00am to 1:00pm and from 5:30pm to 7:00pm.Additionally, we have a public park and pavilion area, a public Disc Golf course, and a recreation area that



301 N. Broadway, Moore, OK 73160 | (405) 793-5000 | www.cityofmoore.com

includes an indoor walking track, two basketball courts, two racket ball courts, a weight and fitness room, along with shower and locker rooms.



PUBLIC NOTICE

Public Hearing for the 2020 Community Development Block Grant (CDBG) Program

Community Public Hearing: May 21, 2020 at 5:30 pm, Moore City Hall, 301 N. Broadway.

The City of Moore will receive Community Development Block Grant (CDBG) funds from the US Department of Housing and Urban Development (HUD). CDBG funds can support a broad range of community projects and activities, provided such projects and activities meet one or more of the following national objectives: 1) benefit low and moderate-income persons; 2) aid in the prevention and elimination of slum or blight; or 3) meet other community development needs of a particular urgency and for which other funding sources are not available.

The City of Moore has scheduled a Community-Wide public hearing to obtain citizen input and explain the CDBG Entitlement Program, eligible activities, and related matters.

The Public Hearing is open to all residents of Moore and any persons or organizations desiring to speak on this matter will be afforded an opportunity to be heard. The City of Moore encourages participation from all its citizens. If participation at any public hearing is not possible due to a disability (such as a hearing or speech disability) or language barrier, notification to the City Clerk at least forty-eight (48) hours prior to the scheduled public hearing is encouraged to allow the City to make the necessary accommodations.

Any questions or comments regarding the CDBG Program may be directed to Kahley Gilbert, Project-Grants Manager, at (405) 793-4571 or 301 N. Broadway, Moore, Oklahoma, 73160 or email at kgilbert@cityofmoore.com.

This notice is posted at the following locations: Moore City Hall, 301 N. Broadway and www.cityofmoore.com.

Publish Date: Thursday, May 14, 2020

NOTICE OF ASSISTANCE AT THE PUBLIC MEETINGS

The City of Moore encourages participation from all its citizens. If participation at any public meeting is not possible due to a disability (such as a hearing or speech disability) or language barrier, notification to the City Clerk at least forty-eight (48) hours prior to the scheduled public meeting is encouraged to allow the City to make the necessary accommodations.

PUBLIC NOTICE

Public Hearing for the 2020 Community Development Block Grant (CDBG) Program

Community Public Hearing: May 21, 2020 at 5:30 pm, Moore City Hall, 301 N. Broadway.

The City of Moore will receive Community Development Block Grant (CDBG) funds from the US Department of Housing and Urban Development (HUD). CDBG funds can support a broad range of community projects and activities, provided such projects and activities meet one or more of the following netional objectives: 1) benefit low and moderate-income persons; 2) aid in the prevention and elimination and sum or blight; or 3) meet other community development, needs of a particular urgency and for which other funding sources are not available.

The City of Moore has scheduled a Community-Wide public hearing to obtain citizen input and explain the CDBG Entitlement Program, eligible activities, and related matters.

The Public Hearing is open to all residents of Moore and any persons or organizations destring to speak or this matter will be afforded an opportunity to be heard. The City of Moore encourages participation from all its ditizens. If participation at any public hearing is not possible due to a distability (such as a hearing or speech disability) or language barrier, notification to the City Cierk at least forty-eight (48) hours prior to the scheduled public hearing is encouraged to allow the City to make the necessary accommodations.

Any questions or comments regarding the CDBG Program may be directed to Kahley Gilbert, Project-Grants Manager, at (405) 793-4571 or 301 N. Broadway, Moore, Oklahoma, 73160 or email at kgilbertigidt yefmoore.com.

This notice is posted at the following locations: Moore City Hall, 301 N. Broadway and <u>Www.cityofmoore.com</u>.

Publish Date: Thursday, May 14, 2020

NOTICE OF ASSISTANCE AT THE PUBLIC MEETINGS
The City of Moore encourages participation from all its citizens, if participation at any public moething is not possible due to a disability (such as a hearing or speech disability) or language barrier, notification to the City Clark at least forty-eight (48) hours prior to the scheduled public meeting is encouraged to allow the City to make the necessary accommodations.

STATE OF OKLAHOMA. COUNTY OF OKLAHOMA

Affidavit of Publication

Terri Roberts, of lawful age, being first duly sworn, upon oath deposes and says that she/he is the <u>Classified Legal Notice</u> Admin, of GateHouse Media Oklahoma Holdings, Inc., a corporation, which is the publisher of The Oklahoman which is a daily newspaper of general circulation in the State of Oklahoma, and which is a daily newspaper published in Oklahoma County and having paid general circulation therein; that said newspaper has been continuously and uninterruptedly published in said county and state for a period of more than one hundred and four consecutive weeks next prior to the first publication of the notice attached hereto, and that said notice was published in the following issues of said newspaper, namely:

CITY OF MOORE 78413

AdNumber Publication 0000571452-01 OC- The Oklahoman

Page

Date 05/14/2020

Date: 05/15/2020

Terri Roberts

Subscribed and sworn to be me before this date : 05/15/2020

Brokes Notary: Melody Bishop Date: 05/15/2020

ODY Brown MELODY BISHOW # 200. EXP. 01/0. OF OKLAND OF OKLAH

301 N BROADWAY ST, MOORE, OK 73160, USA

0000571452



pleos/Employment

Servicios/Services

Varios/Miscellane

su anuncio (Get your advertising)

t. (405)632.1934

f. (405)635.3440 • ellatinonews@hotmail.co

EMPLEOS/EMPLOYMENT



AVISO PÚBLICO

iencia Pública para el Programa de Subvenciones Bloques de Desarrollo Comunitario (CDBG) 2020

ncia Pública Comunitaria: 21 de mayo de 2020 a las 5:30 p.m.,Moore City Hall, 301 N. Broadway.

de Monre recibirá fondos de Community Development Bluck Grant (CDBG) del ento de Vivienda y Desarrollo Urbano (HUD, por sus siglas en inglés). Los fondos i pueden apoyar una amplia gama de proyectos y actividades comunitarias, siempre s proyectos y actividades cumplan uno o más de los siguientes objetivos nacionales; iar a las personas de ingresus bajos y moderados; 2) ayuda en la prevención y elimina plaga; o 3) satisfacer otras necesidades de desarrollo comunitario de una urgencia y para las que no se dispone de otras fuentes de financiación.

de Moure ha programado una audiencia pública en toda la comunidad para obtener la e los ciudadanos y explicar el Programa de Derechos de CDBG, actividades elegibles relacionados.

WIC ESTA AQUI PARA 1

MUJERES, BEBÉS Y NIÑOS HASIALOS: NO ESTÁS SEGURO SI CALIFICA LLÁMANOS AL 1-800 492-3! PARA HACER UNA CITA E

PARA HACER UNA CITA E





Consolidated Plan MOORE 160

La ciudad de Moore recibirá tondos de Community Development Data inglés). Los fondos Departamento de Vivienda y Desarrollo Urbano (HUD, por sus siglas en inglés). Los fondos del CDBG pueden apoyar una amplia gama de proyectos y actividades comunitarias, siempre que dichos proyectos y actividades cumplan uno o más de los siguientes objetivos nacionales:

1) beneficiar a las personas de ingresos hajos y moderados; 2) ayuda en la prevención y eliminación de la plaga; o 3) satisfacer otras necesidades de desarrollo comunitario de una urgencia particular y para las que no se dispone de otras fuentes de financiación.

f a ciudad de Moore ha programado una audiencia pública en toda la comunidad para obtener la opinión de los ciudadaras y explicar el Programa de Derechos de CDBG, actividades elegibles y asuntos relacionados.

La Audiencia Pública está abierta a todos los residentes de Moure y cualquier persona u organización que desee hablar sobre este asunto tendrá la oportunidad de ser escuchada. La ciudad de Moore fomenta la participación de rodos sus ciudadanos. Si la participación en cualquier audiencia pública no es posible debido a una discapacidad autitiva o del habla o una barrera, del lenguaje, se recomienda una notificación al Secretario de la Ciudad al menos cuarenta y ocho (48) horas antes de la audiencia pública programada para permitir que la Ciudad haga las adaptaciones necesarias.

Cualquier pregunta o comentario con respecto al Programa CDBG puede ser dirigido a Kahley Gilbert, Gerente de Subvenciones de Proyectos, al (405) 793-4571 o 301 N. Broadway, Moore, Oklahoma, 73160 o correo electrónico a kgilbert@cityofmoore.com.

Este aviso se publica en los siguientes lugares: Moore City Half, 301 N. Broadway y www. cityofmoore.com.

AVISO DE ASISTENCIA EN LAS REUNIONES PUBLICAS

La Ciudad de Moore fomenta la participación de todos sus ciudadanos. Si la participación en cuatquier reunión pública no es posible debido a una discapacidad auditiva o del habla o una barrera del idioma, se recomienda la notificación al Secretario de la Ciudad al menos cuarenta y acho (48) horas antes de la reunión pública programada para permitir que la Ciudad haga las adaptaciones necesarias..

FOR SALE:5 to 60
Acres , Starting price
\$45,000/5 acres, East
of Norman/ off of hwy 9.
Large trees, great views
and ponds. Will finance
405-386-6629

SE VENDE

5 A 60 Acres. Precio \$45,000/5 acres. Al este de Norman/ fuera de la autopista 9, Grandes árboles, excelentes vista y ponds. Financiamos 405-386-6629

Juez Municipal Especial (Tiempo Parcial).

La ciudad de Oklahoma City aceptará solicitudes desde el 10de marzo de2020 hasta el 10de abril, 2020. Los requisitos incluyen la residencia en Oklahoma City y un mínimo de cuatro años de experiencia como abogado practicante con licencia en el estado de Oklahoma. Para obtener más información y aplicación vaya a www.okc.gov.



Mayra Paddlety

Su egente local de Farmers 4432 N MERIDIAN AVE

OKLAHOMA CITY, OK 73112 MPADOLFTY@FARMERSAGENT.COM

Exámenes Ocular

Lentes Regulares



301 N. Broadway, Moore, OK 73160 | (405) 793-5000 | www.cityofmoore.com

MINUTES OF THE COMMUNITY DEVELOPMENT BLOCK GRANT (CDBG) ADVISORY COMMITTEE May 21, 2020

The Community Development Block Grant Advisory Committee of the City of Moore, Oklahoma held a meeting on May 21, 2020 in the Council Chambers, Moore City Hall, 301 North Broadway, Moore, Oklahoma.

Agenda Item No. 1: ROLL CALL

Chairman Louie Williams asks for roll to be called for the Community Development Block Grant Advisory Committee. The following members reported present:

Louie Williams Ralph Sherrard Kelley Mattocks Mark Hamm

Sean Evans Janie Milum

Absent: Melissa Hunt

Agenda Item No. 2:

Staff: Kahley Gilbert, Grants Manager/Recording Secretary, Katlin Wallace, Administrative Assistant, Doris Levy Accountant II

PLEDGE OF ALLEGIANCE

Agenda Item No. 3: CITY STAFF ANNOUNCEMENTS

Kahley Gilbert, Project Grants Manager, gives an updated on The Curve and states the new projected completion date is November 2020. The completion date has been pushed back due to weather delays and the COVID-19 Pandemic has made supplies harder to find. They are setting up the temporary property management trailer and it should be up and running in the next couple of weeks.

Chairman Louie Williams asks where the property management trailer will be located. Kahley states that it will be located at the corner of 17th and Max Morgan Boulevard and that the phone number and email for inquiries about the Curve are on the City Website.

Kahley talks about the COVID-19, CDBG-CV funding through the CARES Act and that the Grocery Assistance; Utility, Rental, and Mortgage Assistance; and Home Deliver Meals program has been funded by HUD and underway. She asks that if any of the members encounter a citizen in need to send them our direction and we can get them in contact with the correct agency for assistance.

May 21, 2020 CDBG Advisory Committee Meeting

Sean Evans asks where citizens can locate the applications. Kahley states that for the Utility, Rental, and Mortgage Assistance Program they can contact Central Oklahoma Community Action Agency since they will be administering the program and their office is located in Norman. They are currently searching for a Moore location to office out of and hoping to move in the summer. They have been trying to work from home as much as possible so it would be best to contact them by phone or through email. Kahley states that Grocery Assistance will be available through the Moore Food and Resource Center off Shields. Their information will be on the City Website and posted on Facebook.

Agenda Item No. 4: APPROVAL OF MINUTES OF THE NOVEMBER 21, 2019 CDBG ADVISORY COMMITTEE MEETING

Chairman Louie Williams asks if there are any questions or comments. No one has any questions or comments.

Motion: Ralph Sherrard makes a motion to approve the minutes of the November 21, 2019 CDBG

Advisory Committee Meeting. Kelley Mattocks seconds the motion. Roll is called.

CDBG Committee:

Ayes: Mark Hamm Janie Milum Ralph Sherrard Kelley Mattocks

Louie Williams Sean Evans

Nays: Abstained:

Absent: Melissa Hunt

Before announcing Agenda Item No. 5 Chairman Louie Williams announces that we have rearranged the Schedule since we are utilizing Zoom and because we will be going into executive session. Citizens to be heard was moved to Item No. 5.

Agenda Item No. 5: CITIZENS TO BE HEARD

Chairman Louie Williams asks if anyone would like to address the Committee. No citizens were present.

Agenda Item No. 6: PUBLIC SERVICE APPLICANT PRESENTATIONS

Chairman Louie Williams states that Aging Services will present first.

The Executive Director, Tammy Vaughn, presents the program for Aging Services. They are requesting \$20,000.00 in funding. Funding would be for the following financial components: \$17,000.00 to cover the cost of 3,400 delivered meals and \$3,000.00 to cover the cost of 405 hours worked by a site aid who helped package the meals and assist with the home delivered meals program.

Tammy explains the target population group is individuals who are 60 years or older living within the city limits of Moore and homebound. Aging Services uses an intake assessment form to determine their eligibility for the program. They provide the opportunity for a suggested donation of \$2.25 and the meal is provided whether or not the donation is made. All donations received for home delivered meals funds the provision of Moore home delivered meals.

May 21, 2020 CDBG Advisory Committee Meeting

Tammy Explains that Aging Services is not just providing home delivered meals Monday through Friday with 1/3 RDA nutrition, but they also conduct wellness checks, volunteerism, and a quick social interaction for homebound seniors. These opportunities have never been more important than during the COVID-19 pandemic. Savannah House, in Moore, has many vulnerable seniors who do not currently want to leave their homes or have someone come into their home due to the pandemic. Aging Services was able to provide an additional 35 seniors with meals, seven days a week. In addition to those 35 seniors, Aging Services has added another 21 seniors to their home delivered meal route. Four additional meal routes have been added due to the increase in need for meals since COVID-19 started. Aging Services has provided 175 wellness calls to seniors and they have been extremely important because of isolation and because seniors cannot currently be served at the congregate meal site. They have served 424 unduplicated seniors with 38,684 meals. Tammy states that at the Bran Senior Center they have 48 volunteers on 15 routes delivering meals and that it has been especially important because all meals are currently being home delivered.

They are honored and privileged to have been awarded Moore, CDBG funding since December 2010. As a subrecipient, Aging Services has implemented and administered CDBG funded activities according to the federal requirements and their yearly monitoring review has always been positive. Aging Services is always making diligent efforts to comply with Federal Requirements.

Tammy states they have not been able to perform their annual survey due to COVID-19; however, in the past seniors have stated that they feel happier, stronger, and more positive about their future. Many have stated that the little visits with the volunteers have helped them feel less isolated. Aging Services ability to provide home delivered meals is because of the CDBG funds HUD provides. Tammy wants to thank the Committee, City, and HUD for the consideration of the grant funds for FY20.

Kelley Mattocks asks if Aging Services is having additional costs of delivering meals with no contact or limited contact due to the pandemic. Tammy Vaughn states that they have seen several rises in costs and a lot of it is coming from the transition of delivering five meals a week to seven. She also mentions that they can only deliver frozen meals right now or shelf stable and finding storage is difficult to get right now. Aging Services also likes to add on a snack to the home delivered meals and the Community of Moore has been involved in helping do so by donating snack items. The State recommended that seniors with Advantage receive two meals in a day, resulting in 14 meals delivered per week due to the pandemic.

Chairman Louie Williams asks for confirmation that the home delivered meals are frozen. Tammy says they are frozen and/or shelf stable. Starting May 26, 2020 Aging Services will start a drive-thru at the congregate meal site for seniors who are able to come by.

Kahley asks if the 442 unduplicated clients served is with the congregate meal site and the home delivered meals just for the City of Moore. Tammy answers yes and that the requested funds would serve 24 seniors in Moore.

Chairman Louie Williams calls on Bethesda to present.

Executive Director Travis Humphrey presents on Bethesda's program. Bethesda means, "Healing waters" and that is what they focus on: healing. Bethesda serves sexually abused children who are ages 3-18 and their non-offending caregivers through individual, group, and family sessions. They do not charge for any of their services and want to make sure there are no barriers between a child and the opportunity to heal from this form

May 21, 2020 CDBG Advisory Committee Meeting

of trauma. With this kind of trauma, there are long term ramifications if left untreated: eating disorders, sleeping disorders, depression, suicide, difficulty building or maintaining healthy relationships, trust issues, and difficulty in school. We know that this trauma can have a lifelong impact on the child and we want to make a difference.

Oklahoma ranks as the worst state when it comes to adverse childhood experiences. Bethesda is glad to be there for these families in their time of need. The CDBG committee and the City of Moore helps make this possible. Bethesda works closely with DHS, the Police Department, The Care Center, and Marry Abbott Children's House. Bethesda is requesting \$10,512 to provide services to Moore residents who have no underwriting for these type of services.

The services we provide include an initial assessment for both the child and caregiver, followed by individual and group counseling sessions. Group sessions are the most common way of providing treatment at Bethesda, because they help break down many barriers for our clients. Clients are typically in treatment for 6-9 months.

Bethesda also provides a wonderful outpatient summer camp program. It is a one week, day camp, where they are at the agency Monday through Friday. The crafts and games at this day camp are infused with therapeutic directives. Therapists have reported that one week of summer camp will capture 3-4 months of progress of treatment. Last summer Bethesda had many applicants for the summer camp and did not want to turn anyone away so they added a fourth camp.

Our team of therapists are professional counselors who have gone on to additional training: trauma focused treatment and have gone on further for National Certification in cognitive behavioral therapy. In addition to that baseline model of treatment, Bethesda utilizes art, music, and play therapy in sessions. Even though Bethesda is a small non-profit organization that does not charge clients for services, they have one of the best teams of experts that provide this treatment.

Louie Williams asks Mr. Humphrey to explain in further detail how they receive their referrals. Travis states that DHS is the principal source of referrals; the second is Marry Abbott Children's House, and the Care Center in Oklahoma City.

Mark Hamm asks what the average treatment time is for clients in this program. Mr. Humphrey states the average time for treatment is 6-9 months and the clients usually receive treatment once a week. However, if the clients are also doing group sessions then they have treatment twice a week.

Kelley Mattocks asks how many clients Bethesda will be able to treat for the requested funds of \$10,512. Mr. Humphrey answers around 19 Moore Citizens.

Kahley Gilbert asks for an update on a new housing location for Bethesda. Mr. Humphrey explains that before the pandemic, they had great steam moving forward with a new location and they even had success with the City of Norman rezoning a location. However, the earmarked funds from different private foundations could not allocate that money to Bethesda with the pandemic and that money went to help other non-profits keep their doors open during the pandemic. This has postponed Bethesda's campaign until October 2020. The general Contractor has donated his time completely and Johnson Controls has donated an HVAC system for the location off Berry and Boyd. Bethesda is very excited about the newer building and the visibility of it.

May 21, 2020 CDBG Advisory Committee Meeting

Louie Williams call on Mary Abbott Children's House.

Forensic Interviewer, Hannah Showalter and Family Advocate, Ronnie Roney presents for Mary Abbott Children's House. Mary Abbott Children's House is a Child Advocacy Center and they respond to children and families who are victim to abuse. Mary Abbott really strives to make the process as comfortable as possible for the Children and make them feel empowered. When a child comes in to the facility they are greeted by one of the therapy dogs, toys, playground area, and a fish tank where they can relax and be comfortable. The Forensic Interviewer will then come out, greet the child, and let them know that this is a safe place to talk, and show them to a comfortable room for them to make their disclosure. At the appointment, the interviewers are watching live so that the interview does not have to be repeated multiple times. Before the client leaves, they get the chance to put their handprint on the wall, as hundreds of other kids have done, and this shows them that they are not alone. A family advocate talks to the caregivers and walks them through every step of the process. The staff ensures that the child realizes that their words have power and that they view them as a hero. Ronnie Roney shares an example of a young girl who left feeling empowered and like a hero after visiting Mary Abbott Children's House.

Hannah Showalter states that if awarded the requested funds, it would support their forensic interviewing program. The referrals sent to Mary Abbott Children's House have exponentially grown as the community learns more about their services. The requested funds would also be used to support the team meetings, which are important for child abuse investigations. They help make sure no child is left behind and that everyone in the family receives services. On top of that, the funds will support the family advocates and ensuring that they are not giving every family just a handbook for how to handle these situations, but a person to talk to and to let them know they are not alone in this situation. Ronnie Roney states that research shows that supporting the caregivers is one of the biggest factors in a child's healing.

Chairman Louie Williams states that since this is the first time speaking to Mary Abbott House he would like them to speak on their organization: size, how many people work there, etc. Hannah Showalter answers with eight full time staff members and two part time. Mary Abbott Children's House is co-housed with DHS partners and the Norman Police Department partners as well.

Chairman Louie Williams asks that when they spoke about the interviewers watching the interviews live they were in fact speaking about the Police Officers. Hannah Showalter says yes, it would be anyone involved in the child's case: DHS workers and Law Enforcement.

Chairman Louie Williams asks them to speak on how they are able to help children from the Moore area and if they see children from Moore currently. Hannah Showalter states that they do currently assist children from Moore. Last year they served around 600 clients total and 22% or 131 were from Moore.

Kelley Mattocks asks how referrals are made to Mary Abbott Children's House. Hannah Showalter answers that all referrals come from DHS or Law Enforcement. They do not take parent's referrals, but rather direct the parents to DHS or law Enforcement who know to utilize Mary Abbott Children's House. Moore PD and Norman PD are well versed on Mary Abbott Children's House as a child advocacy center and when to utilize them.

Sean Evans asks them to speak about their presence in Moore and how families know they exist. Ronnie Roney explains that they host an annual resource fair and they invite any agencies in the Cleveland County

May 21, 2020 CDBG Advisory Committee Meeting

Area. It is stated that Moore DHS knows about Mary Abbott's services. There is a very big social networking presence where Mary Abbott educates others about their services.

Kelley Mattocks asks if there is an average cost per interview session. Hannah Showalter explains that each session can vary, but they calculated the average session to cost over \$432 and the case reviews \$224. Everything they do is free, but they were able to calculate the average cost of an interview from a general average.

Kahley Gilbert asks where they are located. Hannah Showalter states that they are located off Symmes Street in Norman, behind the Hiland Dairy Factory.

Chairman Louie Williams asks if they have to go through the process of turning people away at all. They state they do not turn anyone away and they are open 24 hours seven days a week.

Executive Director, Andree Danley talks about how the District Attorney's office likes to see that the children have had a Forensic Interview, because it is a very controlled interview and the abuser tends to be more highly prosecuted. They discuss how with the pandemic kids are more at risk and less likely to receive help, because teachers are the number one source of seeing the signs of abuse and reporting.

Chairman Louie Williams calls on Metro Fair Housing.

Executive Director, Mary Dulan speaks on Metropolitan Fair Housing Council. Mary walks the Committee and those present at the meeting through their PowerPoint.

Their mission statement is Metropolitan Fair Housing is a non-profit agency dedicated to the creation of racial and economically integrated communities and elimination of housing discrimination. Their agency was founded in 1978. They are a 501c(3) organization. They provide free fair housing services to victims of housing discrimination, landlord tenant counseling, mediation, fair housing training. The City of Moore has been a member, each fair housing month, of their statewide fair housing activities.

The activities they provide are Fair Housing resources about housing discrimination and they respond to complaints of unfair treatment by housing providers. They conduct Fair Housing and Fair Lending outreach training throughout the State of Oklahoma. Their goal is to educate about fair and open housing. They have provided resources to Moore since their founding, but it makes a difference when they can take their fair housing grant and leverage it with City of Moore dollars to expand services. They provide counseling services in person or over the telephone, investigative and testing services, and intake. They conduct an intake of over 900 complaints per year. Less than 50 are filed with HUD, because they pride themselves on providing education remedies to the complaining party as well as the responding party. Mediation services between tenant and property owner are also conduct by Metro Fair Housing. In the past three years, Metro Fair Housing has had at least two major settlements for \$800,000 for seven women who were victims of sexual harassment and another settlement for \$50,000 for a homeowner who was harassed by the property owner at a mobile home park, because of her request for reasonable accommodation.

Mary Dulan gives an overview of what they reported in The City of Moore's ongoing Analysis of Impediments to Fair Housing Choice. Over a period from October 1, 2015 through September 30, 2019, 63 allegations of housing discrimination were processed for Moore. The case complaints were classified as follows: one race,

May 21, 2020 CDBG Advisory Committee Meeting

13 familial status, 21 disability, one income source, 27 renter's rights and or counselor or mediation. Twelve formal housing discrimination complaints were filed with HUD, after Metro Fair Housing exhausted all other sources of remedy, were classified as the following: one complaint settled-\$1,262.50; one complaint settled was Non-Monetary Recovery; one complaint was Renter and Landlord settled privately; one complaint was a lack of jurisdiction; and eight complaints were HUD issued "No Cause" determinations. There were twenty formal requests for reasonable accommodation (RA) submitted to housing providers by Metro Fair Housing Council for Moore. There were 20 formal RA requests submitted to providers for disabled Moore residents: housing providers granted twelve requests and housing providers denied eight requests. Seven of the eight denied residents filed formal housing discrimination complaints with HUD/FHEO. In the past year, 14 complaints were processed for the City of Moore; however, their offices were affected by the furlough that had happened. Mary Dulan lists out those on the Metro Fair Housing Council Board of Directors, and states one is actually a resident of Moore.

Chairman Louie Williams calls on Moore Youth and Family to present.

Executive Director, Lisa Williams speaks on Moore Youth and Family. The first request is \$8,000.00 for the positive adolescence social skills program. This program is a twelve-hour curriculum based program that involves the kids and the youth. These kids have come to the attention of the court, because a misdemeanor of offense. Their goal is to have this program to help the kids from entering the system any further; it is truly an early intervention program. Lisa Williams state the one reason why this program is such a success is that the parents are required to attend class with the children. The majority of referrals come from the Moore Municipal Court. Judge Rogers has stated that she appreciates the program and would like to see an anger management program come from Moore Youth and Family. Because many of the programs are conducted in groups, when the state of emergency was declared, this program was suspended; however, they will slowly integrate them back when safe to do so. Three additional staff were hired to be able to help break up the groups into smaller attendance per session. Therapy services were never discontinued. Services for this particular program are three weeks long and held on Tuesdays, Thursdays, and Saturdays. This program is designed not only to help the kids, but to help the parents as well. This is not a program parents are excited to attend, but after taking the course, many take a survey and say they are pleased, happy, and grateful that they received that support. The curriculum is appropriate for kids ages 13-18. Younger kids who are needing to take the course are individually helped. All kids entering this program go through an initial assessment to make sure that this program is the best fit and there are no other underlying issues. This program is based on a nationally recognized evidence based model. Facilitators go through a training process provided by Oklahoma Marriage Institute and are mentored through one class with a trained facilitator. Last year 123 youths were referred to the program. Parents now have the option to pay a fine instead of attending the class, which has contributed to the decline of referrals. Moore Youth and Family are preparing for budget cuts next year due to the pandemic and will do their best to keeping all the programs alive. The CDBG funding will help keep the programs alive.

The school-based services program is ran by Lisa McDonald. She was the coordinator for the Disaster Recovery Services and that facility closed down on March 2020. The request for the early intervention prevention program is for \$8,000. The kids are not struggling to the point where they have behavioral problems, but there are red flags with these kids. Unfortunately, this community has suffered many tragedies and this program has allowed us to be there when the tragedies do occur. Our goal is to teach these kids healthy coping skills and offer assistance in identifying and dealing with their concern. There are groups that help with stress, anxiety, and grief. This program and the CDBG funding allows for support of the school counselors. After the tragedy at the Moore high school, we were able to help the kids, the counselors, and the administration. The

May 21, 2020 CDBG Advisory Committee Meeting

referrals are usually through the school counselors or principals and last year there were 265 kids referred. One hundred and twenty five of them were anonymous students in that they were provided with more linkage services rather than the individual or group services. Eighty-five percent of the kids received individual services and fifteen percent went through group services. Although the pandemic hit, these school-based services were able to continue through telehealth services. Because Moore Youth and Family end up going through the parents for permission to conduct these services with their child, they get the chance to check in with them and see how they are doing and if we can connect them with any services for support they need.

Mark Hamm asks if Moore Youth and Family has reached out to the Moore Public Schools Foundation for any possible support since they work through the schools. Lisa Williams states that that is a great question and they have not yet, but plan on doing so.

Sean Evans asks if there is a way to quantify the costs per child served. He brings up the fact that it looks like it costs twice as much to serve the children in the community-based program versus the school-based program. Lisa Williams states that that is correct and it is because the community-based program is a higher level of care. She explains that the assessment that is carried out is not done with the community-based program and that costs a great deal. The higher cost is also because both the child and parent are getting services in the community-based program.

Kelley Mattocks asks if the funds for these programs are earmarked. Lisa Williams confirms that the funds are earmarked, \$8,000.00 for each program.

Agenda Item No. 7: EXECUTIVE SESSION

Agenda Item No. 8: FUNDING ANNOUNCEMENTS

Chairman Louie Williams announces the committee is back from executive session. He calls for a motion.

Motion: Sean Evans makes a motion to award Metropolitan Fair Housing Council- \$5,500 and the Public Services as follows: Aging Services- \$5,000 from the CARES Act funding and \$15,000 through FY20 CDBG funding; Bethesda \$10,172, Moore Youth and Family Community Based Program \$8,000, Moore Youth and Family School Based Program \$8,0000, Mary Abbott Children's House with \$10,000. Kelley Mattocks and Janie Milum both second the motion. Roll is called.

CDBG Committee:

Ayes: Janie Milum Kelley Mattocks Louie Williams Mark Hamm

Ralph Sherrard Sean Evans

Nays: Abstained:

Absent: Melissa Hunt

May 21, 2020 CDBG Advisory Committee Meeting

Agenda Item No. 7: ADJOURNMENT

Motion: Mark Hamm makes a motion to adjourn. Kelley Mattocks seconds the motion. Roll is

called.

Abstained:

CDBG Committee:

Ayes: Sean Evans Mark Hamm Kelley Mattocks Janie Milum

Ralph Sherrard Louie Williams Nays:

Absent: Melissa Hunt

RECORDED FROM NOTES & TRANSCRIBED BY Katlin Wallace, Administrative Assistant

May 21, 2020 CDBG Advisory Committee Meeting



301 N. Broadway, Moore, OK 73160 | (405) 793-5000 | www.cityofmoore.com

Notice for Public Hearing City of Moore

Notice is hereby given that the City of Moore's proposed Five-Year Consolidated Plan 2020-2024 and One-Year Action Plan for the federal fiscal year commencing on October 1, 2020, including Community Development Objectives and Projected Use of Funds for the First Year of the Community Development Block Grant (CDBG) Program will be brought up for public hearing at the CDBG Advisory Committee Meeting on Thursday, June 25, 2020 at 5:30p.m. and at the City Council Meeting on Monday, July 20, 2020 at 6:30p.m. in the Council Chambers at Moore City Hall, 301. N. Broadway, Moore, OK at which time and place any and all persons may appear to comment on the said proposal prior to its submission to the U.S. Department of Housing and Urban Development. The Moore City Council will consider the plan for approval during a regularly scheduled City Council meeting on Monday, July 20, 2020 at 6:30p.m. in the Council Chambers at Moore City Hall, 301. N. Broadway, Moore, OK. No projects are proposed in a floodplain.

Preparation of the Consolidated Plan included: consultation by the City of Moore with other public and private agencies that provide housing assistance, health services, and social services; and an extensive citizen participation process in compliance with a Citizen Participation Plan that was prepared with the input of citizens and the Community Development Block Grant Advisory Committee.

The Five-Year Consolidated Plan includes the process used to formulate the plan, a summary of the citizen participation process, and priority needs analysis and strategies for: homelessness, housing special needs populations, and non-housing community development needs including infrastructure, public services and facilities, and economic development. The first year Action Plan has detailed information on which projects are proposed with funding available for the first of the five years of the plan.

The proposed First Year Action Plan summarizes funds expected to be available for use in the next federal fiscal year, and contains recommendations for the use of those funds. One Hundred Percent of the funds are proposed to primarily benefit low-to-moderate income persons. A summary is as follows:

Anticipated Funds:

2020 CDBG Program Funds: \$340,784.00

Recommended Use of Funds:

City Project(s)/Infrastructure \$221,510.20

Public Services \$51,117.00

Administration \$68,156.80

Copies of the draft of the proposed Five Year Consolidate Plan 2020-2024 and the First Year Action Plan are available for review during normal business hours at the following locations:

- ✓ Community Development Department, Moore City Hall, 301 N. Broadway
- ✓ Moore Public Library, 201 S. Howard,
- ✓ Brand Senior Center, 507 E. Main

The documents are also available on the City's website https://www.cityofmoore.com/. Any comments or views of citizens received in writing during the comment period, or orally at the public hearing, will be considered in preparing the consolidated plan and the first year action plan. A summary of the comments or views, and a summary of any comments or views not accepted and the reasons therefore, shall be attached to the final consolidated plan. The City of Moore Capital Planning & Resiliency Department must receive comments no later than July 20, 2020.

NOTICE OF ASSISTANCE AT THE PUBLIC MEETINGS

The City of Moore encourages participation from all its citizens. If participation at any public meeting is not possible due to a disability (such as a hearing or speech disability) notification to the City Clerk at least forty-eight (48) hours prior to the scheduled public meeting is encouraged to allow the City to make the necessary accommodations.

Consolidated Plan MOORE 172

Notice for Public Hearing City of Moore

City of Moore

City of Moore's proposed Five-Year

Consolidated Plan 2020-2024 and One-Year Action Plan for the foderal fiscal year commencing on October 1, 2020, including Community
Development Objectives and Projected Use of Funds for the First
Year of the Community Development Block Grant (CDBG) Program
will be brought up for public hearing at the CDBG Advisory Committee Meeting on Thursday, June 25, 2020 at 5:30p.m. and at the City
Council Meeting on Monday, July 20, 2020 at 6:30p.m. in the Council
Chambers at Moore City Hall, 301. N. Broadway, Moore, CK at which
time and piace any and all persons may appear to comment on the
sald proposal prior to its submission to the U.S. Department of Hossald proposal prior to its submission to the U.S. Department of Hosplan for approval during a regularly scheduled City Council meeting
on Manday, July 20, 2020 at 6:30p.m. in the Council chambers at
Moore City Hall, 301. N. Broadway, Moore, OK. No projects are pro-

Preparation of the Consolidated Plan included: consultation by the City of Moore with other public and private agencies that provide housing assistance, health services, and social services; and an extensive citizen participation process in compliance with a Citizen Participation Plan that was prepared with the input of citizens and the Community Development Block Grant Advisory Committee.

The Five-Year Consolidated Plan includes the process used to formulate the plan, a summary of the citizen participation process, and printly needs analysis and strategies for; homelessness, housing special needs populations, and non-housing community development needs including infrastructure, public services and facilities, and economic development. The first year Action Plan has detailed infrarmation on which projects are proposed with funding available for the first of the five years of the plan.

The proposed First Year Action Plan summarizes funds expected to be available for use in the next federal fiscal year, and contains recommendations for the use of those funds. One Hundred Percent of the funds are proposed to primarily benefit low-to-moderate income persons. A summary is as follows:

Anticipated Funds: 2020 CDBG Program Funds:

\$340,784.00

Recommended Use of Funds: City Project(s)/infrastructure Public Services Administration

\$221,510.20

Copies of the draft of the proposed Five Year Consolidate Plan 2020-2024 and the First Year Action Plan are available for review during normal business hours at the following locations:

Community Development Department, Moore City Hall, 301 N. Broadway Moore Public Library, 201 S. Howard, Brand Senior Center, 507 E. Main

The documents are also available on the City's website https://www.cityofmoore.com/. Any comments or views of citizens received in writing during the comment period, or orally at the public hearing, will be considered in preparing the consolicated plan and the first year action plan. A summary of the comments or views, and a summary of any comments or views, not accepted and the reasons therefore, shall be ettached to the final consolidated plan. The City of Moore Capital Planning & Resilling Department must receive comments no later than July 20, 2020.

NOTICE OF ASSISTANCE AT THE PUBLIC MEETINGS
The City of Moore encourages participation from all its citizens. If participation at any public meeting is not possible due to a disability (such as a hearing or speech disability) notification to the City Clerk at least forty-eight (48) hours prior to the scheduled public meeting is encouraged to allow the City to make the necessary accommodations.

STATE OF OKLAHOMA, COUNTY OF OKLAHOMA } ss.

Affidavit of Publication

Bryan Miller, of lawful age, being first duly sworn, upon oath deposes and says that she/he is the <u>Classified Legal Notice Admin</u>, of GateHouse Media Oklahoma Holdings, Inc, a corporation, which is the publisher of <u>The Oklahoman</u> which is a daily newspaper of general circulation in the State of Oklahoma, and which is a daily newspaper published in Oklahoma County and having paid general circulation therein; that said newspaper has been continuously and uninterruptedly published in said county and state for a period of more than one hundred and four consecutive weeks next prior to the first publication of the notice attached hereto, and that said notice was published in the following issues of said newspaper, namely:

CITY OF MOORE 78413

AdNumber Publication
0000578669-01 OC- The Oklahoman

Page B7 Date 06/19/2020

08008272 EXP. 08/21/20

Agent: Bryan Miller

Date: 06/19/2020

Subscribed and sworn to be me before this date : 06/19/2020

Notary: Royce A. Parkhurst/

Date: 06/19/2020

0000578669

301 N BROADWAY ST, MOORE, OK 73160, USA

-ATINO Clasificados

Servicios/Services

Varios/Miscellaneous

a) t. (405)632.1934

: (405)635.3440 • ellatinonews@hotmail.com

MPLEOS/EMPLOYMENT

ecio I este de la ides i vista mos



AVISO PÚBLICO Aviso para la Audiencia Pública de Moore

Se notifica que el Plan Consolidado Quinquenal 2020 2024 y el Plan de Acción de un año propuestos por la Ciudud de Moore comienzan el 1 de octubre, 2020, incluyendo los objetivos de desarrollo comunitario y el oso previsto de los fondos para el primer año del programa de subvenciones para el bloque de desarrollo comunitario (CDBG), se presentarán a audiencia pública en la reunión del Contité Consultivo del CDBG el jueves 25 de junio de 2020 a las 5;30p.m., y en la Reunión del Ayuntamiento el lunes 20 de julio de 2020 a las 6;30p.m. en las Cámanas del Consejo en el Ayuntamiento de Moore, 301. N. Broadway, Moore, OK en el momento y lugar de usdas y cada una de las personas pueden asistir para comentar sobre dicha propuesta notes de su presentación al Departamento de Viviendo y Desarrollo Urbano de los Estados Unidos. El Concejo Manicipal de Moore considerará el plun para su aprobación durante una reunión programada regularmente del Ayuntamiento el Junes 20 de julio de 2020 a las 6:30p.m. en las Cámanas del Consejo de Moore Ciry Hall, 301. N. Broadway, Moore, OK. No hay proyectos propuestos en una Hanura de inundación.

a stanrks well to backts poor-C is as-

La preparación del Plan Consolidado incluyé: consulto por purte de la Ciudad de Moore con otras agencios públicas y privadas que proporcionan asistencia de vivienda, servicios de salud y servicios sociales; y un amplio proceso de participación de los ciudadamos en cumplimiento de un Plan de Participación Ciudadana que se preparó con la aportación de los ciudadamos y el Comité Asesor de Subvenciones del Bloque de Desarrollo Comunitario.



El Plan Consolidado Quinquenal incluye el proceso utilizado para formular el plan, un resamen del proceso de participación ciudadana, y antitisis de necesidades prioritarias y estrategias para: personas sin bogor, poblaciones con necesidades especiales de vivienda y necesidades de desarrollo comunitario no habitacio-

Lit Plan Consulidado Quinquenal incluye el proceso utilizado para formular el plan, un resumen del proceso de participación ciudadana y arellisis de necesidades prioritarias y estrategias para: personas sin hogor, poblaciones con necesidades especiules de vivrenda y necesidades de desarrollo comunitario no babitacional, incluyendo infraestructura, servicios e instalaciones públicas y desurrollo ecunómico. El Primer Plan de Acción del año tiene información detallada sobre qué proyectos se proponen con financiación disponible para el primero de los cinco alles de/ plan.

El Plan de Acción del Primer Año propuesto resume los timdos que se espero que estén disponibles para su uso en el próximo año fiscal fodesal, y contiene recomendarsones para el uso de esos fondos. El Cien por ciente de los fondos se propoten principalmente para beneficiar a las personas de ingresos bajos a moderados. Un resumen es el siguiente:

Fondos previstos:

Fondos del Programa CDBG 2020:

\$340,784.00

Uso Recomendado de Fondos:

Proyecto(s) de ciudad/infraestructura.

\$221,510,20

Servicios Públicos:

\$51,277.00

Administración:

\$68,156.80

Servicios Públicos \$51,117.00 Administración \$68,156.80

Las comas del proyecto del Plun Consolidado Quinquenal 2020-2024 propuesto y del Plun de Acción del Primer Año están disponibles para su revisión durante el horario comercial normal en las siguientes obicaciones:

- Departamento de Desarrollo Comunitario, Ayuntamiento de Moore, 301 N. Broadway.
- · Monre Public Library, 201 S. Howard. .
- · Brand Senior Center, 507 E. Main

Los documentos también están disponibles en el sitio web de la ciudad hitps://www.cityofmoore.com/.

Confiquier comentario o punto de vista de los ciudadanos recibidos por escrito durante el período de comentarios, o oralmente en la audiencia pública, será considerado en la preparación del plan consolidado
y el plan de acción del primer año. Se adjuntará al plan consolidado final un resumen de los comentarios
u opiniones no aceptadas y, por lo tanto, un resumen de los comentarios a opiniones. El Departamento de
Planificación y Resiliencia de la Ciudad de Moore debe recibir comentarios a más tardar el 20 de julio de

AVISO DE ASISTENCIA EN LAS REUNIONES PUBLICAS

La Ciudad de Mocce formenta la participación de todos sus ciudadanos. Si la participación en cualquier reunión público no es posible debido a una notificación de discupacidad (como una discapacidad auditiva o del habla) al Secretario de la Ciudad al menos coacenta y coho (48) horas anues de la reunión publica prograndada se aliente a permitir que la ciudad baga las adaptaciones necesarias.

JOB OPORTUNITY:

Wanted Experience Refrigerator Tech In shop apply in person

405-632-0900

DOWNTOWN BUILDERS

Se necesita personal para trabajar en edificios comerciales.

Debe tener experiencia trabajando en armados de metal (metal framing), sheetrock y acabados.

Interesados pueden llamar a Juan Aguayo.

(479) 320-6151

CHAPATE DESIGN Chilly Condney Kevin Garay

COLUMNS Julia Adame Visina Madin Andres Gutterrex

The opinions expressed in articles published are not necessarily those of Eliatino American. The articles and advertising published in Billatino American are copy right reserved.

SACHSREP

Millip Condivoy

tus artículos que se publican en Bitatino American son responsabilidad de quien los escribe y no necesarion acous la responsa de

Consolidated Plan MOORE 175



301 N. Broadway, Moore, OK 73160 | (405) 793-5000 | www.cityofmoore.com

MINUTES OF THE COMMUNITY DEVELOPMENT BLOCK GRANT (CDBG) ADVISORY COMMITTEE June 25, 2020

The Community Development Block Grant Advisory Committee of the City of Moore, Oklahoma held a meeting on June 25, 2020 in the Council Chambers, Moore City Hall, 301 North Broadway, Moore, Oklahoma.

Agenda Item No. 1: ROLL CALL

Chairman Louie Williams asks for roll to be called for the Community Development Block Grant Advisory Committee. The following members reported present:

Janie Milum Ralph Sherrard Louie Williams Sean Evans Melissa Hunt

Absent: Kelley Mattocks Mark Hamm

Staff: Kahley Gilbert, Grants Manager and Katlin Wallace, Administrative Assistant/ Recording Secretary

Agenda Item No. 2: PLEDGE OF ALLEGIANCE

Agenda Item No. 3: APPROVAL OF MINUTES OF THE MAY 21,2020 CDBG ADVISORY

COMMITTEE MEETING

Chairman Louie Williams asks if there are any questions or comments. No one has any questions or comments.

Motion: Ralph Sherrard makes a motion to approve the minutes of the May 21, 2020 CDBG

Advisory Committee Meeting. Janie Milum seconds the motion. Roll is called.

CDBG Committee:

Ayes: Janie Milum Louie Williams Melissa Hunt Ralph Sherrard

Sean Evans

Nays: Abstained:

Absent: Kelley Mattocks Mark Hamm

June 25, 2020 CDBG Advisory Committee Meeting

Agenda Item No. 4: DISCUSS AND CONSIDER THE 2020-2024 FIVE YEAR CONSOLIDATED PLAN, WHICH ALSO INCLUDES THE 2020-2021 ONE YEAR ACTION PLAN FOR THE COMMUNITY DEVELOPMENT BLOCK GRANT PROGRAM AND MAKE RECCOMENDATIONS TO CITY COUNCIL.

Kahley Gilbert explains that every five years the consolidated plan is updated and is required to receive Federal funding through HUD. A Community Needs Survey was published in March of 2020 for Community input and a Community Needs public Meeting was on the schedule, but was cancelled due to COVID-19. Instead the Capital Planning & Resiliency Department reached out through phone and email to Public Services in the area for their input and fourteen responded.

Kahley states that we have strengthened our connection with the Continuum of Care and that Katlin Wallace, Administrative Assistant is on the CoC's Executive Committee. Our department has learned a lot about the services for the homeless. Kahley states that the Community Officers have been involved with the homeless in Moore and have been more involved with the CoC and that our department has established the relationship this year with Sergeant Dickenson and Sergeant Miller. Kahley states that the Community Officers have established a relationship with Emmaus Baptist Church and when there is a report of someone being homeless Emmaus Baptist Church will go out and see how they can assist. Emmaus Baptist Church will, at times, shelter the homeless in a hotel room. Especially if it is storming outside and the emergency shelter available in Norman is full. Emmaus Baptist Church also provides transportation to services since most services are located in Norman. A lot of effort this past year has been focusing on helping the homeless in Moore.

Kahley states that the Point in Time Count Report was completed today and she provided an updated Homeless Section of the Consolidated Plan to the Committee and will go over the updates. The Point in Time (PIT) is for the entirety of Cleveland County. During the PIT 266 Homeless were counted altogether, 146 were unsheltered.

Louie Williams asks for an explanation of what unsheltered means.

Kahley states that unsheltered means that they are not in any kind of emergency shelter or any kind of transitional housing. They are on the streets.

Kahley states that there were no households with children counted during the PIT and everyone counted was an adult. There were 20 Veterans counted altogether and 19 of the 20 were unsheltered. All but four of those counted Veterans are now housed. The CoC is making great efforts to house the homeless, especially Veterans. The information that was originally in the packet was 2019's information and Kahley updated the information with 2020's numbers.

Kahley states that the Consolidated Plan includes the One Year Action Plan, which is from October 1, 2020 through September 30, 2021. The suggested budget is as broken down as follows: Admin (20%)-\$68,156 and includes Metro Fair Housing's allocation for Fair Housing Council of \$5,500; Public Services-\$51,117; Infrastructure Project (Kelley Creek)-\$212,500. Kahley mentions the vote for the Kelley Creek Infrastructure to be funded half in 2019 and 2020's program year was made last year. The Analysis of Impediments to Fair Housing Choice is required to be updated every five years as well and so we consulted with RKG and Associates to complete it. It was recommended to shift our focus to older neighborhoods and to remedy any slum and blighted areas before they become a real issue. RKG did not identify any highly blighted areas in the City, but they mentioned areas of concern that soon could become an issue. Kahley has talked with Elizabeth

June 25, 2020 CDBG Advisory Committee Meeting

Weitman, Community Development Director about a Rehab Program to address these concerns and the department had ran one in the past, but with Disaster Relief funds. The DR Rehab program was held back and not as successful as it could have been due to it being implemented so long after the disaster rebuilding began and the rehab program was restrictive because the work had to be done in the disaster area. Kahley mentions that the department receives regular calls asking for rehab services and assistance. Kahley states that it is a really big need in the community. Kahley mentions that we will focus on implementing this program once The Curve is farther along. Kahley would like the housing rehab program to be started next year.

Chairman Louie Williams asks if we know of communities close to us that have implemented a rehab service.

Kahley states that Oklahoma City runs a rehab program and we collaborated with them when we ran our Disaster Relief Rehab Program. Kahley states the work was split in half: Oklahoma City's rehab specialist wrote up the scope of work and our department completed the administrative side of the program. Kahley states that Elizabeth and she have brainstormed a couple of scenarios. Our department already has the Policy and Procedure built for the program and it can handle the administration work, but we just need to find one person who has the knowledge of writing up a scope of work and estimating the cost. We have thought about putting out an RFQ for the position and contract with someone by the hour or have our Compliance Specialist shadow Oklahoma City or Norman and get some kind of training to complete that work.

Chairman Louie Williams asks if this person needs any kind of special qualifications and would someone who does home inspections work for the position.

Kahley states they do not have to have any special qualifications, but yes, someone who does home inspections would work great. Kahley states an RFQ would help us explore what kind of qualifications would benefit the program. Kahley and Elizabeth have thought about possibly Stan Drake, if he still wants to work part-time and is not too busy with his other tasks, he may be interested in this position.

Sean Evans asks where the neighborhoods are located that RKG identified as potential slum and blight areas.

Kahley states the following areas: Lockhoma- North of 27th between shields and the interstate, Old Town-Northern half right off 12th street, Regency Park, and some of Southgate. Lockhoma is the main area though. In Lockhoma, there is a high concentration of Hispanics and had the area had the biggest low-income percentage. Therefore, that is where RKG suggested we focus our efforts on.

Sean Evans asks when someone calls in to the department and says they are curious if we have a rehab program and need services where do you send them and what are they asking for.

Kahley and Katlin answer that people have asked for assistance with windows that are leaking, roofs in bad shape, handicap ramps needed, and plumbing issues. Kahley states that since we do not currently have a rehab program we send them to Serve More and if that does not work out for some reason we send them to Rebuilding Together.

Sean Evans states that he would be interested in helping brainstorm what the rehab program will look like and what the next steps to address these concerns could be.

June 25, 2020 CDBG Advisory Committee Meeting

Kahley states that RKG also suggested that we collaborate with a non-profit like Habitat for Humanity to purchase some lots and build affordable housing so we will be looking into that as well.

Kahley gives the Committee an update on the COVID-19 funds and that we reached out to Metro Fair Housing because we thought that they have probably had a lot more calls concerning landlord tenant issues with evictions. Metro said that currently they have not received any calls, but do anticipate those calls to rise. Metro Fair Housing turned in a budget of \$22,000. This budget consists of eviction prevention by landlord and tenant mediation, counseling on rights and remedies, and mail outs to multi-family housing properties to inform residents of mediation resources. Kahley has requested a line item budget from them. Once they get us the line item budget, we have enough funds to fully fund them. Then we would have a little under \$1,300 for cushion if any of the services need more funding.

Chairman Louie Williams asks if anyone has any questions and entertains a motion.

Motion: Melissa Hunt makes a motion to accept the Five Year and One Year Plan. Janie Milum

seconds the motion. Roll is called.

CDBG Committee:

Ayes: Melissa Hunt Sean Evans Ralph Sherrard Janie Milum

Louie Williams

Nays: Abstained:

Absent: Mark Hamm Kelley Mattocks

Agenda Item No. 5: CITIZENS TO BE HEARD

There are not any residents present.

Agenda Item No. 6: MEMBERS TO BE HEARD

Chairman Louie Williams states there was an opportunity to take a tour of The Curve and he was very pleased with what he saw. The hard wall shelters will be a real bonus. Louie states the young woman who is taking care of the leasing process believes by the time they have the first building ready to go it will be leased out.

Sean Evans states that he had a chance to go to the ribbon cutting for the Moore Faith Based Clinic and they are very grateful for the COVID-19 funding allocation they received.

Janie Milum states that the COVID-19 funding for Aging Services has helped tremendously since Aging Services, in some cases, are serving meals seven days a week two times a day. Chairman Louie Williams says that facilitating that many meals in a week has many complications and they handle it very well. Janie states they have been doing drive-thru meals at the congregate sites.

Chairman Louie Williams states how appreciative he is to staff, all of the time that the committee members spend dedicated to this committee, and it is well worth it.

Agenda Item No. 7: ADJOURNMENT

June 25, 2020

CDBG Advisory Committee Meeting

CDBG Committee:
Ayes: Louie Williams Janie Milum Ralph Sherrard Sean Evans
Melissa Hunt
Nays:
Abstained:
Absent: Mark Hamm Kelley Mattocks

Motion: Janie Milum makes a motion to adjourn. Melissa Hunt seconds the motion. Roll is called.

RECORDED FROM NOTES & TRANSCRIBED BY _____Katlin Wallace, Administrative Assistant

June 25, 2020 CDBG Advisory Committee Meeting

L/MPWA/MRM/MEDA MEETING - MINUTES 2020

MINUTES OF THE REGULAR MEETING OF OF THE MOORE CITY COUNCIL THE MOORE PUBLIC WORKS AUTHORITY THE MOORE RISK MANAGEMENT BOARD AND THE MOORE ECONOMIC DEVELOPMENT AUTHORITY JULY 20, 2020 - 6:30 P.M.

The City Council of the City of Moore met in the City Council Chambers, 301 North Broadway, Moore, Oklahoma on July 20, 2020 at 6:30 p.m. with Mayor Glenn Lewis presiding.

> Adam Webb Councilman, Ward I

Danielle McKenzie Councilwoman, Ward I

Melissa Hunt Councilwoman, Ward II Mark Hamm

Jason Blair

Councilman, Ward II

Councilman, Ward III

Louie Williams Councilman, Ward III

PRESENT:

Blair, Hunt, Williams, Webb, Hamm, Lewis

ABSENT:

McKenzie

STAFF MEMBERS PRESENT: City Manager, Brooks Mitchell; Assistant City Manager, Jerry Ihler; City Attorney, Randy Brink; Assistant City Attorney, Brian Miller; City Clerk, Vanessa Kemp; Community Development Director, Elizabeth Weitman; Economic Development Director, Deidre Ebrey; Emergency Management Director, Gayland Kitch; Finance Director, Betty Koehn; Fire Chief, Greg Herbster; Human Resources Director, Christine Jolly; Manager of Information Technology, David Thompson; Parks and Recreation Director, Sue Wood; Police Chief Todd Gibson; Police Sergeant Becky Miller; Project-Grants Manager (Capital Planning & Resillency), Kahley Gilbert; Public Works Director, Richard Sandefur; and Veolia Water Project Manager, Robert Pistole.

Agenda Item Number 2 being:

CONSENT DOCKET:

- RECEIVE AND APPROVE THE MINUTES OF THE REGULAR CITY COUNCIL MEETING HELD JULY 6,
- APPROVE THE REAPPOINTMENT OF JANIE MILUM AND KELLEY MATTOCKS TO THE PARKS B) BOARD FOR THREE-YEAR TERMS EFFECTIVE JULY 2020 TO JUNE 2023.
- APPROVE A MEMORANDUM AGREEMENT FOR FY 2021 WITH THE OKLAHOMA WATER C) RESOURCES BOARD AND THE U.S. GEOLOGICAL SURVEY FOR STREAM GAUGING.
- D) ACCEPT A 5' TEMPORARY CONSTRUCTION EASEMENT FROM JAMES A, REYNOLDS LOCATED ON LOT 21, BLOCK 65, OF THE SOUTHGATE ADDITION, ALSO KNOWN AS 813 N. GALE.
- ACCEPT A 10' TEMPORARY CONSTRUCTION EASEMENT AND A 15' PERMANENT DRAINAGE E) EASEMENT FROM CAROLE ANN RAINS LOCATED ON LOT 15, BLOCK 66 OF THE SOUTHGATE ADDITION, ALSO KNOWN AS 905 N. GALE.

- F) ACCEPT A 10' TEMPORARY CONSTRUCTION EASEMENT AND A 19' PERMANENT UTILITY EASEMENT FROM LAVONNA SPEIGEL LOCATED ON LOT 5, BLOCK 66 OF THE SOUTHGATE ADDITION, ALSO KNOWN AS 1105 N. GALE.
- G) ACCEPT PUBLIC WATER, SEWER, PAVING AND DRAINAGE IMPROVEMENTS TO SERVE THE EDGEWATER ADDITION, SECTION 2, BEING SOUTH OF SE 19TH STREET AND WEST OF SUNNYLANE ROAD. APPLICATION BY R & R LAND DEVELOPMENT/ROCKY CLARK.
- APPROVE A JOB DESCRIPTION FOR THE POSITION OF PUBLIC AFFAIRS DIRECTOR AND APPROVE PLACEMENT IN PAY GRADE 123 OF THE CITY'S SALARY TABLE.
- APPROVE AND RATIFY CLAIMS AND EXPENDITURES FOR FY 2019-2020 IN THE AMOUNT OF \$2,006,894.98 AND APPROVE AND RATIFY CLAIMS AND EXPENDITURES FOR FY 2020-2021 IN THE AMOUNT OF \$8,514.85.

Councilman Blair moved to approve the consent docket in its entirety, second by Councilman Williams. Motion carried unanimously.

Ayes:

Blair, Hunt, Williams, Webb, Hamm, Lewis

Nays: N

None McKeezie

Absent: McKenzie

Agenda Item Number 3 being:

RECEIVE A PRESENTATION FROM GARVER ENGINEERING REGARDING THE EASTERN AVENUE STREET PROJECT.

Jerry Ihler, Assistant City Manager, stated that in 2018 the citizens approved a General Obligation Bond which included the Eastern Avenue street project. Mr. Ihler indicated that Ron Petrie, Senior Project Manager, and Brent Thomas, Landscape Architect, with Garver Engineering would give a virtual presentation regarding the project.

Mr. Petrie stated that the project would start on Eastern Avenue at NE $12^{\rm th}$ Street and would run approximately two miles south to SE $19^{\rm th}$ Street. He advised that the project objectives included:

- Paving and reconstruction of certain areas along the corridor.
- · Increased capacities within the intersections.
- Improved pedestrian infrastructure with implementation of a 10' multi-use trail and a 6' wide sidewalk.
- Provided drainage improvements where needed.
- Provided streetscaping and landscaping options.

Mr. Petrie advised that Garver prepared a preliminary engineering report that contained a Traffic Study with existing and future conditions, a Safety Analysis, Roadway Conditions Analysis, Drainage Analysis, Pedestrian Facilities Analysis, and Landscaping and Streetscaping options. He indicated that four years of crash data was looked at when performing a Safety Analysis. He indicated that there were zero fatalities along the corridor; however, six of the crashes involved pedestrians. The corridor appeared to be 45% above the Statewide Overall crash rate and 200% above the Statewide Injury rate. He stated that this information could be used to obtain state and federal funding for improvements. A Roadway Conditions Analysis indicated areas that required full reconstruction and areas that needed panel repair or were in fair to good shape. Mr. Petrie advised that they performed a Drainage Analysis to identify areas which required improvement. A Pedestrian Facilities Analysis was also performed that identified gaps in sidewalks and areas which required ADA improvements.

Mr. Petrie turned the meeting over to Brent Thomas, Landscape Architect, with Garver Engineering. Mr. Thomas provided some design concepts that could be used throughout the corridor to improve the visual appearance and promote Moore. Items included signage, specialized pavements at intersections, and trees where utilities would permit.

Mr. Petrie advised that Phase I construction recommendations would include the following items at an estimated total cost of \$3,908,000.

- · Pavement reconstruction and concrete panel replacements
- Continuous 10' side concrete trail and 5' sidewalk gaps
- Landscaping/hardscaping improvements
- Right-of-way acquisition

Funding recommendations for short-term improvements included in Phase I of the project would be to combine the north Eastern Avenue improvements between NE 12th and NE 9th Street, to the NE 12th Street project and apply for 2022 ACOG STBGOUZA funding at an estimated construction cost of \$1,176,000. Bond proceeds could be used to pay for the remainder of the improvements estimed to cost \$2,732,000. Jerry Ihler, Assistant City Manager, indicated that the City had submitted an application to ACOG for federal funding on both the NE 12th Street project and the Eastern Avenue project. Mr. Ihler advised that the City didn't score high enough on the Eastern Avenue project for Phase I. However, the NE 12th Street was rated as the top project for FFY 2022. He indicated that ACOG would allow projects to be revised and resubmitted. Staff decided to include the interesection of NE 12th and Eastern into the 12th Street project, and incorporate accident reports with injuries that occurred at the intersection, in an effort to increase the rating. If successful the City could receive 80% in federal funds for the project. Mr. Ihler added that submittals were due in September for FFY 2022 and 2023.

Mr. Petrie stated that Phase 2 construction recommendations would include the following items at an estimated total cost of \$2,183,000:

- Widening Main Street to SE 4th
- ADA improvements/pedestrian signals
- Continuous 10' concrete trail and 5' sidewalk gaps
- Landscaping/hardscaping improvements
- SE 19th intersection improvements

Mr. Thomas indicated that additional trees would be provided throughout the corridor where possible. Wayfinding signage would be added at the intersections. He stated that the area of Main and Eastern could include brick pavers, bollards, and a civic monument using Moore High School colors.

Mr. Petrie related that funding recommendations for Phase 2 included applying for 2023 ACOG STBG-UZA funding. He suggested adding the SE 4^{th} Street and Main Street intersection improvements to the application which would add an additional \$1 million to \$1.5 million to the project making the total project costs for Phase 2 to be between \$3.1 million to \$3.6 million.

Councilman Williams asked if Council would have an opportunity to review some drawings of the project. Mr. Ihler indicated that they would have renderings available once the design phase of the project had been reached.

Council thanked Mr. Petrie and Mr. Thomas for their presentation.

No action was taken on the item.

Agenda Item Number 4 being:

RECEIVE A PRESENTATION FROM THE PARKS AND RECREATION DEPARTMENT REGARDING PROPOSED COMPOSTING FACILITY.

Brooks Mitchell, City Manager, introduced Whitney Wathen, Parks and Community Center Coordinator, who would be giving a presentation regarding a proposed composting facility.

Mr. Wathen stated that he was working on a program to take citizens' yard waste and turn it into usable compost. He stated that compostable items would typically include food waste, yard trimmings such as grass, leaves, tree limbs, and most paper items. However, the City's Class 1 Composting Facility Permit would only allow for the collection of yard waste. Mr. Wathen explained that windrow composting was the most effective and efficient way to produce compost. Waste would be placed into long rows 4' tall, 10' wide and 40' long. Water would be added and the waste turned by machinery. The goal of the program would be to decrease the amount of yard waste taken to the landfill each year, to educate citizens on the importance of being ecofriendly, and to encourage recycling. Mr. Wathen advised that last year sanitation hauled approximately 376 bags of yard waste each day to the landfill. He stated that there were two possible locations for the composting facility. One was located in the northeast corner of Buck Thomas Park and the other was just south of the old Wastewater Treatment Plant. He noted that in order to fully utilize the second site some structures might need to be removed. Both sites would require a perimeter fence, the soil graded and covered with at least 8" of crush, and a 6" waterline installed. Mr. Wathen indicated that a permit through DEQ must be obtained. A requirement of the permit was the implementation of guidelines and procedures for operation of the facility. He advised that one supervisor and one employee would operate the facility and take the required readings and inspections which would be made available to the DEQ upon inspection.

Mr. Wathen ended his presentation by giving estimated startup costs for site preparation, salaries, equipment, fencing, and miscellaneous supplies. Cost savings in landfill fees and for mulch were factored in along some small revenue items for an estimated total cost of \$415,528. Mr. Wathen advised that funds for the project were not included in the budget.

Councilman Williams asked where the \$1,500 and the \$3,000 revenue items came from. Mr. Wathen indicated that residents who register for the program can receive free compost. There would be a fee for non-residents or residents who do not register for the program. He added that there would also be a small fee to load the compost. Councilman Webb asked if there was a potential to outgrow the site. Mr. Wathen stated that it was difficult to determine participation level at this point but he felt it was possible that they could outgrow the space. He stated that staff would recommend limiting the collection of material. Councilman Hamm asked if there was odor associated with the making of compost. Mr. Wathen advised that there would typically be an organic smell but most of the bad odors would come from food waste which the facility would not receive. Councilman Webb stated that lots of ditizens had expressed in interest in a composting facility and appreciated the presentation from Mr. Wathen. Councilman Williams asked about possible funding methods for the project. Mr. Mitchell suggested that the City wait a few months to determine future sales and use tax before revisiting the issue to determine a funding source or discuss inclusion in next year's budget.

No action was taken on the item.

Agenda Item Number 5 being:

DISCUSS A REQUIREMENT TO MAKE WEARING MASKS MANDATORY FOR RESTAURANT AND BAR EMPLOYEES.

Mayor Lewis advised that he had asked that the item be placed on the agenda for discussion. He indicated that a survey was taken with local restaurants and found that most businesses were already requiring their employees to wear masks; therefore, further discussion on the item was deemed unnecessary.

Agenda Item Number 6 being:

CONSIDER APPROVAL OF A REVOCABLE PERMIT AT 809 NE 21⁵⁷ STREET FOR AN ACCESSORY BUILDING LOCATED WITHIN A 30' UTILITY EASEMENT. APPLICATION BY STEVE CHANDLER.

Elizabeth Weitman, Community Development Director, stated that the applicant, Steve Chandler, was requesting approval of a Revocable Permit for the 8' encroachment of a small accessory building into a rear yard utility easement. Ms. Weitman advised that the easement was 30' wide and contained three utilities. She mentioned that it was unknown why the easement was so large and noted that if the application was forced to comply with such a large easement their yard would be severely reduced. Ms. Weitman advised that AT&T and OG&E notified the City that they were okay with the encroachment. She stated that there was a City sewer line in the easement; however, the encroachment would not impact the sewer line at all. Ms. Weitman stated that the Revocable Permit would be filled in Cleveland County and, should the City require access to the easement, the homeowner would be required to remove the structure at their expense.

Councilman Webb moved to approve a Revocable Permit at 809 NE 21st Street for an accessory building located within a 30' utility easement, second by Councilman Williams. Motion carried unanimously.

Ayes:

Blair, Hunt, Williams, Webb, Hamm, Lewis

Nays:

None McKanzia

Absent: McKenzie

Agenda Item Number 7 being:

CONSIDER AUTHORIZING THE BUDGETED PURCHASE OF FIVE (5) FORD POLICE INTERCEPTOR UTILITY VEHICLES FROM BOB MOORE FORD USING STATE CONTRACT NO. SW35 IN THE TOTAL AMOUNT OF \$187,880.

Police Chief Todd Gibson stated that the budgeted purchase of five police vehicles was part of routine fleet maintenance and would be used to replace vehicles 12 to 15 years old that have reached their service life.

Councilman Blair moved to authorize the budgeted purchase of five (5) Ford Police Interceptor utility vehicles from Bob Moore Ford using State Contract No. SW35 in the total amount of \$187,880, second by Councilman Williams. Motion carried unanimously.

Ayes:

Blair, Hunt, Williams, Webb, Hamm, Lewis

Nays:

None

McKenzie

Agenda Item Number 8 being:

CONSIDER AUTHORIZING THE BUDGETED PURCHASE OF ONE (1) FORD POLICE INTERCEPTOR UTILITY VEHICLE FROM BOB MOORE FORD USING STATE CONTRACT NO. SW35 IN THE AMOUNT OF \$37,756 (65% OF THE COST WILL BE REIMBURSED BY MOORE PUBLIC SCHOOLS).

Police Chief Todd Gibson indicated that the proposed purchase was also part of routine fleet maintenance; however, this vehicle would be used in the annual School Resource Officer Program. The contract with the Moore Public Schools states that they would reimburse the City for 65% of the cost of the vehicle. He stated that, because the item would be invoiced separately, it was placed on the agenda as a separate item.

Councilman Ham moved to authorize the budgeted purchase of one (1) Ford police interceptor utility vehicle from Bob Moore Ford using State Contract No. SW35 in the amount of \$37,756 (65% of the cost will be reimbursed by Moore Public Schools), second by Councilman Williams. Motion carried unanimously.

Ayes:

Blair, Hunt, Williams, Webb, Hamm, Lewis

Nays:

None McKenzie

Absent: McKenzi

Agenda Item Number 9 being:

CONSIDER RESOLUTION NO. 960(20) ADOPTING THE 2020-2024 FIVE-YEAR CONSOLIDATED PLAN, INCLUDING THE 2020-2021 PROGRAM YEAR ACTION PLAN FOR THE COMMUNITY DEVELOPMENT BLOCK GRANT PROGRAM, AND AUTHORIZING THE MAYOR TO SUBMIT THE PLAN TO THE U.S. DEPARTMENT OF HOUSING AND URBAN DEVELOPMENT.

Kahley Gilbert, Project-Grants Manager for Capital Planning & Resiliency, advised that the Consolidated Plan was updated every five years as a requirement for federal funding. Citizen input was gathered by online survey to gather comments regarding community needs, what residents would like to see, and what areas they would like focused on. Staff also contacted 36 public service agencies and received input back from 14 agencies. Ms. Gilbert indicated that priority areas were improving non-profit facilities and providing community services, and improving City facilities and providing public services. Ms. Gilbert indicated that another five year requirement was the completion of an Analysis of Impediments to Fair Housing. Ms. Gilbert indicated that RKG and Associates, who performed the last analysis, recommended shifting the focus to older neighborhoods to remedy blighted areas before major issues develop. Staff recommended the establishment of a Housing Rehabilitation Program during the next two to three years. Ms. Gilbert indicated that she typically received two to three calls per week from individuals requesting assistance with small rehabilitation projects. Those calls are currently referred to Serve Moore. She stated that the Plan also included the 2020-2021 Program Year Action Plan due to begin in October 2020, Ms. Gilbert advised that the total allocation amount of \$340,784 would be divided as follows:

FUNDING ALLOCATIONS	
Administration	\$62,656.80
Metro Fair Housing	5,500.00
Aging Services	15,000.00
Bethesda	10,117.00
Moore Youth and Family (First Time Offender Program)	8,000.00
Moore Youth and Family (School Based Program)	8,000.00
Mary Abbott Children's House	10,000.00
Kelley Creek Sewer Line (50% funded from 2019 funds)	221,510.20
TOTAL	\$340,784.00

> Councilman Williams moved to adopt Resolution No. 960(20) adopting the 2020-2024 Five-Year Consolidated Plan, including the 2020-2021 program year Action Plan for the Community Development Block Grant program, and authorizing the Mayor to submit the plan to the U.S. Department of Housing and Urban Development, second by Councilman Webb. Motion carried unanimously.

Ayes:

Blair, Hunt, Williams, Webb, Hamm, Lewis

Navs:

None

Absent:

McKenzie

Agenda Item Number 10 being:

CONSIDER APPROVAL OF A PROFESSIONAL SERVICES CONTRACT WITH DOTMAN GRAPHIC DESIGN, INC. FOR WEBSITE DEVELOPMENT AND MAINTENANCE, WAIVING COMPETITIVE BIDDING PURSUANT TO PART 7, CHAPTER 2, SECTION 7-205(7).

Deidre Ebrey, Economic Development Director, requested approval of a contract with Dotman Graphic Design for development, management, and hosting services for the City's webpage.

Councilman Williams asked who currently serviced the website. Ms. Ebrey indicated that the City contracted with Staplegun for this service since 2018.

Councilman Webb moved to approve a professional services contract with Dotman Graphic Design, Inc. for website development and maintenance, waiving competitive bidding pursuant to Part 7, Chapter 2, Section 7-205(7), second by Councilman Williams. Motion carried unanimously.

Ayes:

Blair, Hunt, Williams, Webb, Hamm, Lewis

Navs:

None

Absent: McKenzie

Agenda Item Number 11 being:

CONSIDER APPROVAL OF A PROFESSIONAL SERVICES CONTRACT WITH TRIFECTA COMMUNICATIONS FOR MONTHLY VIDEO PRODUCTION, WAIVING COMPETITIVE BIDDING PURSUANT TO PART 7, CHAPTER 2, SECTION 7-205(7).

Deidre Ebrey, Economic Development Director, stated that the City had worked with Trifecta Communications since approximately 2004 for monthly video production services. Ms. Ebrey advised that the terms of the contract would remain the same as the past two years.

Councilman Blair moved to approve a professional services contract with Trifecta Communications for monthly video production, waiving competitive bidding pursuant to Part 7, Chapter 2, Section 7-205(7), second by Councilman Hamm. Motion carried unanimously.

Ayes: Nays: Blair, Hunt, Williams, Webb, Hamm, Lewis

Absent:

None

McKenzie

Agenda Item Number 12 being:

CONSIDER RENEWAL OF AN AGREEMENT WITH SIGNAL SYSTEM MANAGEMENT, INC. IN THE AMOUNT OF \$17,520 TO MAINTAIN COMMUNICATIONS AND MONITOR TRAFFIC SIGNAL OPERATIONS AT VARIOUS INTERSECTIONS WITHIN THE CITY.

Richard Sandefur, Public Works Director, stated that Signal System Management, Inc. ("SSM") monitored the traffic signals along the 19th Street corridor from Broadway to Fritts Blvd. and made any necessary adjustments to the system on-line.

Councilman Blair moved to approve an agreement with Signal System Management, Inc. in the amount of \$17,520 to maintain communications and monitor traffic signal operations at various intersections within the City, second by Councilman Williams. Motion carried unanimously.

Ayes:

Blair, Hunt, Williams, Webb, Hamm, Lewis

Nays: Absent: None McKenzie

Agenda Item Number 13 being:

CONSIDER ACCEPTANCE OF A QUOTE FROM SUPERIOR FENCE IN THE AMOUNT OF \$36,640 FOR THE BUDGETED INSTALLATION OF GATES AND ORNAMENTAL FENCING AROUND THE PARKING LOT AT FIRE STATION NO. 2.

Fire Chief Greg Herbster requested acceptance of a quote from Superior Fence for the installation of gates and fencing to secure the backside of Fire Station No. 2. Chief Herbster stated that this was a budgeted item.

Councilwoman Hunt moved to accept a quote from Superior Fence in the amount of \$36,640 for the budgeted installation of gates and ornamental fencing around the parking lot at Fire Station No. 2, second by Councilman Williams. Motion carried unanimously.

Ayes:

Blair, Hunt, Williams, Webb, Hamm, Lewis

Nays: Absent: None McKenzie

Agenda Item Number 14 being:

CONSIDER, AND IF DEEMED APPROPRIATE, ACCEPT NOMINATIONS AND ELECT A VICE-MAYOR.

Councilman Blair moved to appoint Mark Hamm to serve as Vice-Mayor, second by Councilwoman Hunt. Motion carried unanimously.

Ayes:

Blair, Hunt, Williams, Webb, Hamm, Lewis

Nays: Absent: None McKenzie

THE CITY COUNCIL MEETING WAS RECESSED AND THE MOORE PUBLIC WORKS AUTHORITY MEETING WAS CONVENED AT APPROXIMATELY 7:19 P.M.

Agenda Item Number 15 being:

CONSENT DOCKET:

- RECEIVE AND APPROVE THE MINUTES OF THE REGULAR MOORE PUBLIC WORKS AUTHORITY MEETING HELD JULY 6, 2020.
- B) APPROVE AND RATIFY CLAIMS AND EXPENDITURES FOR FY 2019-2020 IN THE AMOUNT OF \$160,157.86 AND APPROVE AND RATIFY CLAIMS AND EXPENDITURES FOR FY 2020-2021 IN THE AMOUNT OF \$415,764.74.

Trustee Blair moved to approve the consent docket in its entirety, second by Trustee Williams. Motion carried unanimously.

Ayes:

Blair, Hunt, Williams, Webb, Hamm, Lewis

Nays: Absent:

None McKeen

Agenda Item Number 16 being:

Absent: McKenzie

CONSIDER AWARDING BID NO. 2000-02 "PURCHASE OF ONE HIGH COMPACTION 32 CUBIC YARD AUTOMATED SIDE LOADER PACKER BODY" TO BRIDGEPORT MANUFACTURING IN THE AMOUNT OF \$160,530 AS THE LOWEST AND BEST BIDDER; AND APPROVE CONTRACT FOR SAME.

Richard Sandefur, Public Works Director, advised that the proposed bid award to Bridgeport Manufacturing was for a packer body that would be installed on the chassis of a sanitation route truck that was approved in April 2020.

Trustee Blair moved to award Bid No. 2000-02 "Purchase of One High Compaction 32 Cubic Yard Automated Side Loader Packer Body" to Bridgeport Manufacturing in the amount of \$160,530 as the lowest and best bidder; and approve contract for same, second by Trustee Williams. Motion carried unanimously.

Ayes:

Blair, Hunt, Williams, Webb, Hamm, Lewis

Nays:

None

Absent: McKenzle

Agenda Item Number 17 being:

CONSIDER, AND IF DEEMED APPROPRIATE, ACCEPT NOMINATIONS AND ELECT A VICE-CHAIR OF THE TRUST.

Trustee Williams moved to appoint Adam Webb as Vice-Chair of the Trust, second by Trustee Blair. Motion carried unanimously.

Ayes:

Blair, Hunt, Williams, Webb, Hamm, Lewis

Nays: Absent: None McKenzie

Agenda Item Number 18 being:

CONSIDER, AND IF DEEMED APPROPRIATE, ACCEPT NOMINATIONS AND ELECT A SECRETARY OF THE TRUST.

> Trustee Blair moved to appoint Melissa Hunt as Secretary of the Trust, second by Trustee Webb. Motion carried unanimously.

Ayes:

Blair, Hunt, Williams, Webb, Hamm, Lewis

Nays:

None

Absent: McKenzie

THE MOORE PUBLIC WORKS AUTHORITY MEETING WAS RECESSED AND THE MOORE RISK MANAGEMENT MEETING WAS CONVENED AT APPROXIMATELY 7:22 P.M.

Agenda Item Number 19 being:

CONSENT DOCKET:

- RECEIVE AND APPROVE THE MINUTES OF THE REGULAR MOORE RISK MANAGEMENT MEETING HELD JULY 6, 2020.
- APPROVE AND RATIFY CLAIMS AND EXPENDITURES FOR FY 2019-2020 IN THE AMOUNT OF B) \$430,342.35.

Trustee Williams moved to approve the consent docket in its entirety, second by Trustee Blair. Motion carried unanimously.

Ayes:

Blair, Hunt, Williams, Webb, Hamm, Lewis

Nays:

None McKenzie

Absent:

Agenda Item Number 20 being:

CONSIDER APPROVAL OF A FY 19-20 BUDGET SUPPLEMENT TO BUDGET ADDITIONAL FUNDS AND RELATED EXPENSES FOR RISK MANAGEMENT.

Betty Koehn, Finance Director, advised that the proposed budget supplement would use additional revenues to fund health care expenses for the year.

Trustee Webb moved to approve a FY 19-20 budget supplement to budget additional funds and related expenses for Risk Management, second by Trustee Williams. Motion carried unanimously.

Ayes:

Blair, Hunt, Williams, Webb, Hamm, Lewis

Navs:

None

Absent:

McKenzie

Agenda Item Number 21 being:

CONSIDER, AND IF DEEMED APPROPRIATE, ACCEPT NOMINATIONS AND ELECT A VICE-CHAIR OF THE MOORE RISK MANAGEMENT BOARD.

Trustee Webb moved to appoint Melissa Hunt as Vice-Chair of the Moore Risk Management Board, second by Trustee Williams. Motion carried unanimously.

Ayes:

Blair, Hunt, Williams, Webb, Hamm, Lewis

Nays:

None

Absent:

McKenzie

Agenda Item Number 22 being:

CONSIDER, AND IF DEEMED APPROPRIATE, ACCEPT NOMINATIONS AND ELECT A SECRETARY OF THE MOORE RISK MANAGEMENT BOARD.

Trustee Webb moved to appoint Danielle McKenzie as Secretary of the Moore Risk Management Board, second by Trustee Blair. Motion carried unanimously.

Ayes:

Blair, Hunt, Williams, Webb, Hamm, Lewis

Nays:

None

McKenzie Absent:

THE MOORE RISK MANAGEMENT MEETING WAS RECESSED AND THE MOORE ECONOMIC DEVELOPMENT AUTHORITY MEETING WAS CONVENED WITH COUNCILMAN LOUIE WILLIAMS PRESIDING AT 7:26 P.M.

Agenda Item Number 23 being:

ROLL CALL

PRESENT:

Blair, Hunt, Lewis, Webb, Hamm, Williams

McKenzie ABSENT:

Agenda Item Number 24 being:

CONSENT DOCKET:

RECEIVE AND APPROVE THE MINUTES OF THE REGULAR MOORE ECONOMIC DEVELOPMENT AUTHORITY MEETING HELD JUNE 15, 2020.

Trustee Blair moved to approve the consent docket in its entirety, second by Trustee Hunt. Motion carried unanimously.

Ayes:

Blair, Hunt, Lewis, Webb, Hamm, Williams

Nays: Absent:

None McKenzie

Agenda Item Number 25 being:

CONSIDER, AND IF DEEMED APPROPRIATE, ACCEPT NOMINATIONS AND ELECT A CHAIR OF THE MOORE ECONOMIC DEVELOPMENT AUTHORITY.

Trustee Lewis moved to appoint Louie Williams as Chair of the Moore Economic Development Authority, second by Trustee Webb. Motion carried unanimously.

Ayes:

Blair, Hunt, Lewis, Webb, Hamm, Williams

Nays: Absent: None

McKenzie

Agenda Item Number 26 being:

CONSIDER, AND IF DEEMED APPROPRIATE, ACCEPT NOMINATIONS AND ELECT A VICE-CHAIR OF THE MOORE ECONOMIC DEVELOPMENT AUTHORITY.

Trustee Hunt moved to appoint Jason Blair as Vice-Chair of the Moore Economic Development Authority, second by Trustee Webb. Motion carried unanimously.

Ayes:

Blair, Hunt, Lewis, Webb, Hamm, Williams

Nays:

None

Absent:

McKenzie

Agenda Item Number 27 being:

CONSIDER AND IF DEEMED APPROPRIATE ACCEPT NOMINATIONS AND ELECT A SECRETARY OF THE AUTHORITY.

Trustee Hamm moved to appoint Adam Webb as Secretary of the Moore Economic Development Authority, second by Trustee Blair. Motion carried unanimously.

Ayes:

Blair, Hunt, Lewis, Webb, Hamm, Williams

Nays:

None

Absent: McKenzle

THE MOORE ECONOMIC DEVELOPMENT AUTHORITY MEETING WAS RECESSED AND THE CITY COUNCIL MEETING RECONVENED WITH MAYOR GLENN LEWIS PRESIDING.

Agenda Item Number 28 being:

NEW BUSINESS:

A) CITIZENS' FORUM FOR ITEMS NOT ON THE AGENDA.

Cody Clark, 2213 NE 15th, stated that he lived in the Lost Creek Addition and wished to address the City Council regarding a resident who appeared to be operating an automotive repair business out of his home. Mr. Clark expressed concern over the increased traffic, the delivery trucks, and speeding that occurred in the residential area. Mr. Clark indicated that several residents were in attendance at the meeting to comment on the problem. Councilwoman Hunt advised that she visited the area on three different occasions and at different times of the day and notice cars parked along the drive and that there were no sidewalks in the area. Mr. Clark expressed safety concerns for children in the neighborhood since the vehicles potentially blocked the view of children riding on their bicycles. He also stated that they were concerned with the stormwater run-off that goes into the creek which might contain oil. Mr. Clark Indicated that he had been working with Code Enforcement for the past two months and had not received assistance. Randy Brink, City Attorney, stated that he met with Mr. Clark who provided him with evidence that he felt would be adequate to file zoning violation charges on the resident. Mr. Brink advised that he was working on obtaining witness information and researching the subject further. He noted that because the trial docket was full for September it was possible the case would not be heard before October or November. Councilman Webb asked if the property owner had been contacted. Mr. Clark stated that he had contacted the property owner who gave him a business card. He stated that "at that point it is going to be way out of control." He "doesn't have a problem trying to collect all of this. I am a school teacher and a coach here for Moore. I have a job to do as well. So, \tilde{I} don't mind collecting all of this information,

but I will tell you the frustration level that is in the neighborhood will not wait until October." Councilwoman Hunt asked if Code Enforcement had investigated or cited the individual. Mr. Brink indicated that Code Enforcement must see the violation from a public area where they have the legal right to be. It would be an illegal search if they entered the private property without authorization. He indicated that photographs from the neighbors could be used as evidence since they are not under the same restrictions. Councilman Webb asked if City staff could contact the property owner and notify him the he was operating an illegal business and must shut it down before further action was taken. Brooks Mitchell, City Manager, stated that he had been made aware of the situation and had been working with Code Enforcement and the City Attorney regarding the issue; however, there was a legal process that must be followed.

Robert Pearson, 2201 NE 15th, stated that he was a mechanic and had projects that he worked on but he was not running a commercial business. He stated that no oil was being dispersed into the ground. Councilwoman Hunt asked if he received payment for the vehicles he was working on. Mr. Pearson stated that he did. Councilwoman Hunt commented that based on that fact he was operating a business in a residential area. Mayor Lewis felt Mr. Pearson should move the business out of the residential area or shut it down. Mr. Pearson stated that his neighbors should have approached him with their concerns. He felt that some of the traffic they mentioned was from family members since he had a large family. Councilman Webb thanked Mr. Pearson for appearing before the City Council.

Lisa Gomez, 2109 NE 15th, stated that her family moved into Lost Creek a few years ago. Mr. Gomez also expressed safety concerns for the children catching the bus, the increased traffic from deliveries, and noise complaints. Ms. Gomez advised that the property appraiser's website lists the address as an LLC which she felt confirmed that a business was being operated from Mr. Pearson's home.

Mr. Brink indicated that he was researching the issue and found three calls for service by the Police Department on noise complaints. The reports indicated that Mr. Pearson complied with the officer's requests. However, he was continuing to research the issue related to the zoning violation.

ITEMS FROM THE CITY COUNCIL/MPWA TRUSTEES.

Mayor Lewis stated that he received a question regarding the 4th Street underpass project. They were also asking about the funding for the project. Brooks Mitchell, City Manager, indicated a portion of the G.O. Bonds were issued to fund engineering fees; however the majority of the bonds have not been issued.

ITEMS FROM THE CITY/TRUST MANAGER.

Brooks Mitchell, City Manager, announced that the Aquatics Center at The Station at Central Park would reopen July 21, 2020.

Mayor Lewis asked the City Council about their availability to attend a Work Study Session to discuss the possibility of implementing mandatory masks in Moore. The Council opted to email the City Manager with possible dates and times for the meeting.

Agenda Item Number 29 being:

ADJOURNMENT

Councilman Hamm moved to adjourn the City Council meeting, second by Councilman Blair. Motion carried unanimously.

Ayes:

Blair, Hunt, Williams, Webb, Hamm, Lewis

Nays: Absent: None McKenzie

The City Council, Moore Public Works Authority, and the Moore Risk Management meetings were adjourned at 7:51 p.m.

TRANSCRIBED BY:

RHONDA BAXTER, Executive Assistant

FOR:

ADAM WEBB, MPWA/MEDA Secretary

day of

A . 2020

I. CITIZEN PARTICIPATION

Regulatory/Statutory Citations: 24 CFR 91.105.

Overview

The City encourages all citizens to participate in the development of the City's Consolidated Plan and action plans. The Citizen Participation Plan (CPP) also applies to any substantial amendments to the Consolidated Plan.

B. Goals

The goals for the City's CPP are as follows:

- Increase ongoing citizen participation, feedback, and involvement in activities of the Consolidated Plan, the action plan, substantial amendments, the use of CDBG-DR funds.
- Establish a Citizen Advisory Board (CAB) to assist in generating citizen participation, feedback, and involvement
- Actively seek involvement and engagement from the following, hereinafter referred to as Target Groups:
 - Extremely low, low and moderate-income people (LMI);
 - People living in areas where CDBG-DR funds are proposed to be used;
 - Residents of publicly assisted housing (PHA);
 - Low-income residents of target neighborhoods;
 - Minorities;
 - Non-English-speaking and limited English-speaking people;
 - People with disabilities;
 - People who are homeless; and
 - Agencies and organizations serving those listed above.
- Extend and strengthen partnerships among all levels of government and the private sector, including for-profit and nonprofit organizations.
- Implement qualitative and quantitative data collection methods to supplement existing information, provide ongoing planning data, and evaluate the impact of citizen engagement.

C. Policy: Public Hearings

The City will conduct at least two public hearings each program year to obtain citizens' views to respond to proposals and address any questions. The hearings will usually be conducted at Moore City Hall during a City Council meeting. The Council meeting is recessed, and the Public Hearing is convened

D. Policy: Consolidated Plan

The City will engage citizens during all phases of the five-year Consolidated Plan including:

- The Affirmative Fair Housing Assessment or Analysis to the Impediments of Fair Housing; and the Affirmative
- The development, implementation, review, and evaluation of the Consolidated Plan; and the annual action plan.
- While the CPP aims to ensure the participation of all residents, special assurances will be made to ensure the ongoing participation of the Target Groups.

E. Policy: Resource Allocation

Citizens will be encouraged to submit their views and proposals regarding the Consolidated Plan, the action plan, substantial amendments, the use of CDBG-DR funds.

Appropriate resources will be allocated to ensure the success of the CPP.

F. Policy: Accessibility

All public meetings will address the accessibility needs of all citizens by removing, to the extent possible, the physical, informational, social, and psychological barriers to participation.

To demonstrate a commitment to diversity and inclusion, City public meeting notices will specifically invite persons with physical, informational, social, and psychological barriers to participate and shall provide a contact and timeframe for obtaining assistance.

G. Policy: Diversity and Low-to-Moderate Income

Meetings will address the accessibility needs of very low, low, and moderate-income citizens, and people of color by removing, to the extent possible, the physical, informational, social, and psychological barriers to participation.

H. Policy: Homeless Persons

Meetings will address the accessibility needs of people who are homeless by removing, to the extent possible, the physical, informational, social, and psychological barriers to participation.

I. Policy: Cultural Appropriateness

Ongoing, regular, timely, adequate, and culturally and linguistically appropriate information will be provided to citizens in multiple formats, especially those in Target Groups.

Meeting notices and information will be published in a variety of formats (Spanish, large print, audio), venues (neighborhoods, organizations, places of worship, utility bills) and mainstream and targeted media (print, online, radio, television, community calendars, and social media—Facebook, Twitter, Snapchat) to reach the broadest audience. Examples: Black Chronicle; El Latino American; El Nacional de Oklahoma; Nuestra Comunidad; Oklahoma City Herald; Native American Times.)

J. Complaint Procedures

Written complaints from the public will receive a written reply within 15 working days. Comments and questions should be directed to: City of Moore

Attention: Project - Grants Manager

Capital Planning and Resiliency Department

301 N. Broadway Ave. Moore, OK 73160 Phone: 405-793-4571

Website location: https://www.cityofmoore.com/departments/grants-programs/complaints

NOTE: It is HUD's policy to encourage informal resolutions to matters and solicit voluntary compliance and corrective action. Noncompliance may result ultimately in the termination of or refusal to grant federal assistance.

K. Policy: CDBG-DR Substantial Amendment Regulatory/Statutory Citations:

- A substantial amendment to the action plan for CDBG-DR shall be defined as:
- Addition of a new activity or project not previously described in the Consolidated or Action Plan;
- Deletion of an activity or project previously described in its Consolidated or Action Plan;
- Change in the purpose, scope, location or beneficiaries of an activity or project previously described in its Consolidated or Action Plan;
- Change in the use of CDBG-DR funds from one eligible activity or project to another previously described in its Consolidated or Action Plan;
- Change in an activity or project (previously described in its Consolidated or Action Plan)
- Change in the total dollar amount allocated or budgeted by more than \$1 million.

L. Citizen Participation Procedures Regulatory/Statutory Citations: 24 CFR 507.441

1. General Procedures

Overview of Citizen Participation Procedures	
Responsible Party	Task
Project-Grants Manager (P-GM)	Allocates Resources; Maintains or caused to be maintained, all manuals, guides, and records
Administrative Assistant (CDBG-A)	Manages all aspects of public comment periods

Administrative Assistant (CDBG-A)	Posts all required documents to the Grants, Programs and Disaster Recovery page on the City's website
Project-Grants Manager (P-GM)	Provides, or causes to be provided, training and technical assistance to applicants

- The P-GM will take the following actions to allocate resources to the CPP:
 - Develop a budget;
 - Allocate personnel;
 - Allocate facilities and equipment;
 - Allocate funds for training and technical assistance for staff and community volunteers:
 - o Allocate access to networks, organizations, and leadership; and
 - Seek community support for needed resources;
- Allocated CP&R staff will complete the tasks assigned.
- The P-GM is responsible for maintaining policies and procedures, operating guides/manuals, standards, and records as required by HUD;
 - The P-GM may assign staff or consultants to complete specific activities related to the tasks;
- The CDBG-A is responsible for posting all HUD required documents and/or documentation on the City's website (Grants, Programs and Disaster Recovery) and on community bulletin boards
- The CDBG-A is responsible for maintaining a 30-day comment period for all affected CPP activities; including:
 - Logging comments when received;
 - Preparing comments for responses by the P-GM;
 - Posting comments and responses in accordance with HUD requirements;
- The P-GM is responsible for providing training and technical assistance on policies and procedures for City staff and elected officials, contractors, subcontractors, the Citizen Advisory Board, and other interested parties.
 - The P-GM may assign staff or consultants to complete specific activities related to these tasks;
- 2. Scheduling and Access to Public Hearings Procedure

Overview of Public Hearing Procedures	
Responsible Party	Task
Project Grants Manager (P-GM)	Schedules hearings; Outreach to targeted parties

Administrative Assistant	Notices; Responds to questions; Directs questions to appropriate staff; Responds to and arranges accommodation requests; maintains records
--------------------------	---

- The P-GM is responsible for the scheduling of public hearings;
- The P-GM is responsible for ensuring that public hearings are inclusive of target populations and meet the requirements of the City's Citizen Participation policies;
- At the direction of the P-GM, the CDBG-A prepares the public notice which contains:
 - The date, time and location of the public hearing;
 - The substance of the public hearing;
 - A statement that the location is accessible and that provision will be made for people with disabilities when requests are made at 48 hours prior to a hearing.
 - A statement that translators will be provided for people who do not speak English when requests are made at least 48 hours prior to a hearing.
 - Contact information for the City Clerk;
- The CDBG-A publishes the public notice at least 14 days in advance of the public hearing;
 - Publication includes at a minimum: a general circulation newspaper, the City's Grants, Programs and Disaster Recovery page on the City's website, and all Community Bulletin Boards.
- The City Clerk answers inquiries regarding disability requests or translator requests and makes arrangements as necessary;
- The CDBG-A directs questions regarding the public hearing to the appropriate City staff

3. Public Hearings Procedure

Overview: Public Hearings	
Responsible Party	Task
Project Grants Manager (P-GM)	Respond to Comments
CDBG Administrative Assistant (CDBG-A)	Manage Public Comments

- Public hearings will be conducted in the presence of City staff or in the presence of the Mayor and City Council.
- Each citizen choosing to speak will be allowed a minimum amount of time to make a verbal presentation.
- A record of public comments will be compiled or obtained by the CDBG-A, who will
 provide the records to the P-GM;
- The P-GM shall provide responses to public comments (if applicable) to the CDBG-A;
- The CDBG-A will assemble the public comments and responses and attach the comments and responses to the required document

4. Citizen Advisory Board Procedures

Overview: Citizen Advisory Board	
Responsible Party	Task
Project Grants Manager (P-GM)	Citizen Advisory Board
CDBG Administrative Assistant (CDBG-A)	Engagement activities and records

- The P-GM shall establish and maintain a diverse Citizen Advisory Board (CAB) composed of citizens and organizations representing the target groups;
- The CAB shall meet on a regular basis, to be determined by the P-GM;
- The P-GM will manage the CAB with the assistance of the CDBG-A;
- The CAB, P-GM and the CDBG-A will identify local and regional agencies and organizations and other stakeholders for outreach and dissemination;
- The CAB, P-GM and the CDBG-A will recruit community volunteers from target groups and service providers to disseminate messages;
- The CDBG-A will use a variety of ongoing engagement activities in addition to meetings (e.g., social media, online and print media, and public service announcements) to encourage participation;
- All citizen participation will be conducted openly and documented via agenda, attendance records, meeting minutes, and documentation of communication(s);
 - The CDBG-A will maintain agenda, attendance records, and records of activities.

5. Accessibility Procedures

5. Accessibility Procedures	
Overview: Accessi	bility Procedures
Responsible Party	Task
CDBG Administrative Assistant (CDBG-A)	All

- Individuals who require physical, informational, social, or psychological accommodations will be asked to contact the City Clerk 48 hours in advance of the event;
- The CDBG-A shall manage the accommodation as appropriate to the situation;
- Accessibility considerations will include, but are not limited to:
 - Convenient meeting locations, centrally located or near public transportation.
 - Convenient meeting dates and times (e.g., evenings, weekends).
 - Ramps, elevators, parking, wheelchair/walker/scooter access;
 - Aisles and seating that allow for wheelchairs and scooters;
 - Adequate lighting in entrances and meeting spaces;
 - Appropriate signage (e.g., temporary Braille or tactile signs);
 - Accessible restrooms;
 - Walking/toileting area for service animals;

- Emergency procedures for people with disabilities;
- Assistive listening devices and/or interpreters for the hearing impaired; and
- Materials in alternate formats;
- The CDBG-A will make materials available in advance of the meeting to allow persons
 with learning and other cognitive impairments, as well as interpreters and other support
 personnel, to familiarize themselves with the materials;
- The CDBG-A shall maintain a record of accommodations made.

6. Target Population Procedures

Overview of Target Population Procedures	
Responsible Party	Task
City Clerk	All

- To demonstrate a commitment to diversity and inclusion, meeting notices will invite citizens with very low and low income, and persons of color using preferred communication modalities (e.g. radio, posters, social media, and online and/or print media).
- Individuals who require physical, informational, social, or psychological accommodations will be asked to contact the in advance of the event;
- The City Clerk shall manage the accommodation as appropriate to the situation;
- Accessibility considerations will include, but are not limited to:
 - Translators for citizens with limited English proficiency.
 - Culturally and linguistically appropriate materials in alternate formats.
 - Appropriate signage (e.g., in Spanish).
 - Convenient meeting locations, centrally located or near public transportation.
 - Convenient meeting dates and times (e.g., evenings, weekends).
 - Working with community organizations to provide transportation when public transportation is not available.
 - Working with community stakeholders to host virtual meetings.
- The City Clerk shall maintain a record of accommodations made.

7. Homeless Persons Procedures

Overview of Homeless Persons Participation Procedures	
Responsible Party	Task
Administrative Assistant (CDBG-A)	All

 To demonstrate a commitment to diversity and inclusion, meeting notices will invite citizens who are homeless using preferred communication modalities (e.g., word of mouth, radio, posters, social media, online and/or print media).

- Activities will be coordinated with the Continuum of Care.
- Individuals who require physical, informational, social, or psychological accommodations will be asked to contact CP&R three (3) days in advance of the event;
- The CDBG-A shall manage the accommodation as appropriate to the situation;
- · Accessibility considerations will include, but are not limited to:
 - Translators for citizens with limited English proficiency;
 - Culturally and linguistically appropriate materials in alternate formats;
 - o Convenient meeting locations; and
 - O Working with community organizations to provide transportation when public transportation is not available.
- The CDBG-A shall maintain a record of accommodations made.
- 8. Cultural Appropriateness Procedures

Overview of Cultural Appropriateness Procedures	
Responsible Party	Task
Administrative Assistant (CDBG-A)	All

- The CDBG-A shall develop a dissemination schedule in consultation with Citizen Advisory Board;
- The CDBG-A shall develop key messages by:
 - Working with subject matter experts to target message content in plain, understandable language.
 - Working with cultural and linguistic subject matter experts to translate content into the appropriate format.
 - Tying messages to existing activities/events/celebrations. (For example, November is Native American Heritage Month)
 - Disseminating messages via organizations, media, and the Citizen Advisory Board.
- Post public meeting the CDBG-A will evaluate the reach and impact of messages;
- The CDBG-A shall maintain a record of efforts made.

Grantee SF-424's and Certification(s)

OMB Number: 4040-0004 Expiration Date: 12/31/2022 Application for Federal Assistance SF-424 * 1. Type of Submission: 2. Type of Application: " If Revision, select appropriate letter(s): Preapplication New | Application Continuation " Other (Specify): Changed/Corrected Application Revision * 3. Date Received: 4. Applicant Identifier. 5a. Federal Entity Identifier: 5b. Federal Award Identifier. 402046 020MC400010 State Use Only: 6. Date Received by State: 7. State Application Identifier: 8. APPLICANT INFORMATION: " a. Legal Name: City of Moore b. Employer/Taxpayer Identification Number (EIN/TIN): * c. Organizational DUNS: 73-6005334 0550991880000 d. Address: * Street1: 301 N. Broadway Street2: · City: County/Parish: * State: OK: Oklahoma Province USA: UNITED STATES * Zip / Postal Code: e. Organizational Unit: Department Name: Division Name: Capital Planning & Resiliency f. Name and contact information of person to be contacted on matters involving this application: Prefix: * First Name: Middle Name: * Last Name: Gilbert Suffix Title: Project-Grants Manager Organizational Affiliation: * Telephone Number: 405-793-4571 Fax Number: *Emai: kgilbert@cityofmoore.com

Consolidated Plan MOORE 203

Application for Federal Assistance SF-424
* 9. Type of Applicant 1: Select Applicant Type:
C: City or Township Government
Type of Applicant 2: Select Applicant Type:
Type of Applicant 3: Select Applicant Type:
* Other (specify):
* 10. Name of Federal Agency:
U.S. Department of Housing and Urban Development
11. Catalog of Federal Domestic Assistance Number:
14.218
CFDA Title:
Community Development Block Grant-Entitlement
12. Funding Opportunity Number:
* Title:
13. Competition Identification Number:
Title
14. Areas Affected by Project (Cities, Counties, States, etc.):
Add Attachment Delete Attachment View Attachment
15. Descriptive Title of Applicant's Project:
City of Moore, Oklahoma 2020-2021 CDBG Action FLan
Mark supporting documents as associated in annual tests will as
Add Attachments Delete Attachments View Attachments View Attachments Only
Add Attachments Delete Attachments View Attachments

Consolidated Plan MOORE 204

1

Application for Federal Assistance SF-424			
16. Congressional Districts Of:			
*a. Applicant OK-4 *b. Program/Project OK-4			
Attach an additional list of Program/Project Congressional Districts if needed.			
Add Attachment Delete Attachment View Attachment			
17. Proposed Project:			
*a. Start Date: 10/01/2020 *b. End Date: 09/30/2021			
18. Estimated Funding (\$):			
*a. Federal 340, 784.00			
*b. Applicant			
* c. State			
*d. Local			
*a. Other			
*f. Program Income			
*g. TOTAL 340, 784.00			
* 19. Is Application Subject to Review By State Under Executive Order 12372 Process?			
a. This application was made available to the State under the Executive Order 12372 Process for review on			
b. Program is subject to E.O. 12372 but has not been selected by the State for review.			
C. Program is not covered by E.O. 12372.			
* 20. Is the Applicant Delinquent On Any Federal Debt? (If "Yes," provide explanation in attachment.)			
Yes No			
If "Yes", provide explanation and attach			
Add Attachment Delete Attachment View Attachment			
21. "By signing this application, I certify (1) to the statements contained in the list of certifications" and (2) that the statements herein are true, complete and accurate to the best of my knowledge. I also provide the required assurances" and agree to comply with any resulting terms if I accept an award. I am aware that any false, fictitious, or fraudulent statements or claims may subject me to criminal, civil, or administrative penalties. (U.S. Code, Title 218, Section 1001) **I AGREE* "The list of certifications and assurances, or an internet site where you may obtain this list, is contained in the announcement or agency specific instructions.			
Authorized Representative:			
Prefix *First Name: Glenn			
Middle Name:			
* Last Name: Levis			
Suffix:			
*Title: Mayor			
* Telephone Number: 405-793-5200 Fax Number:	7		
*Email: bmitchell@cityofmcore.com			
* Signature of Authorized Representative: * Date Signed: 07/20/2020			

ASSURANCES - CONSTRUCTION PROGRAMS

OMB Number: 4040-0009 Expiration Date: 02/28/2022

Public reporting burden for this collection of information is estimated to average 15 minutes per response, including time for reviewing instructions, searching existing data sources, gathering and maintaining the data needed, and completing and reviewing the collection of information. Send comments regarding the burden estimate or any other aspect of this collection of information, including suggestions for reducing this burden, to the Office of Management and Budget, Paperwork Reduction Project (0348-0042), Washington, DC 20503.

PLEASE DO NOT RETURN YOUR COMPLETED FORM TO THE OFFICE OF MANAGEMENT AND BUDGET. SEND IT TO THE ADDRESS PROVIDED BY THE SPONSORING AGENCY.

NOTE: Certain of these assurances may not be applicable to your project or program. If you have questions, please contact the Awarding Agency. Further, certain Federal assistance awarding agencies may require applicants to certify to additional assurances. If such is the case, you will be notified.

As the duly authorized representative of the applicant, I certify that the applicant:

- Has the legal authority to apply for Federal assistance, and the institutional, managerial and financial capability (including funds sufficient to pay the non-Federal share of project costs) to ensure proper planning, management and completion of project described in this application.
- Will give the awarding agency, the Comptroller General
 of the United States and, if appropriate, the State,
 the right to examine all records, books, papers, or
 documents related to the assistance; and will establish
 a proper accounting system in accordance with
 generally accepted accounting standards or agency
 directives.
- 3. Will not dispose of, modify the use of, or change the terms of the real property title or other interest in the site and facilities without permission and instructions from the awarding agency. Will record the Federal awarding agency directives and will include a covenant in the title of real property acquired in whole or in part with Federal assistance funds to assure nondiscrimination during the useful life of the project.
- Will comply with the requirements of the assistance awarding agency with regard to the drafting, review and approval of construction plans and specifications.
- 5. Will provide and maintain competent and adequate engineering supervision at the construction site to ensure that the complete work conforms with the approved plans and specifications and will furnish progressive reports and such other information as may be required by the assistance awarding agency or State.
- Will initiate and complete the work within the applicable time frame after receipt of approval of the awarding agency.
- Will establish safeguards to prohibit employees from using their positions for a purpose that constitutes or presents the appearance of personal or organizational conflict of interest, or personal gain.

- Will comply with the Intergovernmental Personnel Act of 1970 (42 U.S.C. §§4728-4763) relating to prescribed standards of ment systems for programs funded under one of the 19 statutes or regulations specified in Appendix A of OPM's Standards for a Merit System of Personnel Administration (5 C.F.R. 900, Subpart F).
- Will comply with the Lead-Based Paint Poisoning Prevention Act (42 U.S.C. §§4801 et seq.) which prohibits the use of lead-based paint in construction or rehabilitation of residence structures.
- 10. Will comply with all Federal statutes relating to nondiscrimination. These include but are not limited to: (a) Title VI of the Civil Rights Act of 1964 (P.L. 88-352) which prohibits discrimination on the basis of race, color or national origin; (b) Title IX of the Education Amendments of 1972, as amended (20 U.S.C. §§1681 1683, and 1685-1686), which prohibits discrimination on the basis of sex; (c) Section 504 of the Rehabilitation Act of 1973, as amended (29) U.S.C. §794), which prohibits discrimination on the basis of handicaps; (d) the Age Discrimination Act of 1975, as amended (42 U.S.C. §§8101-6107), which prohibits discrimination on the basis of age; (e) the Drug Abuse Office and Treatment Act of 1972 (P.L. 92-255), as amended relating to nondiscrimination on the basis of drug abuse: (f) the Comprehensive Alcohol Abuse and Alcoholism Prevention, Treatment and Rehabilitation Act of 1970 (P.L. 91-616), as amended, relating to nondiscrimination on the basis of alcohol abuse or alcoholism; (g) §§523 and 527 of the Public Health Service Act of 1912 (42 U.S.C. §§290 dd-3 and 290 ee 3), as amended, relating to confidentiality of alcohol and drug abuse patient records; (h) Title VIII of the Civil Rights Act of 1968 (42 U.S.C. §§3601 et seq.), as amended, relating to nondiscrimination in the sale, rental or financing of housing; (i) any other nondiscrimination provisions in the specific statue(s) under which application for Federal assistance is being made; and (j) the requirements of any other nondiscrimination statue(s) which may apply to the application.

Previous Edition Usable

Authorized for Local Reproduction

Standard Form 424D (Rev. 7-97) Prescribed by OMB Circular A-102

- 11. Will comply, or has already complied, with the requirements of Titles II and III of the Uniform Relocation Assistance and Real Property Acquisition Policies Act of 1970 (P.L. 91-646) which provide for fair and equitable treatment of persons displaced or whose property is acquired as a result of Federal and federally-assisted programs. These requirements apply to all interests in real property acquired for project purposes regardless of Federal participation in purchases.
- Will comply with the provisions of the Hatch Act (5 U.S.C. §§1501-1508 and 7324-7328) which limit the political activities of employees whose principal employment activities are funded in whole or in part with Federal funds.
- Will comply, as applicable, with the provisions of the Davis-Bacon Act (40 U.S.C. §§276a to 276a-7), the Copeland Act (40 U.S.C. §276c and 18 U.S.C. §874), and the Contract Work Hours and Safety Standards Act (40 U.S.C. §§327-333) regarding labor standards for federally-assisted construction subagreements.
- 14. Will comply with flood insurance purchase requirements of Section 102(a) of the Flood Disaster Protection Act of 1973 (P.L. 93-234) which requires recipients in a special flood hazard area to participate in the program and to purchase flood insurance if the total cost of insurable construction and acquisition is \$10,000 or more.
- 15. Will comply with environmental standards which may be prescribed pursuant to the following: (a) institution of environmental quality control measures under the National Environmental Policy Act of 1959 (P.L. 91-190) and Executive Order (EO) 11514, (b) notification of violating facilities pursuant to EO 11738; (c) protection of wetlands pursuant to EO 11990; (d) evaluation of flood hazards in floodplains in accordance with EO 11988; (e) assurance of project consistency with the approved State management program developed under the Coastal Zone Management Act of 1972 (16 U.S.C. §§1451 et seq.); (f) conformity of

- Federal actions to State (Clean Air) implementation Plans under Section 176(c) of the Clean Air Act of 1955, as amended (42 U.S.C. §§7401 et seq.); (g) protection of underground sources of drinking water under the Safe Drinking Water Act of 1974, as amended (P.L. 93-523); and, (h) protection of endangered species under the Endangered Species Act of 1973, as amended (P.L. 93-205).
- Will comply with the Wild and Scenic Rivers Act of 1988 (18 U.S.C. §§1271 et seq.) related to protecting components or potential components of the national wild and scenic rivers system.
- Will assist the awarding agency in assuring compliance with Section 106 of the National Historic Preservation Act of 1966, as amended (16 U.S.C. §470), EO 11593 (identification and protection of historic properties), and the Archaeological and Historic Preservation Act of 1974 (16 U.S.C. §§469a-1 et seq).
- Will cause to be performed the required financial and compliance audits in accordance with the Single Audit Act Amendments of 1996 and OMB Circular No. A-133, "Audits of States, Local Governments, and Non-Profit Organizations."
- Will comply with all applicable requirements of all other Federal laws, executive orders, regulations, and policies governing this program.
- 20. Will comply with the requirements of Section 105(g) of the Trafficking Victims Protection Act (TVPA) of 2000, as amended (22 U.S.C. 7104) which prohibits grant award recipients or a sub-recipient from (1) Engaging in severe forms of trafficking in persons during the period of time that the award is in effect (2) Procuring a commercial sex act during the period of time that the award is in effect or (3) Using forced labor in the performance of the award or subawards under the award.

SIGNATURE OF AUTHORIZED CERTIFYING OFFICIAL	Mayor	
/		
Elen Mayer		
APPLICANT ORGANIZATION	DATE SUBMITTED	
City of Moore, Oklahoma	07/20/2020	

SF-424D (Rev. 7-97) Back

CERTIFICATIONS

In accordance with the applicable statutes and the regulations governing the consolidated plan regulations, the jurisdiction certifies that:

Affirmatively Further Fair Housing -- The jurisdiction will affirmatively further fair housing.

Uniform Relocation Act and Anti-displacement and Relocation Plan -- It will comply with the acquisition and relocation requirements of the Uniform Relocation Assistance and Real Property Acquisition Policies Act of 1970, as amended, (42 U.S.C. 4601-4655) and implementing regulations at 49 CFR Part 24. It has in effect and is following a residential anti-displacement and relocation assistance plan required under 24 CFR Part 42 in connection with any activity assisted with funding under the Community Development Block Grant or HOME programs.

Anti-Lobbying -- To the best of the jurisdiction's knowledge and belief:

- 1. No Federal appropriated funds have been paid or will be paid, by or on behalf of it, to any person for influencing or attempting to influence an officer or employee of any agency, a Member of Congress, an officer or employee of Congress, or an employee of a Member of Congress in connection with the awarding of any Federal contract, the making of any Federal grant, the making of any Federal loan, the entering into of any cooperative agreement, and the extension, continuation, renewal, amendment, or modification of any Federal contract, grant, loan, or cooperative agreement;
- 2. If any funds other than Federal appropriated funds have been paid or will be paid to any person for influencing or attempting to influence an officer or employee of any agency, a Member of Congress, an officer or employee of Congress, or an employee of a Member of Congress in connection with this Federal contract, grant, loan, or cooperative agreement, it will complete and submit Standard Form-LLL, "Disclosure Form to Report Lobbying," in accordance with its instructions; and
- 3. It will require that the language of paragraph 1 and 2 of this anti-lobbying certification be included in the award documents for all subawards at all tiers (including subcontracts, subgrants, and contracts under grants, loans, and cooperative agreements) and that all subrecipients shall certify and disclose accordingly.

Authority of Jurisdiction —The consolidated plan is authorized under State and local law (as applicable) and the jurisdiction possesses the legal authority to carry out the programs for which it is seeking funding, in accordance with applicable HUD regulations.

Consistency with plan --The housing activities to be undertaken with Community Development Block Grant, HOME, Emergency Solutions Grant, and Housing Opportunities for Persons With AIDS funds are consistent with the strategic plan in the jurisdiction's consolidated plan.

Section 3 -- It will comply with section 3 of the Housing and Urban Development Act of 1968 (12 U.S.C. 1701u) and implementing regulations at 24 CFR Part 135.

Signature of Authorized Official

Date

Title

Specific Community Development Block Grant Certifications

The Entitlement Community certifies that:

Citizen Participation -- It is in full compliance and following a detailed citizen participation plan that satisfies the requirements of 24 CFR 91.105.

Community Development Plan -- Its consolidated plan identifies community development and housing needs and specifies both short-term and long-term community development objectives that that have been developed in accordance with the primary objective of the CDBG program (i.e., the development of viable urban communities, by providing decent housing and expanding economic opportunities, primarily for persons of low and moderate income) and requirements of 24 CFR Parts 91 and 570.

Following a Plan -- It is following a current consolidated plan that has been approved by HUD.

Use of Funds -- It has complied with the following criteria:

- 1. Maximum Feasible Priority. With respect to activities expected to be assisted with CDBG funds, it has developed its Action Plan so as to give maximum feasible priority to activities which benefit low- and moderate-income families or aid in the prevention or elimination of slums or blight. The Action Plan may also include CDBG-assisted activities which the grantee certifies are designed to meet other community development needs having particular urgency because existing conditions pose a serious and immediate threat to the health or welfare of the community, and other financial resources are not available (see Optional CDBG Certification).
- 2. Overall Benefit. The aggregate use of CDBG funds, including Section 108 guaranteed loans, during program year(s) 2020 [a period specified by the grantee of one, two, or three specific consecutive program years], shall principally benefit persons of low and moderate income in a manner that ensures that at least 70 percent of the amount is expended for activities that benefit such persons during the designated period.
- 3. Special Assessments. It will not attempt to recover any capital costs of public improvements assisted with CDBG funds, including Section 108 loan guaranteed funds, by assessing any amount against properties owned and occupied by persons of low and moderate income, including any fee charged or assessment made as a condition of obtaining access to such public improvements.

However, if CDBG funds are used to pay the proportion of a fee or assessment that relates to the capital costs of public improvements (assisted in part with CDBG funds) financed from other revenue sources, an assessment or charge may be made against the property with respect to the public improvements financed by a source other than CDBG funds.

In addition, in the case of properties owned and occupied by moderate-income (not low-income) families, an assessment or charge may be made against the property for public improvements financed by a source other than CDBG funds if the jurisdiction certifies that it lacks CDBG funds to cover the assessment.

Excessive Force -- It has adopted and is enforcing:

- A policy prohibiting the use of excessive force by law enforcement agencies within its jurisdiction against any individuals engaged in non-violent civil rights demonstrations; and
- A policy of enforcing applicable State and local laws against physically barring entrance to or exit from a facility or location which is the subject of such non-violent civil rights demonstrations within its jurisdiction.

Compliance with Anti-discrimination laws -- The grant will be conducted and administered in conformity with title VI of the Civil Rights Act of 1964 (42 U.S.C. 2000d) and the Fair Housing Act (42 U.S.C. 3601-3619) and implementing regulations.

Lead-Based Paint -- Its activities concerning lead-based paint will comply with the requirements of 24 CFR Part 35, Subparts A, B, J, K and R.

Compliance with Laws -- It will comply with applicable laws.

Signature of Authorized Official Date

Mayor

OPTIONAL Community Development Block Grant Certification

Submit the following certification only when one or more of the activities in the action plan are designed to meet other community development needs having particular urgency as specified in 24 CFR 570.208(c):

The grantee hereby certifies that the Annual Plan includes one or more specifically identified CDBGassisted activities which are designed to meet other community development needs having particular urgency because existing conditions pose a serious and immediate threat to the health or welfare of the community and other financial resources are not available to meet such needs.

Signature of Authorized Official Date

APPENDIX TO CERTIFICATIONS

INSTRUCTIONS CONCERNING LOBBYING CERTIFICATION:

Lobbying Certification
This certification is a material representation of fact upon which reliance was placed when this transaction was made or entered into. Submission of this certification is a prerequisite for making or entering into this transaction imposed by section 1352, title 31, U.S. Code. Any person who fails to file the required certification shall be subject to a civil penalty of not less than \$10,000 and not more than \$100,000 for each such failure.

Consolidated Plan **MOORE** 212

RESOLUTION 960(20)

A RESOLUTION ADOPTING THE 2020-2024 FIVE YEAR CONSOLIDATED PLAN FOR COMMUNITY DEVELOPMENT PROGRAMS, INCLUSIVE OF COMMUNITY DEVELOPMENT BLOCK GRANT PROGRAM BUDGET FOR THE OCTOBER 2020 – SEPTEMBER 2021 PROGRAM YEAR, AND AUTHORIZING THE MAYOR TO SUBMIT THE PLAN TO THE DEPARTMENT OF HOUSING AND URBAN DEVELOPMENT.

WHEREAS, the Consolidated Plan meets all current planning and application requirements of the Community Planning and Development Programs funded by the U.S. Department of Housing and Urban Development; and

WHEREAS, the consolidated programs include Community Development Block Grant; Home Investment Partnership program, Emergency Shelter Grants and Housing Opportunities for Persons with AIDS; and

WHEREAS, the City of Moore has conducted public hearings and has received public input concerning the development of the Five Year Consolidated Plan and otherwise informed residents of the proposed plan of activities and budget levels included in the "Action Plan" for Federal Fiscal Year 2020; and

WHEREAS, the Five Year Consolidated Plan contains the HUD Form 424; a Housing Market Analysis; a Housing and Homeless Needs Assessment; a Non-Housing Community Needs Assessment; a Strategic Plan and an annual Action Plan for the current funding year and the required certifications of eligibility for federal assistance.

NOW, THEREFORE, BE IT RESOLVED by the Mayor and City Council of the City of Moore, Oklahoma, as follows:

The City Council has reviewed the 2020-2024 Five Year Consolidated Plan which includes the 2020 Action Plan for expenditure of Community Development Block Grant Program projected use of funds and activities scheduled for October 2020- September 2021 and find it to be consistent with the overall objectives of the Housing and Community Development Act and local neighborhood redevelopment strategies, and authorize the Mayor to submit the same.

ADOPTED this 20th day of July, 2020, at a regularly scheduled meeting of the governing body, incompliance with the Open Meeting Act, 25 O.S. SS 301-314 (2001).

Approved as a form and legality this 20th day of July, 2020.

RANDY BRINK, CITY ATTORNEY

Appendix - Alternate/Local Data Sources

Data Source Name

American Community Survey

List the name of the organization or individual who originated the data set.

United States Census

Provide a brief summary of the data set.

The following data sets were used:

- Social Characteristics: Education, Marital Status, Relationships, Fertility, Grandparents
- Economic Characteristics: Income, Employment, Occupation, Commuting to Work
- Housing Characteristics: Occupancy and Structure, Housing Value and Costs, Utilities
- Demographic Characteristics: Sex and Age, Hispanic Origin, Housing Units

What was the purpose for developing this data set?

This data was used to compare the CHAS data to the entire city as a whole.

Provide the year (and optionally month, or month and day) for when the data was collected.

2016

Briefly describe the methodology for the data collection.

The American Community Survey (ACS) is a national survey that uses continuous measurement methods. In this survey, a series of monthly samples produce annual estimates for the same small areas (census tracts and block groups) formerly surveyed via the decennial census long-form sample.

Describe the total population from which the sample was taken.

The total sample size for the state was 2,100.

Describe the demographics of the respondents or characteristics of the unit of measure, and the number of respondents or units surveyed.